APPLICATION OF ARTIFICIAL NEURAL NETWORK FOR THE STRUCTURAL INTEGRITY ASSESSMENT OF DENT IN PIPELINES

By

MICHAEL OLUWADAMILARE DUROWOJU

A thesis submitted for the degree of Doctor of Philosophy

School of Marine Science and Technology

NEWCASTLE UNIVERSITY



June, 2017

ABSTRACT

Dent in a pipelines have been of major concern to pipeline operators for years because its severity cannot be easily determined. For many years dent severity was based on dent depth alone. This has led to unnecessary repairs and removal from service incurring considerable loss in revenue. Studies by researchers have indicated that other factors like pipe geometry, pipe material, dent geometry and pressure cycling could influence the severity of the dent in terms of the fatigue life reduction.

Dent severity has been studied using dent depth based assessment, strain based assessment and fatigue assessment. The dent depth over the years has been the major determinant of dent severity. Recent studies have shown that the strain in the pipeline could be a better indicator of dent severity using the static approach. The most common fatigue approach is the stress life S-N approach. This involves extracting stress data either through experimental procedure or finite element analysis and using it with an appropriate S-N curve to determine the fatigue life

One of the major challenges faced in S-N fatigue approach today is determining the stress concentration factors (SCF) associated with the dents. These SCFs are used with an appropriate SN curve to calculate the fatigue life. This, over the years and currently is calculated empirically or using finite element (FE) analysis. The cost of running experimental program can be very expensive and numerical analysis can be time-consuming. It is not sustainable to keep using finite element analysis to calculate the SCF associated with every dent. An algorithm is needed to be able to predict strain and SCF without running an expensive experimental program or running an extensive finite element study

This Research presents an alternative and a sustainable method for calculating the SCF, the maximum strain and the rerounding depth in pipelines with dent. The method involves gathering a large database of SCFs, strains and rerounding depths through a finite element study on a parametric range of industry standard pipes. These parametric datasets focuses on the effects of pipe geometry, dent geometry, material properties and pressure range on the prediction of the strain and stresses which were not systematically considered by other researchers. These parametric datasets are then used to train an artificial neural network (ANN) that predicts the rerounding depth, maximum strain and the SCF. The ANN presents an accurate and sustainable alternative to the current method used for dent assessment. It's application would reduce the cost and time taken in assessing dent severity. The accuracy of the ANN is dependent on the amount of training data. In order to create the large database of results, a parametric design language (APDL) was created for easy creation and recreation of models. This parametric design language helped in the creation of 256 FE models which was sufficient enough to create the large database of SCF and other data needed to train the ANN

Two types of indenters (Dome and Bar) are used to simulate circumferentially and longitudinally aligned dents. Four different dent depths ranging from 2% d/D to 10% d/D are also simulated to investigate the effect of dent geometry. Four different pipe grades (X46, X65, X80, and X100) are analysed to investigate the effect of pipe materials. Similarly, eight pipes with a different diameter to thickness ratio (D/t) ranging from 18-96 are analysed to investigate the effect of pipe geometry. The pipe is pressured up to 50% and 72% SMYS to investigate the effect of pressure range.

The results from this study show that all the investigated parameters influence the results in various ways. Results show that longitudinally aligned dents have higher stress concentrations factors compared to circumferential dents of similar dent depth. Similarly, pipes with higher diameter to thickness ratios D/t have higher stress concentration factor compared to pipes with lower D/t. The FE result was validated with experimental and analytical results and a good correlation was seen with minimal percentage error. The FE results from the parametric study was fed into an ANN model to train the network. The network was trained with different numbers of the processing element and activation function to find the model with the best performance. The ANN prediction gave a good correlation with the FE results

Keywords:

Finite Element Analysis; Fatigue life; Stress Concentration Factor; Strain-based assessment; Spring back; Rerounding; Artificial neural network

ACKNOWLEDGEMENTS

I thank the Almighty God for the Grace and strength given to me in order to complete this research.

I am very grateful to my supervisor, Dr Yongchang Pu for his time, guidance and intellectual resource to making this research a success. I am also thankful to Dr Simon Benson and Dr Julia Race for their support and advice particularly on the published papers which is key to this research. My sincere gratitude goes to the entire staff of School of Marine science and technology for creating an enabling platform and environment to conducting this research. I also acknowledge the suggestions of my examiners, Prof Purnendu Das and Dr Nianzhong Chen which helped me to better highlight the contribution of this thesis.

I am eternally grateful to my parents Chief and Chief Mrs MAO Durowoju for their prayers, monetary and moral support in making this research a success. Without them, this dream would have been unachievable

I am very grateful to my wife and son Oluwakemi and Oluwadarasimi for their patience and understanding. I particular thank my wife for her moral support and fuelling my drive to achieving this goal

I am also thankful to my brothers Dr Olasunkanmi Durowoju and Dr Olatunde Durowoju who have set the pace and standard to follow. I am thankful for your monetary and moral support. You guys are my role models. I am also thankful to younger brother Oluwatobi Durowoju for his support and prayers. Many thanks to my sisters-in-law, Tosin, Pretti and Omolola, my nieces, Oyindamola, Zoe and Anika and my nephew Boluwatife. You guys rock! Many thanks to the entire Durowoju and Olaitan Family for their prayers

Lastly, I want to thank my friends and colleagues Deji, Ibezimakor, Wale, Charles, Seun, Dapo, Wunmi, Sammy, Toyosi, Lawunmi, Mary,Tunde and so on for your support and your kind words of encouragement

TABLE OF CONTENTS

ABSTRACT	i	
ACKNOWLEDGEMENTS	v	
TABLE OF CONTENTS	viii	
LIST OF FIGURES		
LIST OF EQUATIONS	xviii	
NOMENCLATURE	xxii	
CHAPTER 1	1	
INTRODUCTION	1	
1.1 General overview	1	
1.2 Statement of problem	2	
1.3 Aims and Objectives	3	
1.4 Organisation of the thesis	4	
CHAPTER 2	5	
LITERATURE REVIEW	5	
2.1 Introduction	5	
2.2 History of dent assessment	6	
2.2.1 History of plain dent assessment		6
2.2.2 History of the assessment of dents associated with mechanical of	damages	
2.3 Dent Research		1
2.3.1 Static dent research		9
2.3.2 Dent fatigue research	1	3
2.3.3 S-N Approach	1	4
2.3.4 Strain-life Approach	2	21
2.3.5 Fracture Mechanics Approach	2	<u>2</u> 4
2.3.6 Factors affecting fatigue life assessment of dents	2	25
2.3.7 Dent measurement	2	28
2.4 Finite element methodology	29	
2.4.1 Previous work done using finite element analysis		30
2.5 Artificial neural network	31	

2.5.1 Neural network architecture		33
2.5.2 Activation functions		34
CHAPTER 3	. 36	
ELASTIC SPRING BACK AND REROUNDING IN DENTED PIPELINE	. 36	
3.1 Introduction	. 36	
3.2 Spring back and rerounding mechanism	. 37	
3.3 Finite element model	. 37	
3.3.1 Geometry creation		38
3.3.2 Materials		40
3.3.3 Elements		43
3.3.4 Meshing		47
3.3.5 Boundary conditions		50
3.3.6 Contact pair creation		51
3.3.7 Loading		52
3.4 Spring back results	. 53	
3.4.1 Effect of pipe geometry on spring back		53
3.4.2 Effect of dent geometry on spring back		54
3.4.3 Effect of pipe grade on spring back		55
3.5 Result for rerounding	. 56	
3.5.1 Effect of pipe geometry on rerounding		57
3.5.2 Effect of dent geometry on rerounding		58
3.5.3 Effect of pipe material on rerounding		59
3.6 Comparison of experimental and finite element model	. 61	
3.6.1 Spring back validation		61
3.6.2 Rerounding validation		61
3.7 Summary of result and conclusion	. 62	
CHAPTER 4	. 64	
FATIGUE ANALYSIS OF PLAIN DENTS USING SN APPROACH	. 64	
4.1 Introduction	. 64	
4.2 Current procedure of SN approach	. 65	
4.3 Proposed fatigue analysis procedure	. 66	
4.4 Validation with experimental data	. 66	
4.5 Validation with analytical solution	. 69	

4.6 Finite element model71	
4.6.1 Loading	72
4.6.2 Variables considered	73
4.6.3 Parametric study	73
4.7 Results	
4.7.1 Stress locations	74
4.7.2 Effect of pipe geometry on SCF	76
4.7.3 Effect of pipe grade on SCF	79
4.7.4 Effect of dent geometry on SCF	79
4.7.5 Effect of mean internal pressure	80
4.8 Summary of results and conclusions82	
CHAPTER 5	
STRAIN-BASED ASSESSMENT OF PLAIN DENTS83	
5.1 Introduction83	
5.2 Current method for estimating strain in pipeline83	
5.3 Finite Element Model87	
5.3.1 Loading	87
5.3.2 Parametric study	87
5.4 Effect of important variables on strain88	
5.4.1 Effect of pipe geometry on strain	92
5.4.2 Effect of dent geometry on strain	94
5.4.3 Effect of pipe grades on strains	95
5.4.4 Comparison between ASME B31.8, Modified ASME [21] and FEA	١
predicted strain	96
5.5 Summary of results and conclusion100	
CHAPTER 6103	
ARTIFICIAL NEURAL NETWORK APPLICATION FOR PREDICTING	6
REROUNDING, SCF AND STRAIN IN DENTED PIPELINE	
6.1 Introduction103	
6.2 Constitutive ANN model for rerounding prediction106	
6.2.1 ANN Architecture for dome model	. 107
6.2.2 ANN Architecture for bar model	. 111
6.3 Comparison between Experimental, FEA and ANN result114	

6.4 Constitutive ANN model for SCF prediction	115	
6.4.1 ANN Architecture for dome model		.116
6.4.2 ANN Architecture for bar model		.118
6.5 Constitutive ANN model for Strain prediction	120	
6.5.1 ANN Architecture for dome model		.121
6.5.2 ANN Architecture for bar model		.124
6.6 Summary and conclusion	127	
CHAPTER 7	129	
PROPOSED PROCEDURE FOR DENT ASSESSMENT	129	
7.1 Proposed fatigue assessment procedure	131	
7.2 Proposed strain-based assessment procedure	133	
7.3 Summary and conclusion	134	
CHAPTER 8	135	
CONCLUSION AND RECOMMENDATION FOR FURTHER STUDIES	135	
8.1 Conclusion	135	
8.2 Limitations and recommendation for further studies	138	
REFERENCES	141	
APPENDICES	152	
Appendix A Spring Back Result	152	
Appendix B Rerounding Result	163	
Appendix C SCF Results	173	
Appendix D Strain Results	179	
Appendix E Ansys mechanical APDL log file	185	

LIST OF FIGURES

Figure 2-1 Dimensions of a dent [1]	. 10
Figure 2-2 Strain components in pipe wall[2]	. 12
Figure 2-3 EPRG method of predicting fatigue life [1]	. 17
Figure 2-4 Coffin mason strain-life curve [5]	. 22
Figure 2-5 Effect of mean stress on the strain life curve (Morrow's correction) [33]	. 23
Figure 2-6 Fatigue life of unrestrained and restrained dents[1]	. 26
Figure 3-1 Longitudinal (a) and circumferential (b) dent models	. 40
Figure 3-2 Stress-strain curve for X46	. 41
Figure 3-3 Stress-strain curve for X65	. 41
Figure 3-4 Stress-strain curve for X80	. 42
Figure 3-5 Stress-strain curve for X100	. 42
Figure 3-6 Homogeneous structural solid element[52]	. 44
Figure 3-7 Layered structural solid elements[52]	. 44
Figure 3-8 Conta174 element	. 45
Figure 3-9 Geometry of Targe170 element	. 46
Figure 3-10 Mesh models for Dome (a) and Bar (b) indenters	. 49
Figure 3-11 Model constraint	. 50
Figure 3-12 Symmetry boundary condition	. 51
Figure 3-13 Contact and target nodes	. 52
Figure 3-14 Contact pair	. 52
Figure 3-15 Denting process (a) and indenter removal (b)	. 53

Figure 3-16 effects of pipe geometry on spring back for a dome (a) and bar (b) X46 pipe grade
Figure 3-17 effects of dent geometry on spring back for an X100 pipe grade55
Figure 3-18 effect of pipe material on spring back for a 10% dome(a) and bar(b) X100 pipe grade
Figure 3-19 effect of pipe geometry on rerounding for a X46 dome (a) and bar(b) dent
Figure 3-20 effects of dent geometry on rerounding for an X46 pipe grade59
Figure 3-21 effects of pipe material on rerounding for a 10% dome (a) and bar (b) dent60
Figure 4-1 comparison of predicted and experimental fatigue lives[17,36]68
Figure 4-2 linear correlation between FE predicted results and analytical predicted results
Figure 4-3 Dome dent profile for an X46 pipe grade74
Figure 4-3 Dome dent profile for an X46 pipe grade74
Figure 4-3 Dome dent profile for an X46 pipe grade
Figure 4-3 Dome dent profile for an X46 pipe grade
Figure 4-3 Dome dent profile for an X46 pipe grade
Figure 4-3 Dome dent profile for an X46 pipe grade74Figure 4-4 Bar dent profile for an X46 pipe grade75Figure 4-5 maximum stress location for a dome dent75Figure 4-6 Maximum stress location for a bar dent76Figure 4-7 Effect of pipe geometry and pipe grade on SCF for a 2% dome (a,b) and bar (c,d) indenter models78
Figure 4-3 Dome dent profile for an X46 pipe grade
Figure 4-3 Dome dent profile for an X46 pipe grade.74Figure 4-4 Bar dent profile for an X46 pipe grade.75Figure 4-5 maximum stress location for a dome dent.75Figure 4-6 Maximum stress location for a bar dent.76Figure 4-7 Effect of pipe geometry and pipe grade on SCF for a 2% dome (a,b) and bar (c,d) indenter models.78Figure 4-8 Effect of dent geometry.80Figure 4-9 Effect of pressure range for a 2% d/D, X46 dome dent.81
Figure 4-3 Dome dent profile for an X46 pipe grade74Figure 4-4 Bar dent profile for an X46 pipe grade75Figure 4-5 maximum stress location for a dome dent.75Figure 4-6 Maximum stress location for a bar dent76Figure 4-7 Effect of pipe geometry and pipe grade on SCF for a 2% dome (a,b) and bar (c,d) indenter models78Figure 4-8 Effect of dent geometry80Figure 4-9 Effect of pressure range for a 2% d/D, X46 dome dent.81Figure 4-10 Effect of pressure range for a 2% d/D, X46 bar dent.81

Figure 5-4 Effect of pipe geometry on strain for a 5% dome dent for X46 pipe grade
Figure 5-5 Effect of pipe geometry on strain for a 5% bar dent for X46 pipe grade 93
Figure 5-6 Effect of dent geometry on strain for an 18.6 D/t for all dent depths and pipe grades
Figure 5-7 Effect of pipe grade on strain for a 10% dome dent
Figure 5-8 Effect of pipe grade on strain for a 10% bar dent
Figure 5-9 Comparison of FEA predicted strain, ASME predicted strain[19] and Noronha et al strain[21] for a 2%(a), 5%(b), 7%(c) and 10%(d) dent depth 100
Figure 6-1 Network architecture for a dome rerounding108
Figure 6-2 Graph of ANN predicted dome reround depth versus FEA predicted depth
Figure 6-3 Network architecture for a bar rerounding 111
Figure 6-4 Graph of ANN predicted bar reround depth versus FEA predicted depth
Figure 6-5 Graph of ANN predicted bar reround depth versus FEA predicted de 115
Figure 6-6 Network architecture for predicting SCF in a dome dent 116
Figure 6-7 Graph of ANN predicted SCF versus FEA predicted SCF for dome dent
Figure 6-8 linear regression graph for ANN predicted SCF versus FEA predicted SCF for bar dent
Figure 6-9 Network architecture for predicting strain in dome dent 121
Figure 6-10 linear regression graph for ANN predicted Strain versus FEA predicted Strain for dome dent
Figure 6-11 Network architecture for predicting strain in bar dent 124

Figure 6-12 linear regression graph for ANN predicted Strain versus FEA predicted
Strain for bar dent125
Figure 7-1 Flow chart for Dent assessment131

LIST OF TABLES

Table 2-1 table to help reader navigate through the thesis 5
Table 2-1 Table to help reader navigate through the thesis 5
Table 2-2 A static dent assessment for plain dents 11
Table 3-1 pipe models and dimensions 39
Table 3-2 mechanical properties of pipe models 43
Table 3-3 Meshing for dome models 48
Table 3-4 meshing for bar models 49
Table 3-5 comparison between experimental[17] and FEA results for spring back 61
Table 3-6 comparison between experimental[17] and FEA results for rerounding 62
Table 4-1 comparison of experimental and estimated fatigue lives for specimens [17,36]
Table 4-2 comparison of strain concentration factor 69
Table 4-3 comparison of FE and Analytical[11] results 70
Table 4-4 variables considered 73
Table 5-1 Total strain measured at spring back for dome indenter models
Table 5-2 Total strain measured at spring back for bar indenter models
Table 5-3 Comparison of FEA predicted strain, ASME predicted strain[19] andNoronha et al strain[21] for a dome model X65 pipe grade
Table 6-1 input variable ranges for ANN models 106
Table 6-2 Comparison of the performances for varying processing elements andactivation functions for a dome reround depth
Table 6-3 Comparison of the performances for varying processing elements and activation functions for a bar reround depth

Table 6-4 Comparison of the performances for varying processing elements and
activation functions for a dome SCF117
Table 6-5 Comparison of the performances for varying processing elements and
activation functions for a bar SCF119
Table 6-6 Comparison of the performances for varying processing elements and
activation functions for a dome dent122
Table 6-7 Comparison of the performances for varying processing elements and
activation functions for a bar dent12

LIST OF EQUATIONS

(2-1)
(2-2)
(2-3) 12
(2-4)
(2-5)
(2-6)
(2-7)
(2-8)
(2-9)
(2-10)
(2-11)
(2-12)
(2-13)
(2-14)
(2-15)
(2-16)
(2-17)
(2-18)
(2-19)
(2-20)
(2-21)
(2-22)

(2-23)	23
(2-24)	23
(2-25)	24
(2-26)	24
(2-27)	24
(2-28)	26
(4-1)	65
(4-2)	68
(4-3)	69
(5-1)	84
(5-2)	84
(5-3)	84
(5-4)	85
(5-5)	85
(5-6)	85
(5-7)	86
(5-8)	86
(5-9)	86
(5-10)	86
(6-1)	
(6-2)	104
(6-3)	
(6-4)	

(6-5)
(6-6)
(6-7) 105
(6-8)
(6-9)
(6-10)
(6-11) 107
(6-12)
(6-13)
(6-14)
(6-15)
(6-16)
(6-17) 113
(6-18)
(6-19)
(6-20)
(6-21)
(6-22)
(6-23)
(6-24)
(6-25)
(6-26)
(6-27)

(6-34)	
(6-35)	

NOMENCLATURE

E 1	Bending strain in circumferential direction		
E 2	Bending strain in longitudinal direction		
E 3	Membrane strain in longitudinal direction		
εί	Total combined strain inside pipe surface		
E max	Overall strain		
εο	Total combined strain outside pipe surface		
σ _f	Fatigue strength coefficient		
σΑ	Equivalent nominal fatigue stress amplitude		
σ_y	Yield strength		
Δε	Strain range		
$\Delta \sigma$	Stress range		
$\Delta \mathbf{k}$	Strength intensity factor		
ΔP	Pressure range		
а	Crack length		
API	American petroleum institute		
ANN	Artificial neural network		
ASME	American society of mechanical engineers		
bp	Bias		
CVN	Charpy V notch		
d	Dent Depth		
da	Increase in crack length		
di	Initial dent depth after spring back		
df	Final dent depth after pressurization		
dN	Applied load cycle		
d/w	Depth to width ratio		
D	External diameter		
DOE	Department of energy		

D/t	Diameter to thickness ratio		
E	Young's modulus		
EPRG	European Pipeline Research Group		
f()	Activation function		
FEA	Finite element analysis		
Ho	Dent depth at zero pressure also known as spring back depth		
Hr	Reround dent depth		
ILI	In-line inspection		
Ks	Stress concentration factor		
Kd	Stress enhancement factor of the dent		
l/w	Length width ratio		
L	Length of dent		
L/D	Length to diameter ratio		
MAOP	Maximum allowable operating pressure		
Nh	Number of processing elements in hidden layer		
Ni	Number of inputs		
no	Number of outputs		
Ν	Number of cycles to failure		
NPS	Nominal pipe size		
OD	Outer diameter		
Р	Pressure		
PDAM	Pipeline defect assessment manual		
PE	Processing elements		
Ro	Radius of curvature of deformed pipe surface		
R ₁	Radius of curvature measured in transverse direction		
R ₂	Radius of curvature in longitudinal direction		
SCF	Stress concentration factor		
SL	Desired factor of safety on fatigue life		

SMYS	Specified minimum yield stress
t	Pipe thickness
UTS	Ultimate tensile stress
W	Width of dent
Wnj	weights
Xy	inputs of a single processing element
Ур	output of a single processing element

CHAPTER 1 INTRODUCTION

1.1 General overview

For over 50 years, considerable amount of research has been carried out to determine the severity of dents and mechanical damages to the integrity of pipelines. Most of the mechanical damage cannot be avoided as they occur through regular day to day activities like excavation and dropped objects. Some of this mechanical damages include dents, gouges, corrosion, girth welds and so on.

A dent in a pipeline by definition is a permanent plastic deformation of circular cross section of the pipe[1]. A plain dent, however, is the damage which causes a smooth change in the curvature of pipe without a reduction in pipe wall thickness. A dent can either be a constrained dent or an unconstrained dent. A constrained dent is one which is not able to re-round due to some constraint stopping it from regaining its original position while unconstrained dent is one which is able to re-round during changes in pressure[1].

For many years, pipeline operators have been faced with the question of whether or not to repair a pipeline with dents or remove from service because the severity of the dent could not be easily determined. Till date, there is no uniformly acceptable method for assessing dents in the pipeline[2]. Different codes and organisations have a different method for assessing dents in the pipeline. For example ASME B31.8 allows up to 6%OD dent depth for constrained and unconstrained[3] depth while PDAM allows up to 10%OD dent depth for constrained and up to 7%OD for the unconstrained dent. This has led to unnecessary maintenance that might lead to high-cost pigging operations, excavation or repairs.

There has been no significant report of failure from plain dent in the past. In the USA, the department of transports website reports failures in liquid and natural gas transmission pipeline. A recent statistic indicates that less than 0.2% of failure incidents on the liquid pipeline are related to dents and less than 0.1% of failure incidents on the gas pipeline are dent related[2,58,69,71,77,80]. Liquid pipeline operators are

considerably more fatigue concerned than the gas pipeline operators. Studies show that while a gas pipeline experience 60 cycles per year with a pressure differential of 200psi, a liquid pipeline can experience up to 1800 times at same pressure differential. Conclusion from that study indicates that failures from dents do not form a significant portion of the total number of failure incidents.

From previous research, it is seen that plain dent does not affect the burst strength of pipelines; however, it can reduce the fatigue life of the pipeline under cyclic pressure loading. Dents generally increase stress in pipeline thereby increasing the pipeline's susceptibility to fatigue damage caused by cyclic pressure loading. Many of the transmission pipelines are old and fatigue failure at dents are now being reported. These reports have raised technical concerns with regulators as regards the current approach and methodology for assessing dents.

1.2 Statement of problem

Dents are the most common defects in pipeline which can affect the structural integrity of pipelines. Over the years, dent depth alone has been used to measure the severity of dents. Recent studies have shown that dent depth is not enough to measure the severity of the dents[5]. New studies suggest that the strain in the pipe could be a better measurement of the severity. When pipes are pressure cycled, they are subjected to fatigue. The most common method for measuring fatigue is the S-N method. This involves measuring the stress concentration in the dent and using it with a published SN curve to calculate the fatigue life. This stress concentration factor can either be measured experimentally or using finite element analysis. Experiments can be very expensive and finite element study can be time-consuming so there is a need to develop an appropriate method for calculating the stress concentration factor (SCF) and strain without running expensive experimental program or an extensive finite element study. Studies have shown that some basic parameters influence the stress concentration and strain in the dent. These parameters include dent geometry, pipe geometry, pipe material and pressure cycling. This study uses finite element analysis to analyse a practical range of pipelines with different dent scenarios. It studies the effects of the parameters that was not systematically considered by other researchers on the SCF and strain. The dataset generated from the finite element study is used as training data for an artificial neural network (ANN) in order to create an ANN-based formula to predict the SCF and maximum strain. The ANN uses these parameters as input variables to predict the SCF and strain. The predicted SCF can then be used with an appropriate SN curve to determine the fatigue life. Strains will be used in strain-based assessment.

The accuracy of the ANN based formula is greatly dependent on the accuracy of the FE models and the range of training data. It is essential to have an accurate FE analysis by making sure each step of the modelling process is done correctly. A larger range of FE dataset is essential in determining the accuracy of the ANN model. In order to achieve this, a parametric study involving a wider range of industry pipes, grades and dent sizes is needed. This involves creating many FE models which can be time-consuming.

1.3 Aims and Objectives

The main aim of this research is to develop an efficient procedure to predict fatigue life of plain dent of pipelines. The objectives of this research include the following:

- Creating a parametric design language that will help in the easy creation of FE models.
- Improving the understanding of the spring-back and re-rounding phenomenon and also improving the understanding of stress distribution and strain in pipelines with dent
- 3. Identifying the most important parameters, which influences spring-back, rerounding, SCF and strain in pipelines with dent
- 4. Creating database for the application of ANN-based formulae for the prediction of the rerounding depth, SCF and the maximum strain in pipeline dents
- 5. Providing guidance on how to apply the additional knowledge
- Applying the ANN-based formulae for predicting rerounding depth, SCF and strain using the database generated in the above steps. The identified important parameters will be used as input parameters
- Providing guidance on how to apply the ANN-based formula for the prediction of reround depth, SCF and maximum strain.

1.4 Organisation of the thesis

These thesis is organised into eight chapters. The first chapter is the introduction which gives a general overview and objectives of the research. Chapter 2 is the literature review which discusses past literature and the current methods available for determining dent severity. It also discusses the various dent research and methods for calculating dent fatigue. Included also in the literature are the current dent management strategy. The theory of artificial neural network (ANN) is also discussed in chapter 2. Chapter 3 studies the general behaviour of a dent when and when not subjected to internal pressure. The spring back and rerounding behaviour is studied in this chapter. Chapter 4 studies the effects of parameters like dent geometry, pipe geometry, pipe material and pressure variation on the stress concentration in dents. It also studies the location and magnitude of the stresses when subjected to different loading conditions. An algorithm for calculating fatigue is also discussed in this chapter. Chapter 5 studies the strains in the dent. It studies the effects of the above parameters on the strain distribution in the pipeline. Chapter 6 uses an artificial neural network to train the dataset obtained the various analysis to predict the rerounding. SCF and strain in the pipe. Chapter 7 discusses the proposed methods for assessing dent severity and gives guidance on how to apply the ANN-based formula. The last chapter is the summary, conclusion, and recommendation for further studies.

CHAPTER 2

LITERATURE REVIEW

2.1 Introduction

This chapter presents a comprehensive review of the past and current practices for assessing dent in pipelines. It gives a brief history of dent assessment and the various research approaches employed in assessing dent severity. This chapter gives an insight of what to expect in the main chapters. Table 2-1 below shows each sections of the literature review and the chapter it relates to. It helps the reader navigate through and understand the thesis

Section	Subsection	Chapter(s)
2.2	2.2.1	1
	2.2.2	1
2.3	2.3.1	3,5
	2.3.2	4
	2.3.3	4
	2.3.4	4
	2.3.5	4
	2.3.6	3,4,5,7
	2.3.7	3,4,5,7
2.4	2.4.1	3,4,5,7
2.5	2.5.1	6,7
	2.5.2	6,7

Table 2-1 Table to help reader navigate through the thesis

2.2 History of dent assessment

The study of dent have been ongoing for many years. Dents are generally classified as a plain dent or dent with associated mechanical damages. This damages include gouges, girth welds and any damage that causes reduction in the pipe's thickness. The history of dent research has been based on these two categories of dents

2.2.1 History of plain dent assessment

Belonos and Ryan[4] were one of the first people in the 1950's to report studies on plain dents. Their test considered the effect of internal pressure, residual stress and static internal pressure at failure on dented pipelines. The residual stresses were obtained by strain gauging the dented pipe and recording the strain changes as the pipe was cut shorter.

Two pipes, NPS26, X52 and NPS20, X42 were used. The NPS 26 pipe has an outer dimeter of 660mm with a 3% oval dent and a length to width ratio (I/w) of 0.7. The NPS 20, X42 pipe has an outer diameter of 508mm with 2% continuous dents . The NPS 26, X52 pipe showed that the external residual stresses were -45300 psi transverse and -20700 psi longitudinal. The NPS 20, X42 pipe showed transverse residual stress in various portions of the dents as approximately 24,694psi and -23,938psi and maximum longitudinal stress of 23,053psi were noted at the centre of the dent. The stresses reported at a pressure of 1000psi and 1200psi and 5 test results showed that the pipe burst away from the dents at pressures between 1580 and 1725psi . They concluded that even though dents have high residual stresses, they do not significantly affect the service performance of a pipe unless there is a notch or scratch within the dents.

CANMET also in 1980s[5] did a series of test to study the behaviour of dents under typical pipeline loading conditions. The study was conducted in two parts. The first study included 8 tests where 4 different round indenters were used to hydraulically form plain dents to a depth of 6% of the pipe outer diameter. The dents either simulated construction damage or in-service damage(i.e. formed after the hydrotest and the then fatigue tested up to 12,000 cycles at a pressure corresponding to hoop stresses as

high as 80% SMYS. The diameters and wall thickness of the pipes ranged from 8 to 20 in and 5.59 to 9.65 mm respectively. The result from the first study provided information on the strains on the inside and outside surface of the pipe wall in the dented region during pressurisation and fatigue testing. An equation was also developed relating the hoop strain in the dent depth at 110% of yield(i.e. during the initial pressure test). The final part of the study involved pressurizing the pipe to 110%SMYS. In the process, cracks were observed in only one specimen near the end of the long dents where re-rounding was restricted.

2.2.2 History of the assessment of dents associated with mechanical damages

Tyson and Wang[7] summarised the work done by CANMET by considering dents, gouges, and gouges in dents. The indenting process was done using 4 types of indenters and was done on 4 different pipe specimens. They came up with a formula to calculate failure pressure of various forms of damage comparing them to experimental results. The results of this test indicate that there was no reduction in failure pressure for plain dents, however, there was one recorded failure due to fatigue when the pipe was cycled to 3000 at the curved end of a long dent. Results from this experiment also confirm that the failure pressure of gouges in the dent is reduced compared to failure pressure dents and gouges alone.

Ong et al[8] also studied the effect of a dent on pressurised pipeline considering the effect on a plain dent and plain dent with a reduction in wall thickness. Results from burst test showed that pipe failure was insensitive to the existence of a local dent; however pipe failure was found to be due to loss of thickness defect.

Bjourney et al[9] also did 5 full-scale plain dent tests on an X52 pipe and 99 full-scale gouge test on an X65 pipe with various repairs made to the gouges. The parameters investigated include the dent depth, load used to produce dent including spring-back and depth of grinding repairs. The result of this test also confirms that the burst pressure is lower for a dent –gouge combination. It was also shown that the full load carrying capacity of a pipe can be achieved by grinding below the depth of any crack.

Maxey[10] summarised the work done by British gas and Battelle. British gas tested rings cut from damaged pipe both before and after pressurisation. The parameters investigated include gouge depth, dent depth, pipe size, pipe toughness, failure pressure and pipe yield strength. Battelle[11] did a full-scale burst test of pipes that was damaged before and after pressurisation. The parameters investigated are same as that of British gas. It also investigated the effect of gouge length which was not investigated by British gas. He further expanded on the work by considering the effect of temperature on the failure characteristics of pipes with dents and gouges as well as the crack growth that occur with different hold pressure. He further described a method to determine the significance of dents/gouge combination by calculating the expected failure pressure using a parameter Q given as

$$Q = \frac{CVN}{\left(\frac{D}{2R}\right)\left(\frac{d}{t}\right)(2c)}$$
(2-1)

Where CVN is the Charpy V-Notch pipe toughness, D/2R is dent depth /pipe diameter ratio, d/t is the gouge depth/pipe thickness ratio and 2c is the gouge length.

Lancaster and Palmer[12] also did an experiment modelling steel pipes using the aluminium pipe. They created short smooth dents to a nominal depth of 13% in an unpressurised pipe. The dents were strain gauged and pressurised to as high as 110% SMYS. The maximum strain was observed to occur along the pipe axis at the ends of the dents at intermediate pressure p/py of 0.35, where p is the internal pressure in the pipe and py is calculated pressure to cause yielding of an undamaged pipe. They compared the result of the experiment to a full-scale test performed by CANMET, Battelle and British gas. The result of the experiment showed that dent depth had little or no influence on the burst pressure of pipes and the burst pressure was mainly influenced by the gouge depth. However, the gouge depth had no influence on the rerounding behaviour. It was also noted that the failure pressure were approximately 50% of the pressures calculated by the Battelle model when the gouge intersected the regions of high strain.

Battelle memorial institute studied the failure of defects in line pipe steel through theoretical work and full-scale testing. These researchers noted that line pipe tends to fail in a ductile manner. It has two basic distinctions which include toughness dependent failures and flow stress dependent failures[13]. This work by Battelle led to the popularly known through-wall and part-wall NG-18 equation[14].

2.3 Dent Research

Dent research has been going on for years. For many years, dent assessment was based on the dent depth only. However, recent studies indicate that the burst strength and fatigue life of dents are affected not only by dent depth but also by other parameters like pipe geometry, material properties, restraint conditions and pressure cycling range [17,18]. Plain dents generally are not of major concern under static loading as confirmed by various experiments, however, it can be of major concern when cyclic pressure loading is applied. This has led to the classification of dent research as static and fatigue research.

2.3.1 Static dent research

Early research recognises that dent depth was one of the important variables of interest. It was the major criteria for assessing the severity of dents. It has been suggested that strain in dents can also be an indicator of dent severity. Dents created initially changes as a function of applied pressure. Codified acceptability limits for plain dents have been empirically derived on the basis of dent depth from full-scale test result since there is no analytical method available for calculating failure pressure.

2.3.1.1 Dent depth based research

B31.8 [19] described dent depth as the gap between the lowest point of the dent and the prolongation of the original contour of the pipe in any direction. Ovality of dents makes it difficult in measuring dent depth. Figure 2-1 illustrate the dent depth as a percentage of the original nominal diameter of the pipe

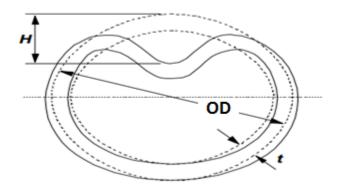


Figure 2-1 Dimensions of a dent [1]

The depth at which a dent is acceptable varies from researcher to researcher. ASME 31.8 [19] allows a dent depth of up to 6% OD for constrained and unconstrained plain dent. PDAM, however, allows up to 10%OD for constrained dents and 7%OD for unconstrained dents. Below is a table showing the depth acceptance criteria of various research organisations

	Plain Dents		
	Constrained	Unconstrained	
ASME 31.8	Up to 6%OD or strain level up to 6%		
ASME 31.4	Up to 6% OD in pipe diameters > *NPS 4		
	Up to 6mm in pipe diameters < *NPS 4		
API 1156	Up to 6%OD, >2% OD requires a fatigue assessment		
EPRG	≤ 7%OD at hoop stress of 72% SMYS		
PDAM	Up to 10% OD	Up to 7%OD	
Z662	Up to 6mm for ≤ 101.6mm OD <6%OD for > 101.6mm		

*NPS mean nominal pipe size which is an indication of the pipe diameter in inches.

Table 2-2 A static dent assessment for plain dents

2.3.1.2 Spring back and rerounding

Pipeline materials usually exhibit elastic-plastic behaviour. Unconstrained dents tend to spring back slightly once the indenter is removed because a part of the deformation is the elastic deformation. Further application of internal pressure tends to reduce the dent depth. This phenomenon is known as re-rounding. The re-rounding phenomenon is dependent on the pipe properties and the magnitude of the applied pressure [11]. In trying to determine dent acceptance criteria, many full-scale test dents are introduced at zero pressure which is a typical real life scenario for construction dents. But in practice, dents could be introduced during operation when pipelines are under internal pressure. In such cases, the effect of spring back and rerounding have to be considered in determining the dent acceptance criteria. In practice, this is achieved by the use of a spring back correction factor. A spring back correction factor is used to show the relationship between dent depth at 0 pressure and dent depth at rerounding. Various researchers have published a spring back correction factor. Most of these factors were empirically derived and many do not take into account the factors affecting the rerounding process like dents shape, pipe thickness and internal pressure. Cosham and Hopkins[1] reviewed the various spring back correction factors in the pipeline defect assessment manual and recommended the revised EPRG correction factor given as

$$H_o = 1.43 H_r$$
 (2-2)

Where H_0 is the dent depth at zero pressure and H_r is the rerounded dent depth. They pointed out that one of the limitations of this factor is that it does not include the influence of internal pressure. In order to further understand the factor, Gaz de France [20] revisited the correction factor by employing finite element analysis and further test study and they came up with the following factor

$$H_{o} = \pi \cdot H_{r} \left[\frac{1}{\pi - 2. \propto \arctan\left(\frac{L}{H_{r}}\right) \cdot \arctan\left(0.1\frac{D}{t}\frac{P}{\sigma_{Y}}\right)} \right]$$
(2-3)

Where α is the correction factor. This equation addresses the effect of dent shape and internal pressure at the point of denting.

2.3.1.3 Strain-based assessment

In the past, dent assessment was done using dent depth assessment. Recently, it is discovered that dent depth alone is not enough in assessing the severity of dents. More recently ASME B31.8 [19] gives an alternative to the dent depth approach by introducing the strain-based criteria. It states that plain dents and dents on ductile welds of any depth are acceptable provided the strain level associated with it does not exceed 6% for plain dents and 4% for dents on ductile welds. Strain in a dent can be estimated using data from ILI tools or from direct measurement of deformation contour [21]. Strain act on both the longitudinal and circumferential axis of a pipe and each axis further have two types of strain acting namely the bending and membrane strain as seen in figure 2-2.

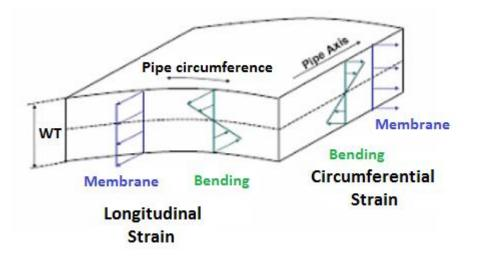


Figure 2-2 Strain components in pipe wall[2]

According to the ASME B31.8 document, the maximum strain in the dent is estimated by first evaluating each strain component separately then assuming each component occur coincidentally at the dent apex, the components are accordingly combined to give the total strain. As seen in figure 2-2, the membrane strain is constant throughout the pipe wall but the circumferential strain varies through the pipe wall about the neutral axis. The value of the radius of curvature in the longitudinal and circumferential planes is essential in the use of the ASME equations. They are calculated from dent geometry data. However, the ASME code [19] does not give guidance on how to calculate the radius of curvature. There are several mathematical methods available for calculating the radius of curvature. Noronha et al [22] used a B-spline method to calculate the radius of curvature. Rosenfeld et al [11] also used high-resolution calliper tool data to derive the local cold strain associated with indentation. Dawson et al [23] derived the radius of curvature in two stages. The first stage involved fitting a series of polynomial equations around the dent profile and the second stage involves calculating the radius of curvature from the equation throughout the dent profile. The radius of curvature by this method is given by

$$R = \frac{1}{k} = \frac{\left(1 + \left(\frac{dy}{dx}\right)^{2}\right)^{\frac{3}{2}}}{\frac{d^{2}y}{dx^{2}}}$$
(2-4)

Once strains are calculated, they can be compared to an allowable strain limit. ASME B31.8 recommends an allowable strain in plain dent at 6%. This value was chosen as it is lying between 3% strain limit for field bends and 12% material strain level at which likelihood of cracks and deformation is set to appear [23]

2.3.2 Dent fatigue research

both experimental and numerical studies have demonstrated that plain dent does not significantly affect the burst strength of pipelines; however, the fatigue life of the pipeline is reduced [1]. This is so because when pipes are dented, there is an increase in the stress and strain around the dented area due to incremental rounding and rerounding under cyclic pressure loading. During this process, crack initiates, propagates and eventually fail due to fatigue. Hence the effect of fatigue cannot be overlooked in pipeline integrity assessment. There are three basic methods of assessing fatigue life in pipeline:

- Empirical or semi-empirical method using SN curve and
- Strain-life (e-N) method
- Fracture mechanics method

2.3.3 S-N Approach

This method is the most common method and it has been used by various researchers [17,25,26,27,29,30,31,32] to calculate the fatigue life. Several empirical and semiempirical models have been developed to estimate the fatigue life of dented pipelines. some of which are developed for plain dent and some for plain dents associated with mechanical damage. The methodology involves using published fatigue S-N curves from an appropriate design code and accounting for stress concentration in the dents by the use of stress concentration factors (SCF) [1, 23]. The impact of a plain dent on fatigue life is related to two factors one of which is the dent geometry in terms of shape and depth and the other being the range of applied pressure. Dents that are deeper and possess greater levels of local curvature tend to have reduced fatigue life as compared to dents with shallow and relatively smooth contours. In the same manner, fatigue life of plain dents is reduced to a greater degree when increased pressure differentials are assumed [24]. Research efforts conducted by EPRG and PRCI also indicate that if the fatigue life of plain dent is in the order of 10⁵ cycles, the presence of a mechanical damage like gouge reduces the value to be of order 10³. Some of these approaches are further explained below. The general equation relating the applied stress range and the fatigue is given in equation 2-5

$$NS^m = K$$
 (2-5)

where N is the fatigue life, S is the applied stress range, m is the slope and K is a constant depending on the joint. This equation is the base equation upon which every other fatigue life equation is derived

2.3.3.1 Cyclic pressure fatigue life of pipelines with plain dents, dent with gouges and dents with welds. J.R Fowler, et al [25]

This document combines experimental and numerical projects in determining the fatigue life of dented pipelines subjected to cyclic internal pressure. This fatigue assessment approach is S-N based and uses either the API RP2A curve 'X' or the DOE curve B. efforts were initially focused on unrestrained plain dents but was subsequently expanded to include a study on dents with gouges and welds. The SCFs are presented in the form of tables as a function of d/D (dent depth over outer diameter), D/t, mean internal pressure and pipe grade. The NPS12 pipe specimen was mostly utilised for the experimental program ranging from 18 to 64 in D/t. However, an NPS24 specimen was also used with a D/t of 94.1. The experimental program involved indenting the specimen with a long bar and flat plate indenters where numerous dents with different depths were formed in each experimental specimen. The numerical part of this project employed the use of finite element analysis to further investigate the stress level of the specimens and predict the fatigue life of the specimen. A 3D elastic and 2D elastic-plastic analysis was carried out. The 3D elastic analysis was performed using the indented shape as the starting point of the analysis (i.e. ignoring the stress state at the end of the indentation process) where the internal pressure was cycled. The 2D elastic-plastic analysis, however, was used to accurately estimate the $(\Delta\sigma/\Delta P)$ transfer functions in the dents vicinity and to give a better understanding of the rerounding behaviour of the dents.

The 2D analysis utilised a 3D shell element and elastic-plastic material properties with an isotropic hardening. The analysis resulted in a set transfer functions which were used in the fatigue life assessment.

From the comparison of the experimental and predicted result, it is revealed that the API 'X' curve is extremely conservative and the DOE curve is less conservative

2.3.3.2 The EPRG model

The EPRG model is based on S-N curves for longitudinal submerged arc welded pipe published in DIN2413 [26]. The S-N curves given by the DIN codes are dependent on the mean stress and ultimate tensile strength. The stress concentration factor (SCF)

used in this method was empirically derived and is a function of the dent depth and pipe geometry. The equation proposed by EPRG based on the DIN curves is given as

$$Nc = \exp \{4.292[\ln(UTS - 50) - \ln(2\sigma A \times Ks) + \ln 100\}$$
(2-6)

Where Nc = predicted number of cycles to failure

UTS = ultimate tensile strength in N/mm²

 $2\sigma_A$ = equivalent cyclic stress at R = 0

R = minimum stress/maximum stress on fatigue cycle

 K_s = stress concentration factor given as 2.871 \sqrt{Kd} , where

$$Kd = Ho \frac{t}{D}$$
 (2-7)

t = pipe wall thickness

 H_0 = dent depth measured at zero pressure

It should be noted that the dent depth used in this model is depth at zero pressure and dent depth measured at pressure should be corrected for spring back. The recommended spring back correction factor, in this case, is $H_0 = 1.43H_r$. Experience from industry shows that the EPRG model is overly conservative in estimating fatigue life of dents and predicts fatigue life much lower than the service life of the dent[23]. Figure 2-3 depicts the EPRG method for predicting fatigue life.

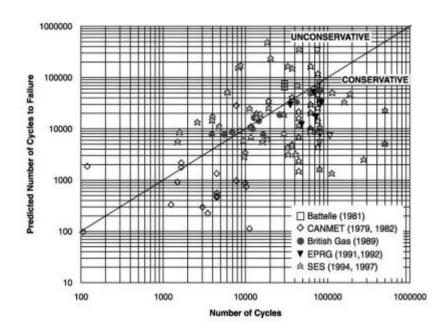


Figure 2-3 EPRG method of predicting fatigue life [1]

2.3.3.3 EPRG method for assessing the tolerance and resistance of pipelines to external damage part 1 and 2, R.J. Bood, et al [27]

This is another semi-empirical stress life S-N based approach developed by EPRG applicable to smooth dents, sharp dents and dent/gouge combinations in the pipe body only. It was developed from the DIN2413 part 1 S-N curve where the dent is assumed to be unrestrained. Here, the fatigue life is calculated with the following equation

$$N = \frac{5622}{S_L} \left(\frac{UTS}{2\sigma_A K_d K_g} \right)^{5.26}$$
(2-8)

Where N = predicted number of cycles to failure

- S_L = desired factor of safety on fatigue life
- UTS = ultimate tensile strength of the pipeline material in N/mm²
- σ_A = equivalent nominal fatigue stress amplitude
- K_d = stress enhancement factor of the dent
- K_g = stress enhancement factor of the gouge

$$\sigma_A = \frac{\sigma_a}{1 - \left(\frac{\sigma_{max} - \sigma_a}{UTS}\right)^2}$$
(2-9)

$$K_d = 1 + C_{s,p} \sqrt{\frac{H_o^{1.5}t}{D}}$$
(2-10)

Where H_0 = dent depth measured after damage at zero internal pressure (mm) = 1.43H

H = measured dent depth at pressure

 $C_p = 2$ for smooth dents with radius > 5t

 $C_s = 1$ for sharp dents with radius < 5t

$$K_g = 1 + 9\frac{d}{t}$$
 (2-11)

Where d is the gouge depth

2.3.3.4 PRCI- Cyclic pressure fatigue life of plain dents

This is another stress life S-N based method intended for use with offshore pipelines but has found its way to onshore pipelines. It makes use of the DOE-B S-N curve[28] which has been shown to give better correlation to experimental data than curve X in API-RP2A[29]. The fatigue life calculation is done using equation (2-12)

$$N_c = 4.424 \times 10^{23} (SCF.\Delta p)^{-4}$$
 (2-12)

Where N_c is the predicted number of cycles to failure, SCF is the stress concentration factor which is derived from finite element modelling for a discrete combination of mean pressure, material strength, D/t ratio and d/D ratio. In order to use this model, the SCF is read from tables and then applied in equation (2-12)

2.3.3.5 Effect of smooth and rock dents on liquid petroleum pipeline (API 1156), C.R. Alexander, J.F. Kiefner [17]

This is a stress-life (S-N) based fatigue life methodology. This was developed based on the results of a 3D elastic-plastic finite element analysis combined with the ASME BPVC Div 2 fatigue life curve intended for constrained or unconstrained dents from the dent depth and pressure level. The FEA made use of elastic plastic shell elements with an isotropic hardening model to develop the $\Delta\sigma/\Delta p$ for various dents configuration. The fatigue life is estimated by equation (2-13).

$$N = exp\left[43.944 - 2.9711ln\left(\frac{1}{2}SCF.\Delta p\right)\right]$$
 (2-13)

Where N = predicted fatigue in number of cycles

$$\Delta \sigma$$
 = stress range = SCF x Δp

SCF = stress concentration factor from tables based on indenter shape, D/t, d/D and mean pressure

The stress concentration factor SCF were developed using finite element analysis for a range of pipe diameters, dent depth, dent shapes, constraint and pressure cycling conditions. The application of this method to two experimental specimens from the same project indicated that it overly predicted the fatigue life for one specimen and under predicted it for the other[17].

2.3.3.6 Development of a model for fatigue rating for shallow unrestrained dents, M.J Rosenfeld [30]

This project was primarily designed to investigate the re-rounding behaviour of an unconstrained dent in the pipeline. In the course of the project, an equation was developed to estimate the fatigue life of the dent. This is an S-N based approach that utilised fatigue life curve from ASME B31 code for pressure piping[30]. The fatigue life equation is given by

$$N = \left(\frac{6S_{CF}}{\Delta\sigma}\right)^5$$
 (2-14)

where

 $\Delta \sigma$ = stress range

 S_{CF} = the cyclic flow strength of the material = 0.5(0.667S_Y + S_U)

 S_{Y} = yield strength

 S_{U} = tensile strength

From the equation above the cyclic stress range is derived from the following equation developed to estimates stress range at the peak of the dent

$$\Delta \sigma = \left(\frac{\Delta p_a D}{2t}\right) \left(2 + \frac{6(\Delta d^+ + \Delta d^-)}{t}\right)$$
(2-15)

where Δp_a = applied cyclic pressure range

D = outer diameter

t = wall thickness

 Δd^+ = outward dent displacement

 Δd^{-} = inward dent displacement

2.3.3.7 PRCI- Model for fatigue shallow unrestrained dents

This project was aimed at enabling pipeline operators to assess the severity of dents on the basis of their fatigue life in service. It is a stress life S-N approach that estimates the bending stresses in the dent and analyses how they change with variation in pressure in order to be able to calculate the fatigue life. This procedure was simplified into a set of design curves that can be used to give a basic fatigue rating based on the pipe and dent geometry, material properties and the frequency of full operating pressure cycles. The fatigue life is determined from the modified ASME B31 code for pressure piping. The cyclic flow stress σ_{CF} replaces the yield stress in the equation as given by the equation

$$\sigma_{CF} = \frac{1}{2} \left(\frac{2}{3} \sigma_Y + \sigma_U \right)$$
(2-16)

However, one of the disadvantages of this approach is that the design curves are only published for discrete values of the pipe and dent geometry and requires interpolation of the curves for intermediate values. Another disadvantage is that the curves are based on initial dent geometries[31].

2.3.3.8 Guidelines for the assessment of dents on welds, M.J Rosenfeld [32]

This stress-life S-N based fatigue life model was designed to estimate the fatigue life of unrestrained dents on either long seam or girth welds. It considers the effect of dent

size, weld quality and the applied pressure spectrum on the fatigue life of a dented pipeline. It employs finite element analysis in calculating the stress concentration factors as a function of the applied pressure range, the initial dent depth d, outer diameter D, D/t and the mean pressure[32]. The initial dent depth (spring back depth) is calculated as

$$d_i = \frac{d_r}{fg} \tag{2-17}$$

where d_r = rebound dent shape

$$f = \frac{1.04}{1+0.0875x^{\frac{-3}{2}}} - 0.052$$
 (2-18)

$$x = \frac{(D/w)^{0.3}}{(D/t)^{0.7} (p/E)^{0.2}}$$
(2-19)

$$g = \frac{0.88(\frac{D}{w})}{1+0.59(\frac{D}{t})+0.041(\frac{D}{t})^2}$$
(2-20)

Here, w represents the width of dent measured between half depth points, p represents the internal pressure and E represents the elastic modulus. The fatigue life is calculated using the equation below

$$N = 7970 \left(\frac{Q}{\Delta\sigma}\right)^{2.865}$$
(2-21)

Where N is the number of cycles of failure and Q is a weld quality category and is a function of the allowable weld imperfection according to API 1104.

2.3.4 Strain-life Approach

The strain-life approach is another approach to estimating the fatigue life of dented pipelines. The fatigue life is obtained by superposition of the curve representing the elastic (governing high cycle fatigue) strain portion and plastic strain portion (low cycle fatigue).

One of the most common strain life relationships is derived using the Coffin-Manson equation as shown below

$$\frac{\Delta\varepsilon}{2} = (\sigma_{f'}/E)(2N_f)^b + \varepsilon_{f'}(2N_f)^c$$
(2-22)

where $\Delta \varepsilon$ represents the strain range, $\sigma_{f'}$ represents fatigue strength coefficient, E represents modulus of elasticity, b represent fatigue strength component, $\varepsilon_{f'}$ represent fatigue ductility coefficient, c represents fatigue ductility exponent and N_f representing cycles to failure[5].

In equation (2-22), the first term on the right-hand side of the equation represents the elastic strain life portion while the second term on the right-hand side of the equation represents the plastic strain life portion. The schematic representation of the Coffin-Mason strain life is shown in figure (2-4).

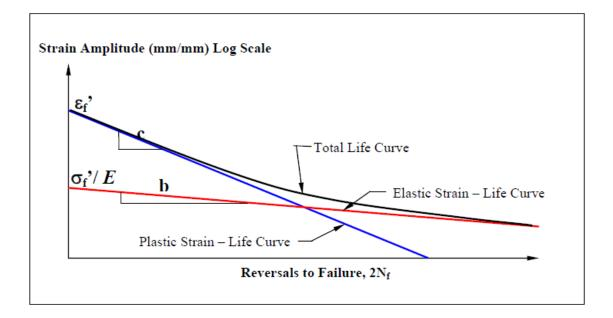


Figure 2-4 Coffin mason strain-life curve [5]

A particular area of interest using this equation is accounting for the effect of mean stress. Different researchers have come up with various ways of accounting for the mean stress some of which include Morrow, Manson and Halford and Smith Watson and Topper.

Morrow was the first to modify the coffin mason equation accounted for the mean stress by modifying the elastic strain life portion of the Coffin-Masson equation (2-22) by proposing a correction factor for mean stress σ_o .

In this equation, tensile mean stresses are positive (i.e. $\sigma_0 > 0$) while compressive mean stresses are negative (i.e. $\sigma_0 < 0$).

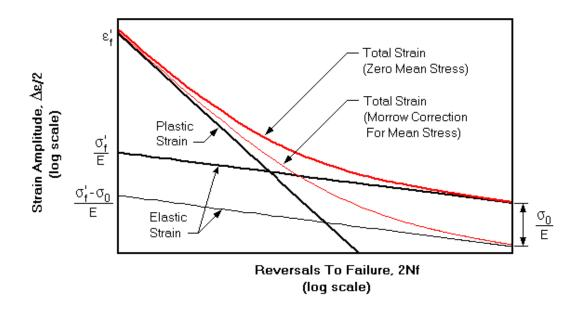


Figure 2-5 Effect of mean stress on the strain life curve (Morrow's correction) [33]

Manson and Halford accounted for the mean stress by modifying both the elastic and plastic strain life portion of the Coffin-Masson equation as shown in equation (2-23)

$$\frac{\Delta\varepsilon}{2} = \left(\frac{\sigma_{f'} - \sigma_o}{E}\right) \left(2N_f\right)^b + \varepsilon_{f'} \left(\left(\frac{\sigma_{f'} - \sigma_o}{\sigma_{f'}}\right)\right)^{\frac{c}{b}} \left(2N_f\right)$$
(2-23)

Smith, Watson and Topper also proposed equation (2-24) & (2-25) to account for the effect of the mean stress. Their approach made use of the Basquin relation relating the maximum stress σ_{max} of a fully reversed cycle to fatigue

$$\sigma_{max} \frac{\Delta \varepsilon}{2} = \left(\frac{(\sigma_{f'})^2}{E}\right) \left(2N_f\right)^{2b} + (\sigma_{f'}\varepsilon_{f'}) \left(2N_f\right)^{b+c}$$
(2-24)

$$\sigma_{max} = \frac{\Delta\sigma}{2} + \sigma_o \tag{2-25}$$

2.3.5 Fracture Mechanics Approach

Fracture mechanics is one of the three basic approaches to fatigue life estimation. It is based on a fatigue crack growth theory. Unlike the S-N approach which involves crack initiation, propagation and failure, the fracture mechanics approach involves only propagation and failure, it assumes an initial crack. It is characterised by the Paris crack growth equation as follows:

$$\frac{da}{dN} = C(\Delta K)^m \tag{2-26}$$

Where da is the increase in crack length, dN is the applied load cycle, ΔK is the range of strength intensity factor and C and m are constants. However, the stress intensity factor range is a function of the applied stress range $\Delta \sigma$, the geometry and crack length a , and are calculated by equation (2-27)

$$\Delta K = Y(\Delta \sigma) \sqrt{\pi a}$$
 (2-27)

The fatigue life is estimated as the number of cycles required to grow a crack from an initial crack size a_i to a critical crack size a_{crit} under cyclic stress range $\Delta\sigma$. When using fracture mechanics for estimating fatigue life of pipeline with dents, parameters like crack growth rate data and initial flaw size to use must be established that governs the crack growth.

BMT fleet [5] gave a summary of the algorithm used to develop a fracture mechanics approach to estimating the fatigue of pipeline dent as shown below:

- Select appropriate crack growth rate parameters(representative of typical pipeline steel)
- For each of experimental specimens, use crack growth calculations to determine a calibrated initial flaw size that results in a fatigue life estimate similar to the experimental fatigue life.

- Based on the results of steps 2, develop a single initial flaw size that is suitably representative of the experimental data
- 4. Calculate the fatigue lives of all the experimental specimen using the initial flaw size determined in step 3 and the material properties selected in step 1.

2.3.6 Factors affecting fatigue life assessment of dents

There are many factors that affect the accurate prediction of fatigue life of pipeline with a dent. From past research, it is seen that plain dents do not significantly affect the burst strength of pipelines. However, the fatigue life reduces with increase in the dent depth. Dent depth is one of the dent geometric properties that affect the fatigue life estimation of dents. Other properties, such as pipe material properties, pipe geometric properties, restraint conditions, could be also strongly correlated to the fatigue life of dents. They are discussed as follows.

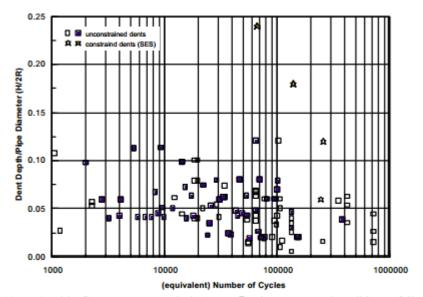
2.3.6.1 Dent geometry factor

As discussed as above, the dent depth plays a very important role in the fatigue life estimation of dents, however, research also indicates that the dent geometry, dent restraint and rerounding stiffness also play an important role in the fatigue estimation of dents. Beller et al[34] in a study found that the point of maximum stress concentration for a semi-spherical dent was at the rim of the dent. They pointed out that as the dent was elongated, the maximum stress moved to the root of the dent. This observation indicates that there is a critical ratio of length to width where the location of fatigue cracking would move from the rim to the centre of the dent. Rosenfeld[30] also concluded in a study that the ability of a dent to reround is related to the depth to width ratio. It found out that the fatigue life also increases with increase in depth to width d/W ratio. The width of the dent, however, was reported to be difficult to measure due to bulging around the shoulders of the dents and is there the distance between the points on the dents where the depth is half the maximum depth. Rinehart and keating[35] also developed a geometric expression which is inversely proportional to the fatigue life by combining dent depth (d/D), dent length (L/D) and rerounding stiffness. The equation is given below.

fatigue life
$$\propto \frac{1}{\frac{LdW}{D^2t}}$$
 (2-28)

2.3.6.2 Dent Constraint factor

Dent constraint plays a very important role in the fatigue life assessment of dents. The ability of a dent to spring back or reround depends on whether or not there is a constraint. Fatigue assessment comes into play when cyclic pressure is applied to the dent. An unconstrained dent spring back upon removal of the indenter and rerounds as pressure is applied. From research, it is seen that the fatigue life of restrained dents from rerounding due to pressure loading. Experimental work by Alexander and Kiefner [17], keating and hoffman[36] and SES[25] have confirmed this. These tests also show that the mode of failure in both cases are different. The tests conducted by Alexander and Kiefner and Kiefner for a restrained dent. However, in an unrestrained dent, the cracking was axially oriented located within the dented region. Figure 2-6 below shows a comparison between the fatigue life of unrestrained and restrained dent.



Note: In this figure, open symbols (e.g. O) denote tests that did not fail during the test (the test was terminated prior to failure) and closed symbols (e.g. ●) denote tests that did fail during the test.

Figure 2-6 Fatigue life of unrestrained and restrained dents[1]

2.3.6.3 Pipe geometry factor

Pipe geometry is also an important factor that affects the fatigue life of dents in the pipeline. Research have shown that D/t ratio affect the fatigue life of pipes. De Carvalho Pinhiero et al[37] shows that the D/t ratio is directly proportional to the stress concentration factor and inversely proportional to the fatigue life. However, there is a counter claim by Dinovitzer et al [38] that showed using FEA model that the fatigue life of dents increases with increasing D/t ratio. Fowler et al [105] undertook finite element analysis to determine the importance of dent features. The results were used to calculate the stress concentration factor (SCF), which was then used to calculate the fatigue life of dented pipe. The SCF varied from 3 to 5 with different D/t ratios. Results indicated that D/t ratio had little role to play in failure beyond a D/t of 40. FE analysis also shows that the SCF increased rapidly from a D/t ratio of 20. It showed that the SCF is at its peak at D/t of 50.

2.3.6.4 Pipe material factor

The pipe material property also affects the fatigue behaviour of dented pipe. Different pipe grades are used in the pipeline industry ranging from X42 to X120. Research confirms that fatigue life of a dented pipe decreases with increasing SMYS. Numerical Work by Rosenfeld[30] and Dinovitzer[38] confirm this. This could be attributed to the fact that dents can reround due to decreasing plasticity of the material.

2.3.6.5 Effect of pressure cycle

Pipeline pressure cycling plays an important role in the estimation of fatigue of pipeline with dents. Liquid and gas pipeline can experience pressure cycling throughout the year. For example, demand for gas is increased in winter compared to summer thereby necessitating change in pressure. Generally, the fatigue life of pipeline with dents decreases with increase in pressure cycling. Work by Kiefner[39] and Rosenfeld[30] have confirmed this. The liquid pipeline tends to be more pressure cycled than the gas pipeline as it can experience up to 1800 times the pressure cycling at the same pressure of an equivalent gas pipeline. Kiefner[39] characterised typical pressure cycling regime for a pipeline based on the benchmarking scheme as seen in table 2.2. This is based on observed pressure pattern that failed as a result of fatigue. The percentage SMYS in the table represent the hoop stress cycle. As an example, a very

aggressively cycled pipeline may experience 20 cycles from 72%SMYS to zero and back to 72%SMYS

Percent SMYS	Very Aggressive	Aggressive	Moderate	Light
72	20	4	1	0
65	40	8	2	0
55	100	25	10	0
45	500	125	50	25
35	1000	250	100	50
25	2000	500	200	100
Total	3660	912	363	175

Table 2-3 benchmarked annual cycle count [39]

2.3.7 Dent measurement

Dent can be measured and detected in many ways. It can be measured by direct visual inspection and by using various In-line inspection (ILI) tools which include magnetic flux leakage tool, ultrasonic inspection tool and geometry tools. When measuring dents, certain information like dent depth and shape is required and it's associated with weld, gouges and corrosion. Most of the ILI tools cannot measure all these information at once and might require a combination of two or more ILI tools. Table 2-3 summarises the capabilities of ILI tools for providing required dent information

Dent attribute	Geometr	High-	Metal	Crack
	y tool	resolution	loss tool	detection tool
		geometry tool		

Location along pipeline	\checkmark	✓	~	~
Orientation	√	✓	~	~
Size(%OD)	√	✓		
Size and shape of dents		✓		
Detects dents on welds	~	✓	~	√
Detects metal loss in			✓	
dents				
Detects cracks in dents				✓
Detect rock dents				

Table 2-4 capabilities of in-line inspection tools for dent information culled from API 1156 [18]

2.4 Finite element methodology

Finite element method (FEA) sometimes called finite element analysis (FEA) is a numerical method for solving simple and complex engineering problems. It involves breaking down structures into smaller (finite) elements. The equations associated with these finite elements are then assembled into a larger system of equations that models the entire problem. One of the common methods of dent assessment is using finite element analysis. It can be used in place of theoretical and experimental methods. In the past, values for peak stress, strains and SCF have been generated empirically but nowadays, these values can be generated using finite element. These steps are categorised into 3 groups such as pre-processing, solution and post processing. There are several FE software packages such as Ansys, Abaqus, Nastran , Patran and so on. Though the software interfaces are different, they all follow the same procedure in solving problems.

2.4.1 Previous work done using finite element analysis

Various researchers have used finite element method. The results are validated against experimental data. They check if it is in reasonable agreement with the experimental data.

Leis et al [60] investigated dent on a pressurised pipe with a quarter symmetry model using 8-node shell elements with a very refined mesh in the region of contact. The indenter and the pipe support were modelled as rigid bodies. The results obtained from the analysis were in reasonable agreement with the experiment data.

Ong et al [8] also studied the effect of a dent on pressurised pipeline using experimental measurement and finite element analysis considering the effect on a plain dent and plain dent with a reduction in wall thickness. The finite element model consisted of quarter pipe symmetry and utilised eight node shell elements. Results from burst test showed that pipe failure was insensitive to the existence of a local dent; however pipe failure was found to be due to loss of thickness defect.

Zarea et al [15] proposed the use of static and dynamic FE models to estimate the residual life of indented damaged pipes. This was done using thin triangular shell elements for the static analysis and quadrilateral shell elements for the dynamic analysis. They established the relationship between the depth and force, dent depth and residual dent depth and calculated the residual stress under cyclic pressure loading. The residual stress was then used to calculate the residual life.

Brooker [16] used a technique similar to leis et al to model denting of pressurised pipeline under localised radial loading. The model included an 8-node full integration solid elements in the dent region with five layers through the wall thickness of the pipe and 8-noded shell elements away from the dent region. Contact between the pipeline and the indenter was modelled with the assumption that the surface was frictionless. It was observed that the indenter shape and size was imperative to pipeline puncture. He also observed that the puncture load can be taken as proportional to the pipe thickness and linearly related to the material ultimate stress. Brooker [16] proposed an equation after the numerical study for lateral indentation showing the influence of pipe diameter and thickness, pipe length and residual depth on the indenting force.

BMT fleet[5] in a study compared five methodologies employed by researchers in fatigue life assessment in order to determine what the cause of conservatism in the approach. They came to the following conclusions

- All the methods studied utilise the S-N approach which is as a result of a wide range of S-N curves available for use
- Isotropic hardening model was used by four methods to idealise the cyclic material behaviour of the pipe
- The stress concentration factor for all the methods was calculated as a function the dent depth (d/D) and the pipe geometry(D/t). Three of the methods accounted for the effect of mean pressure
- Two of the methods accounted for the dent shape

2.5 Artificial neural network

The term neural network derived its origin from the human brain or the human nervous system which consist of a large parallel interconnection of a large number of neurones. The human brain has a highly complex non-linear parallel computer and can organise its structural constituents known as neurones. Neurones interact with each other through a host of structures called dentrites[49]. These neurones are interconnected in a very complex way between each other to create a network. The artificial neural network mimics a small part of the human brain to perform some specific task such as data classification or pattern recognition through a learning process. It has an interconnection of non-linear neurones that are distributed throughout. When using it for non-numeric values, It is called classification. However using it for numerical values is called regression.

An artificial neural network consists of a set of neurons or processing element (PE) that are connected by links of certain numeric weights. Each neuron has

- a set of input links from other neurons
- a set of output links from other neurons
- a current activation function

• and an activation function to compute the activation level in the next time step

A typical neuron is illustrated in figure 2-7

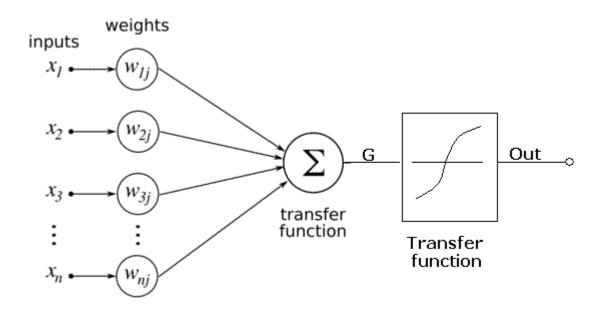


Figure 2-7 A typical neuron in a neural network [50]

In figure 2-12, x_1 , $x_2...x_n$ are the inputs, w_{1j} , $w_{2j}....w_{nj}$ are the weights. The total weighted input is the sum of the input activation multiplied by their respective weights

Neural networks have the capacity to derive meaning from loose information, can be utilized to detect trends and identify patterns that are too intricate to ever be seen by either people or other PC procedures. A trained neural network can be considered as a "specialist" in the class of data it has been given to examine.

Other advantages include:

1. Adaptive learning: A capacity to figure out how to do assignments in view of the information given for training

2. Self-Organization: An ANN can make its own particular association or representation of the data it gets amid learning time.

3. Ongoing Operation: ANN calculations might be completed in parallel, and exceptional equipment gadgets are being designed and fabricated which exploit this capacity.

2.5.1 Neural network architecture

A typical neural network architecture will consist of an input layer, one or more hidden layer, and an output layer. The input layer represents the information that is being fed into the system. The hidden layer is dictated by the activities of the input units and the weights between the input and hidden layer. The output layer likewise relies on the action of the hidden layer and weights between the input and output layer

The architecture can be further categorised into

- single layer architecture
- multiple layer architectures

The single-layer association, in which all units are associated with each other, constitutes the broadest case and is of more potential computational force than progressively organized multi-layer associations. In multi-layer systems, units are regularly numbered by layer, rather than taking after a global numbering.

2.5.1.1 Feedforward network

A feed forward network which is shown in figure 2-8 permits signal in one direction only (i.e. from input to output). There is no form of feedback within the system and is usually used in pattern recognition

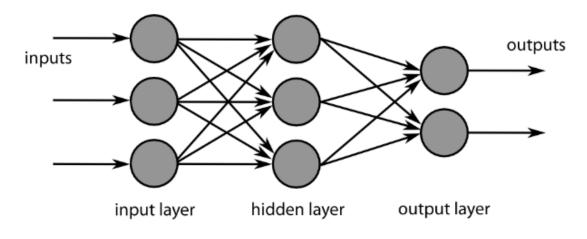


Figure 2-8 A feed forward network [51]

The typical characteristic of a feed forward system include:

1 .perceptron are arranged in layers, the input being the first layer and the output being the last layer. In-between the input and the output layer, there is a hidden layer that has no connection with the external world

2. Each perceptron within one layer is connected to every perceptron in the next layer and information is constantly fed forward from one layer to the next

3 perceptrons within a layer are not connected in any way

The number of neurons in the input layer is equal to the number of input variables, similarly, the number of the output layer is equal to the number of output variables. The accuracy of the model is determined by the number of neurons in the hidden layer.

There are several algorithms that can be used to train a neural network. Some of them include back-propagation, genetic algorithm, and particle swam optimisation. For this study, the back propagation algorithm is used as it is the fastest and the most common technique. It also gives insight on how the weights and biases can affect the behaviour of the network

2.5.2 Activation functions

The behaviour of an ANN greatly depends on the activation function, weights, and biases. There are different types of activation functions. The most common ones are the logistic sigmoid and the hyperbolic tangent transfer functions. Both functions are compared to determine the one that best predicts the SCF. Neural network learning

One of the unique characteristics of an artificial neural network is its ability to learn and recognise pattern. ANN models its learning process by adjusting the weighted connections between neurons in a network. There are several learning algorithms that can be used when training an artificial neural network. The objective of the learning algorithm is to find a set of weight matrices which if applied to the network would map any input to a correct output

2.5.2.1 Supervised learning

This is the type of learning algorithm that provides the desired output and input while training the network. An error can be calculated based on the target output and actual output by providing the network with a pair of input and output. Through the errors, the network can make corrections by adjusting the weight matrix. There are several supervised learning algorithms and the most common are the back-propagation algorithm

2.5.2.2 Backpropagation

The back-propagation algorithm computes each error derivative of the weights (EW) by first computing the rate at which the error change as the activity level of a unit is changed (EA). For the output, The EA is the difference between the actual and the desired output. The EA of the hidden unit is calculated by first identifying all the weights between the hidden units and the output units to which it is connected. The weights are then multiplied by the EAs of the output units, the products are then added. The sum equal the EA for the chosen hidden unit. The EAs for other layers are calculated in similar fashion moving from layer to layer in a direction opposite the way activities propagate through the network. The EW is the product of the EA and the activity through the incoming connection [49]

2.5.2.3 Unsupervised learning

The learning algorithm for an unsupervised learning involves feeding the network with given set of inputs. The neural network then finds a pattern within the input provided without no external aid to create an output.

CHAPTER 3

ELASTIC SPRING BACK AND REROUNDING IN DENTED PIPELINE

3.1 Introduction

This chapter focuses on the response of the pipe during the denting and the pressurisation process. The pipe's response to denting is dependent on some key parameters. These parameters include pipe geometry, dent geometry, pipe material and applied pressure range. When a pipe is dented, the elastic response of the pipe is dependent on these variables. Steel pipes have both elastic and plastic properties. When a pipe is dented, the elastic property comes into effect allowing some spring back in the dents when the cause of denting is released. However, the pipe does not fully gain its original position leaving some plastic deformation. Upon application of pressure, the dent depth is reduced further but does not fully regain its original position. In most experimental data, dent depths are measured after spring back at zero operating pressure and this represents the scenario when a dent is formed during construction. However, in practice dents are introduced in service under internal pressure and the dent depth measured are the rerounding dent depths. The responses of the pipe to the denting process are different and the stress level associated with these scenarios are also different. This led to the introduction of spring back correction factor and triggered the debate about which dent depth should be used in assessment. Cosham and Hopkins have reviewed a number of correction factors and have come to the conclusion that most spring back correction factors are empirically derived and do not account for some parameters including, pipe geometry, dent geometry, and pipe materials. Available test data have a lot of scatters in relation to the rerounding, making the prediction increasingly difficult.

The objectives of this chapter is to

- improve the understanding of the spring-back and re-rounding phenomenon
- Identify the most important parameters, which influences spring-back and rerounding

- create database for the application of ANN-based formulae in chapter 6
- provide guidance in how to apply the additional knowledge

3.2 Spring back and rerounding mechanism

The process of denting produces both elastic and plastic responses in the material. When an indenter is applied to the pipe to create dent and removed, the elastic component of the deformation is recovered and the dent will naturally move outwards reducing the dent depth. This recovery is referred to as 'spring back'. At this point the dent does not fully move out, leaving some plastic deformation. When internal pressure is introduced to the pipe, the dent further pushes out. This phenomenon is called 'rerounding'. The extent to which the dent is pushed out is dependent on the magnitude of internal pressure. As the internal pressure is increased, the dent is further pushed out which consequently reduces the dent depth. Rosenfeld[11] postulated that the process of rerounding includes an initial plastic recovery of the dent depth which is plastic or elastic is determined by the magnitude of the stress cycles. It postulates that the dent will eventually shakedown to stable elastic behaviour when the amplitude of the pressure fluctuations.

3.3 Finite element model

The finite element model is a critical part of this research. The results obtained from this study is used to train the artificial neural network (ANN). It is essential to get an accurate result from this study and the accuracy is dependent on the model itself. BMT fleet[5] compared some methodologies as discussed in chapter 2 and suggested some factors that might be the cause of conservatism in FE results. Included in these factors are the material model used in characterising the cyclic behaviour of the model and the type of analysis itself. This section carefully studies these factors and how it can affect the results in general. There are several steps involved in the modelling such as material assignment, geometry creation, meshing, contact pair creation, boundary conditions and loading. Each of these steps needs to be done correctly in order to obtain an accurate result. In order to create a wider range of data, a total of 256 models are created. These models have varying diameter to thickness ratio (D/t), dent

depths(%d/D), pipe grades, dent orientation and pressure range. Creating 256 models can be difficult and time consuming. In order to achieve this, an Ansys parametric design language (APDL) was created(as seen in appendix E). The APDL allows a first time user to create models without having a prior knowledge of ANSYS. With the APDL, the parameters can be changed and copied to create a new model. This will help to ease the difficult task of creating each model separately. The language as seen in appendix E shows comments on the different steps that helps the user to identify the particular task.

3.3.1 Geometry creation

The pipe and the indenter are modelled using Ansys Mechanical APDL. It is a commercial software that can be used to solve many complex engineering problems including structural, electrical and CFD Problems. For the purpose of the parametric study, eight different pipes are modelled with two types of indenters each to simulate longitudinal and circumferential dent. The pipe geometry ranges from a diameter to thickness ratio (D/t) of 18.6 to 96.These are standard industry pipes that are used both offshore and onshore. All pipes share similar diameter but varying thicknesses. The selected thickness are similar to the one used in API 5L line pipes [53]. A list of the pipe and their thickness are shown in table 3-1.

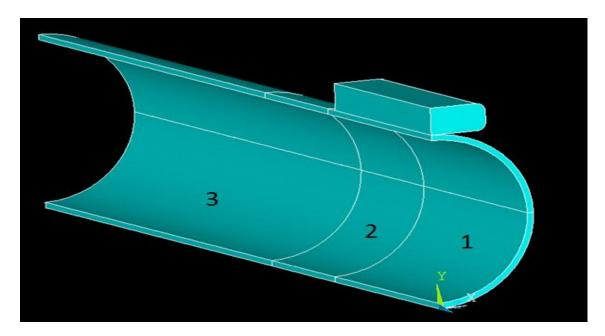
MODEL	Diameter	Thickness	D/t
A	323.62	17.399	18.6
В	323.62	12.944	25
С	323.62	10.1131	32
D	323.62	8.0905	40
E	323.62	6.4724	50
F	323.62	5.2196	62
G	323.62	4.04525	80

н	323.62	3.371	96


Table 3-1 pipe models and dimensions

The indenter used includes a longitudinal bar indenter with dimensions 609.6mm x 304.5mm x 50.8mm and a dome indenter with diameter 219.07mm. The shapes and sizes of these indenters were selected in order to vary the sizes (particularly the length of the dent) and the dent orientation and to ultimately see their effects on the result.

A Quarter model of both the pipe and the indenter are modelled taking advantage of the symmetry of the pipes and indenters. A sufficient length of pipe is used to avoid interaction with the boundaries. Figure 3-1 shows the model for a longitudinal and circumferential dent.



(a)



(b)

Figure 3-1 Longitudinal (a) and circumferential (b) dent models

The entire model has two major volumes which consist of the quarter symmetry of the pipe and quarter symmetry of the indenter. The pipe is further divided into 3 regions as seen in the figure above. The advantage of this is that it helps to easily mesh the model and the region of interest can be easily separated from the entire model. Region 1 represents the region of interest as this is the region where the high-stress concentration takes place. It also represents the region of high mesh density. Region 2 is the transition region. It represents the region where the mesh transitions from a higher density to a lower density. The third region represented as 3 is the region of lower mesh density.

3.3.2 Materials

Four different pipes grades are considered in the parametric study. They include X46, X65, X80, and X100. The response of the material to denting depends majorly on the material model so it is important to get the material modelling right. For this study, a multi-linear kinematic model is used to adequately simulate the response of the material during denting, rerounding and pressure cycling. This model is a rate independent version of the kinematic hardening model and is very useful in modelling cyclic plastic behaviour. It assumes that yield surface remains constant in size but

allows translation due to plasticity. It also accounts for the Baushinger effect in that material's stress/strain characteristics change as a result of the microscopic stress distribution of the material. The stress-strain curve for each of the materials is seen in figure 3-2, 3-3, 3-4 and 3-5. Table 3-2 also shows the mechanical properties of each material model. Each material has a young's modulus of 210000Mpa and a Poisson's ratio of 0.3.

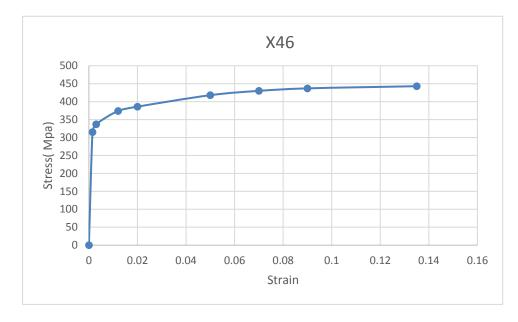


Figure 3-2 Stress-strain curve for X46

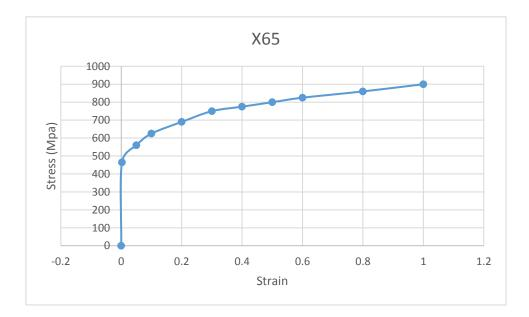


Figure 3-3 Stress-strain curve for X65

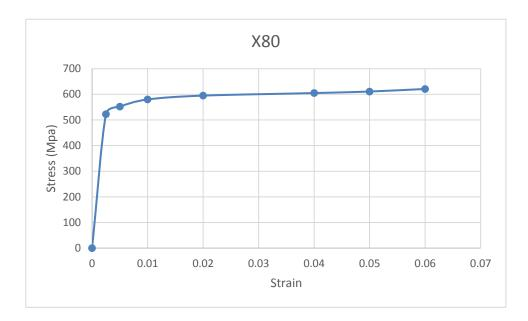


Figure 3-4 Stress-strain curve for X80

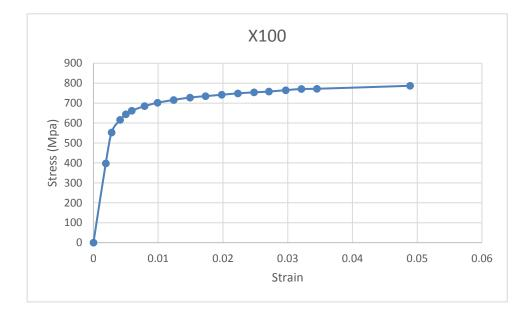


Figure 3-5 Stress-strain curve for X100

API 5L grade	Yield strength (Mpa)	Ultimate tensile strength (Mpa)
X46	317	434
X65	448	530
X80	551	620
X100	690	760

Table 3-2 mechanical properties of pipe models

3.3.3 Elements

It is essential to choose the right element type for the model as it determines the behaviour of the model and its responses to external loads. A solid 186 element is used to model both the pipe and indenter. Contact and target elements CONTA 174 and TARGE 170 are used in modelling the contact pair.

3.3.3.1 Solid 186

The solid186 is a higher order 3D 20 node solid element having three degrees of freedom per node that exhibits quadratic displacement behaviour. This element supports hyper-elasticity, plasticity, large deflection, stress stiffening and large strain capabilities. It can also be used for modelling deformations of nearly incompressible elastoplastic materials and fully incompressible hyperelastic materials. The solid 186 elements are usually available in two forms which include

- The homogeneous structural solid
- Layered structural solid

The homogenous structural solid is usually useful for modelling irregular meshes while the layered structural solid is usually used to model layered thick shells or solid a typical diagram of a homogeneous and a layered structural solid element is given in figures 3-6 and 3-7.

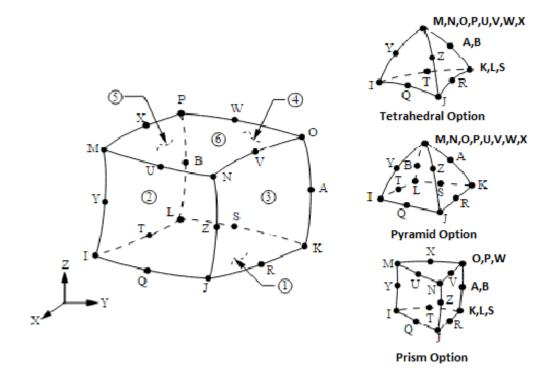
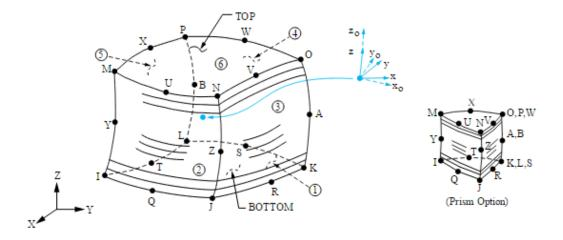


Figure 3-6 Homogeneous structural solid element[52]



 x_o = Element x-axis if ESYS is not supplied.

x = Element x-axis if ESYS is supplied.

Figure 3-7 Layered structural solid elements[52]

For this study, the homogeneous structural solid element is used. Pressures may be input as surface loads on the element faces as shown by the circled numbers on figure 3-6 above. Positive pressure acts on the elements.

3.3.3.2 Conta 174

This element can be applied to a 3D structural contact analysis and is used to represent contact and sliding between 3D target surfaces and the deformable surface defined by this element. It can be used as either a pair based contact or general contact. In the case of a pair based contact which is used in this study, the target surface is determined by the 3D target element TARGE170.The element is found on the surfaces of the solid element with mid-side nodes such as SOLID186 used in this study. It has the same geometric characteristics as the SOLID186 element face with which it is connected. A typical diagram of a CONTA174 element is shown in figure 3-8.

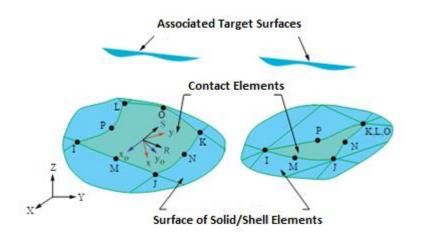


Figure 3-8 Conta174 element

3.3.3.3 Targe170

The targe170 element is usually combined with a contact element. In this study, it is combined with the Conta174 element. It is used to represent the various 3-D target surface for the associated contact element. Target surfaces can either be rigid or flexible. Rigid surface must be represented by a target surface for a rigid-flexible

contact. In the case of a flexible-flexible contact, one of the deformable surfaces must be overlaid by a target surface Complex target shapes can be easily modelled with this element for rigid target surface. In the case of a flexible target, solid, shell or line elements describing the boundary of the deformable target body will be overlaid by the element. In order to create a contact pair. The 3-D contact element (CONTA174) is associated with the target element via a shared real constant set. Ansys only finds contact interaction between surfaces with the same real constant ID. The material ID associated with the contact element is used to specify the interaction properties such as the frictional coefficient. Figure 3-9 shows the geometry of a Targe170 element.

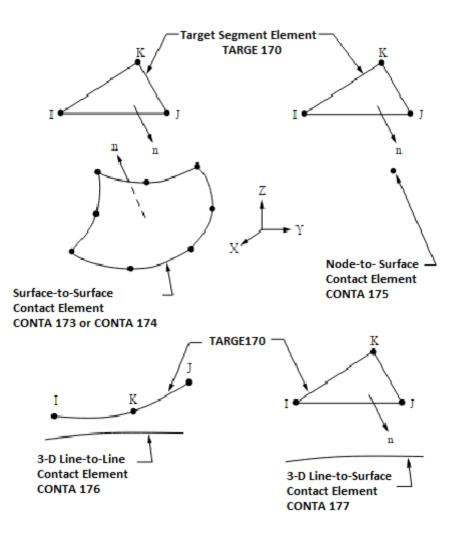


Figure 3-9 Geometry of Targe170 element

3.3.4 Meshing

Meshing is very important as it influences the accurate prediction of the deformation, stresses, and strains in the pipes. In theory, the denser the mesh, the more accurate the result. However, a highly dense mesh can result in a longer computational time and vice-versa. There should be a balance between the mesh density and the computational time. The goal is to find an appropriate mesh with the least computational time, hence, the need for a mesh sensitivity study.

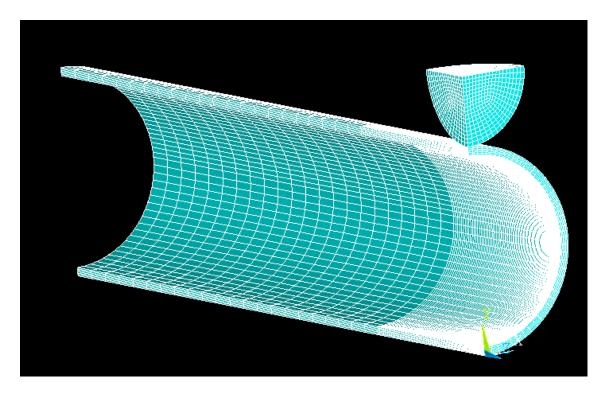
As discussed earlier, all pipe models are subdivided into three regions. Region1 is the region of high mesh density. This is the region of interest as it is the region where the dent is located. The highest stress concentration and strain are also found in this region. There is a need to accurately predict the stresses and strain, hence the need for a high mesh density. The second region (Region 2) is the transition region.it is mediumly dense. There is a need to move from a region of high mesh density to a region of lower density. Region 2 helps to transit from the area of higher mesh density to a lower one. Region 3 has lower mesh density as it is a region of less interest. Although all the eight pipes are subdivided into 3 regions, the density of mesh in each pipe model differs as they have varying pipe thickness. Table 3-3 and 3-4 show the mesh density applied to each pipe model. Before choosing the appropriate mesh density, a mesh sensitivity study was done. The mesh density for the indenters are the same throughout the models as the dimensions for the indenters is constant throughout the models, hence no need to change element size. When meshing, there is a need for a good aspect ratio for the element in order to have good element shape. An element size of 10mm is used to mesh both the dome and bar indenter as this is sufficient enough to mesh them. Table 3-3 and 3-4 also show the element size applied to region 1. For the dome models, region 1 has a division between 80 and 90 with a bias factor of 3. Similarly, for region 2 and 3, the number of divisions varies between 4-10 and 12-26 divisions respectively with no bias. For the bar models, the number of divisions for region 1 is 90 throughout all the models with no bias factor. Region 2 and 3 also have between 5 -13 and 17-34 number of divisions respectively with no bias.

Model	Thickness (mm)	No of division across thickness	No of divisions across region1	Element size at region 1(mm)	No of divisions across region 2	No of divisions across region 3	No of divisions across half circumfer ence	Total number of elements
А	17.399	6	80	3	4	12	50	32016
в	12.944	6	90	2.5	5	17	50	36216
С	10.1131	4	80	3	5	17	50	23316
D	8.0905	4	80	2.5	5	18	50	23516
E	6.4724	3	80	3	5	17	50	18216
F	5.2196	3	80	2.5	6	21	50	18966
G	4.0452	3	80	2	10	27	50	20466
н	3.371	2	80	2	9	26	50	14616

Table 3-3 Meshing for dome models

Model	Thickness (mm)	No of division across thickness	No of divisions across region1	Element size at region 1	No of divisions across region 2	No of divisions across region 3	No of divisions across half circumference	Total number of elements
A	17.399	6	90	3	5	17	50	35346
В	12.944	6	90	2.5	5	17	50	35346
С	10.1131	5	90	2.5	6	18	50	30296
D	8.0905	4	90	2.5	6	17	50	24446
E	6.4724	3	90	3	5	17	50	18696
F	5.2196	3	90	2.5	7	20	50	19446
G	4.0452	3	90	2	8	29	50	20946
Н	3.371	3	90	1.5	13	34	50	22446

Table 3-4 meshing for bar models



(a)




Figure 3-10 Mesh models for Dome (a) and Bar (b) indenters

3.3.5 Boundary conditions

Getting the boundary conditions right is very important as it affects the calculated result. The boundary conditions are set in a way that it represents how they are constrained and loaded in a real life scenario. The model is constrained on both the side and bottom of the pipe. A remote displacement is applied on the end face of the pipe as indicated by the green arrow in figure 3-11. Here, the X and Y components are free and the Z component is set at zero. This allows the pipe to expand in radial direction when pressurised. Similarly, remote displacement is applied to the bottom line of the pipe, The X and Z components are free but the Y component is set at zero in order not to allow movement in the Y direction during the denting process.

As discussed earlier, a quarter pipe and indenter are modelled considering the symmetry of the pipe and indenter to reduce the computation time. Symmetry boundary condition is put on the sectional faces of the pipe as shown in figure 3-12. The symmetry boundary constraint mirrors all loading and boundary conditions from the quarter pipe to the other parts of the pipe.

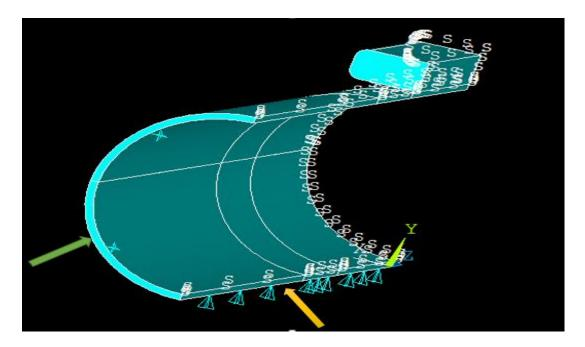


Figure 3-11 Model constraint

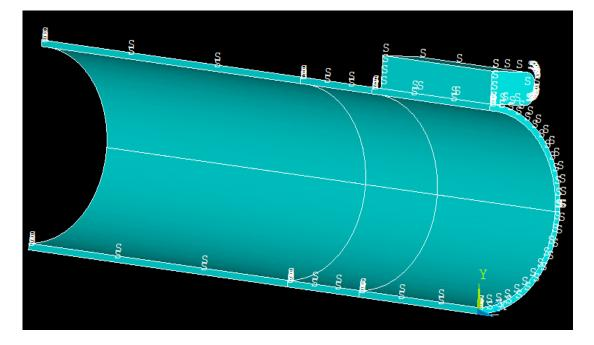


Figure 3-12 Symmetry boundary condition

3.3.6 Contact pair creation

In order to simulate the denting process, a contact pair is created between the indenters and outer pipe surface. Before creation, contact and target nodes are created from the indenter and pipe. The models represent a rigid-flexible contact, therefore the indenter surface represents the target surface and target nodes are shown in Figure 3-13a. Figure 3-13b represents the contact nodes and the contact pair is shown in figure 3-14. The properties of the contact pair include a frictional surface with a coefficient of friction of 0.2, reduced penetration and a symmetric stiffness matrix.




Figure 3-13 Contact and target nodes

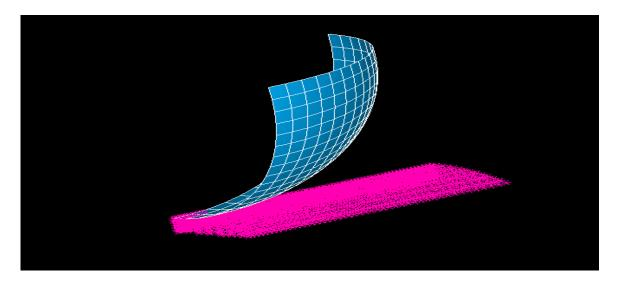


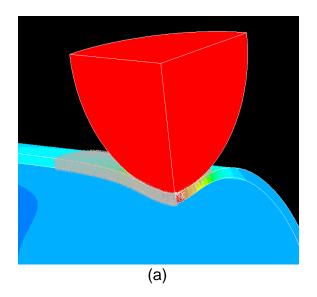
Figure 3-14 Contact pair

3.3.7 Loading

The loading sequence is similar to that of experimental procedures. The aim is to measure the spring back and reround depth after indentation and pressurisation respectively. The model involves several load steps. The first load step is the indentation process, the second load step is the removal of the indenter to allow spring back. Other load steps include pressurising the pipe up to 72%SMYS which is the maximum allowable operating pressure (MAOP). The last load step involves removing the internal pressure to measure the reround depth.

The pipe has both elastic and plastic properties and as a result, a displacement greater than the expected dent depth is applied on the indenter. This is so because, after indentation, the elastic portion of the pipe comes into effect by trying to regain its original position leaving a plastic deformation. This effect is called spring back. The indentation process is done at zero applied pressure which represents construction dents. Figure 3-15 shows a graphical representation of the indentation process (a) and the indenter removal (b)

After the removal of the indenter, an initial pressure of up to 80%MAOP is applied to the inner pipe wall.10 cycles of pressure ranging from 10% to72% SMYS is the then applied afterwards. Finally, the pressure is removed to measure the residual dent depth.



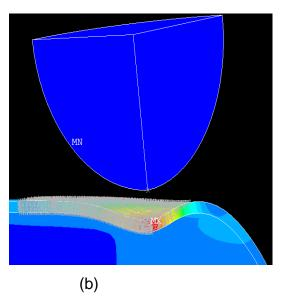


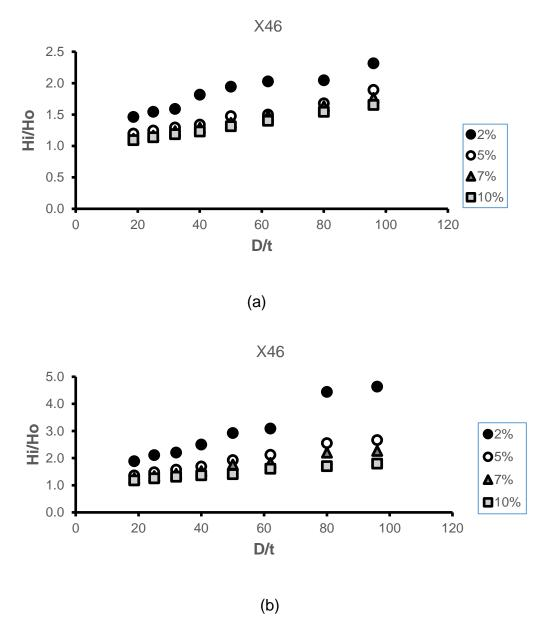
Figure 3-15 Denting process (a) and indenter removal (b)

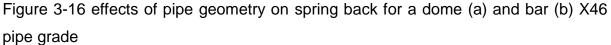
3.4 Spring back results

The result from this study has indicated that spring back of the pipe is dependent on some parameters. These parameters can be seen to greatly influence the elastic spring back of the dent. These parameters include pipe geometry, dent geometry, and the material strength.

3.4.1 Effect of pipe geometry on spring back

The graph below shows the effect of pipe geometry on the spring back of dents for an X46 pipe grade. The ratio of the initial depth H_i to the spring back depth H_o (measured depth) is plotted against the different diameter to thickness ratios of the pipes of the same dent depth category. This is done for all the dent depth categories i.e. 2% to 10%. From the graph, it is seen that the ratio of the initial dent depth(H_i) to the spring back depth(H_o) increases as D/t increases. This was also done with other pipe grades and the results are indicating similar trend. The results clearly shows that the diameter to thickness ratio of the pipe is critical in determining the spring back depth of the pipe





3.4.2 Effect of dent geometry on spring back

Figure 3-17 shows the effect of dent geometry on the spring back of the dent. An X100 pipe grade is chosen to illustrate the results. The ratio of the initial dent depth H_i to the spring back depth H_o is plotted against the diameter to thickness ratio (D/t). The two dent types (dome and bar) are compared for the four dent depth categories. From the graph, it is clearly seen that the ratio of the initial to measured dent depths (H_i/H_o) is higher for a bar indenter compared to a dome indenter for the same dent category.

This shows that elastic recovery is higher in shorter dent lengths than the longer dent length. Results also show that the ratio decreases as the dent depth increase. As the dent depths increases further, the ratio of the initial to the measured depths becomes more stable. However smaller dent depths (2% d/D) exhibits the highest ratio. This equally shows that the elastic recovery in pipeline dents is higher in deeper dents compared to shallow dents. The same result was reflected on all of the other pipe grades as seen in appendix A2.

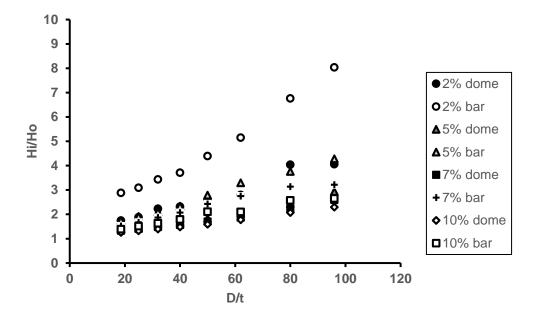


Figure 3-17 effects of dent geometry on spring back for an X100 pipe grade

3.4.3 Effect of pipe grade on spring back

Figure 3-18 illustrates the effect of pipe grade on the spring back of dent for a 10% d/D for both dome and bar models for the four different pipe grades. Both graphs show that the ratio of the initial H_i to the measured H_0 increases as the pipe yield strength increases. The lower ratios indicates less elastic recovery, hence, there is a more elastic recovery in higher pipe grades compared to lower pipe grades . This could be attributed to the yield strength of the pipe and the material stiffness. The result is same for both the dome and the bar indenter. Other models are analysed with different dent depths and the result show that they all exhibit similar behaviour as seen in appendix A3.

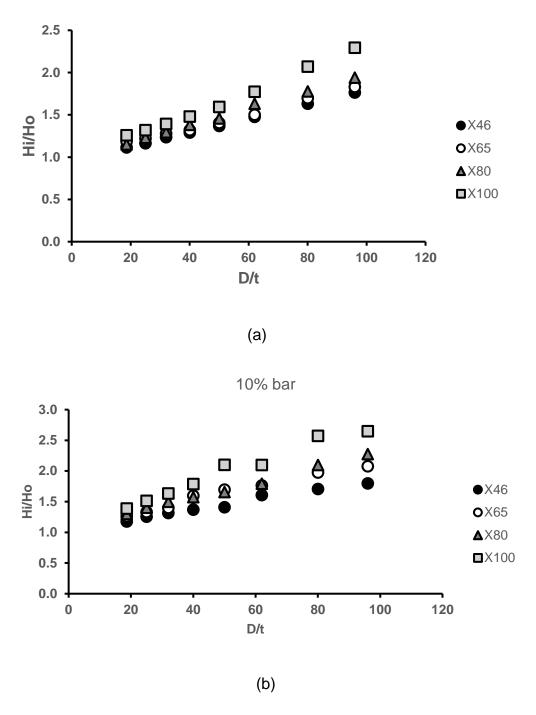


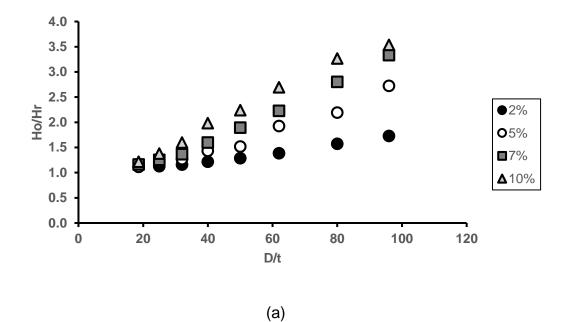
Figure 3-18 effect of pipe material on spring back for a 10% dome(a) and bar(b) X100 pipe grade

3.5 Result for rerounding

The above results show the responses of the pipe dent during and after indentation. However, when the internal pressure is introduced, rerounding occurs. The dent is further pushed out and the dent depth decreases as the pressure is increased.

3.5.1 Effect of pipe geometry on rerounding

Figure 3-19 shows the influence of pipe geometry on the rerounding of dents for an X46 pipe grade models. It compares the eight different pipe geometries with the four level of dent depth. Results clearly show that the ratio of the measured (H_0) to final dent depth (H_r) increases as the D/t increases for both the dome and bar models. The lower ratios indicates less rerounding and higher ratios indicates more rerounding. This shows that rerounding is higher in pipes with higher D/t and pipes with lower D/t exhibit lesser rerounding. For the dome dent, a linear trend can be seen in the graph. However, for a bar dent, the trend appears linear up to a D/t of 50. From there, the ratio appears to be more stable for all dent depths. This is done for the 3 other pipe grades and the results and trends appear the same for all grades as seen in appendix B1.These results clearly show that rerounding stiffness is higher in pipes with higher D/t.



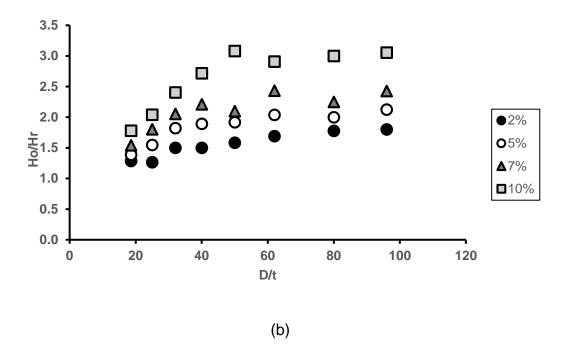


Figure 3-19 effect of pipe geometry on rerounding for a X46 dome (a) and bar(b) dent

3.5.2 Effect of dent geometry on rerounding

Figure 3-20 shows the result for effect of dent geometry for an X46 pipe grade. Four dent depths are simulated for each of the dent type. This was done on all the pipe geometries. From figure 3-20, it can be seen that the ratio of the measured to the final dent depth H_0/H_r increases as the dent depth increases. Similarly, it can be seen that the ratio is higher for a longitudinal type dent compared to a circumferential type dent up to a D/t of 50, However, as the D/t increases further, the ratio becomes higher in circumferential dent compared to the longitudinal dent. This is so because the circumferential models show a linear pattern as opposed the longitudinal models that exhibit a non-linear pattern. It can also be seen from the results that the margins between the ratios of the measured to the final dent depths are closer in value for smaller D/t. However, as the D/t increases further, the margin between the ratios of each depth increase further.

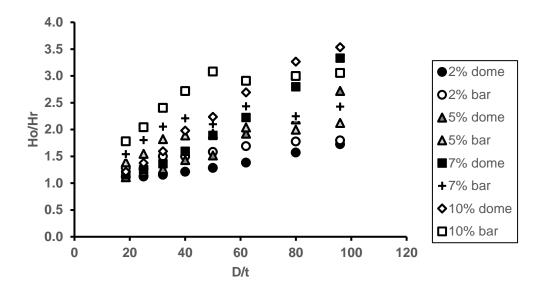


Figure 3-20 effects of dent geometry on rerounding for an X46 pipe grade

3.5.3 Effect of pipe material on rerounding

The result has shown that the pipe grades can influence the reround depth of dent. Figure 3-21 illustrate the effect of pipe material on a 10% dome and an equivalent bar dent for all the pipe grades. It can be seen from the graph that the ratio of the measured to the final dent depth increases as the pipe grade increases for an equivalent D/t. Results show that higher pipe grades experience more rerounding compared to a lower pipe grade for a dome dent. However, the margin between ratios appears very close in the bar dents, though it is clear in some cases that the higher pipe grades have a higher ratio of the measured to final dent depths. Other dent depths (i.e. 2%, 5% and 7%) are analysed and results show similar pattern and trend as seen in appendix B3.

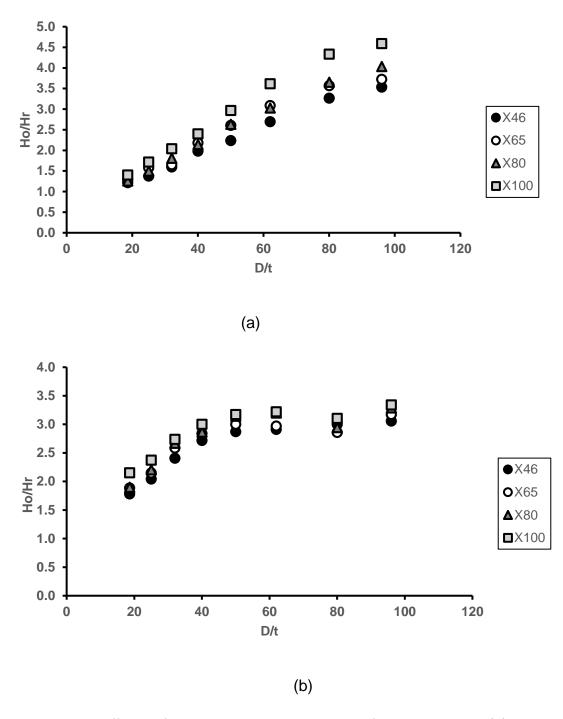


Figure 3-21 effects of pipe material on rerounding for a 10% dome (a) and bar (b) dent

3.6 Comparison of experimental and finite element model

The finite element models are validated against experiment data. The experimental data used in this study is the experimental project sponsored by American petroleum institute to study the effect of smooth and rock dents on liquid petroleum pipelines [17]. The experiment uses a dome and a bar indenter with pipes of varying diameter and thicknesses. With limited data, plots of the initial dent depth (H_i) versus spring back (H_o) depth and reround depth (H_r) are used to validate the dome model.

3.6.1 Spring back validation

Table 3-5 shows a comparison between experimental results and FEA results. The initial dent depth H_i and spring back depth H_o for a dome indenter are compared for the experimental and FEA result. Though the data are limited, the finite element model gave a good correlation to the experimental model with a maximum percentage error of 17% as seen in table 3-5

Serial	Experimental[17]			FEA			%
No	H _i (mm)	H₀(mm)	Hi/Ho	Hi(mm)	H₀(mm)	Hi/H₀	error
1	6	4.55	1.31	6.2	4	1.55	15
2	12	6.8	1.76	12.2	8	1.52	14
3	18	10.7	1.68	18.1	13	1.39	17
4	18	11.3	1.59	18.1	13.1	1.38	13

Table 3-5 comparison between experimental[17] and FEA results for spring back

3.6.2 Rerounding validation

Table 3-6 similarly shows a comparison between experimental[17] and FEA results. It compares the initial dent depth H_i and reround H_r depth of some selected dataset of the experimental result with FEA results. The table shows a good correlation between the experimental model and finite element model with a maximum percentage error of 16%.

Serial	Exp	erimental[1]	FEA			%	
No	H₀(mm)	H _r (mm)	H _o /H _r	H₀(mm)	H _r (mm)	H _o /H _r	error
1	6	1.55	3.8	6.2	1.8	3.4	10.5
2	12	3.8	3.2	12.2	3.2	3.8	16
3	18	3	6	18.1	3	6	0

Table 3-6 comparison between experimental[17] and FEA results for rerounding

3.7 Summary of result and conclusion

The above results have shown how parameters like pipe geometry, dent geometry, and pipe material affect the spring back response and rerounding of the pipe to denting. These parameters are significant in predicting the spring back response and rerounding of the dents. The various conclusions drawn from this study are as follows:

- The pipe geometry influences both the spring back and reounding of the dent. The ratio of the initial dent depth to the elastic spring back increases with increasing D/t. Similarly, the ratio of the measured dent depth to final dent depth (after pressurisation) increases with increase in the D/t
- 2. The dent geometry is another critical factor influencing spring back and rerounding. The ratio of the initial dent to the measured dent is higher for longer dents compared to shorter dents. This is an indication that elastic recovery is higher in longer dents compared to shorter dents. However, the ratio of the measured depth to the final depth reduces as the dent depth increases. This clearly shows that deeper dents have less elastic recovery than shallow dents. The ratio of the measured depth to the final depth to the final depth is equally higher for longer dents compared to short dents. On the contrary, for rerounding, the ratio of the measured to final depths increases as the dent depth increases.
- 3. Pipe material also influences the spring back and rerounding, results have shown that both the ratio of the initial to the measured depth and the ratio of the measured depth to the final depth increases with increasing pipe grades. This

indicates that pipes with lesser strength exhibit less elastic spring back and rerounding compared to pipes with higher material strength.

CHAPTER 4 FATIGUE ANALYSIS OF PLAIN DENTS USING SN APPROACH

4.1 Introduction

The S-N approach is the most common approach in determining the fatigue life of pipes with dents. The method involves using a published fatigue S-N curve from appropriate design code and accounting for stress concentration in the dents by the use of stress concentration factors (SCF). The cycles to failure can be determined from the curve to determine the fatigue life. The common S-N curves used in dent assessment today are the API RP2A curve 'X' [29], DOE curve B[28], DIN2413 [26] and ASME BPVC Div 2 fatigue life curve.

Many researchers have used the S-N approach to determine the fatigue life of dents in the pipeline. Fowler et al [25] combined experimental and numerical projects by using the API RP2A curve 'X' and the DOE curve B to determine the fatigue life of dented pipelines subjected to cyclic pressure. EPRG also used the S-N approach to calculating the fatigue life of dented pipelines. They made use of the DIN curve as published in DIN 2413 for longitudinally submerged arc welded pipe. The stress concentration factor used in this method was empirically derived. Other research that used the SN approach include, MJ Rosenfeld [3], Alexander and Kiefner [17] and Bood et al [27].

There are many factors that affect the accurate prediction of fatigue life of pipeline with the dents. Fatigue life can be greatly influenced by the presence of some factors which include pipe geometry, dent geometry, pipe material, and the mean pressure. Not all of these parameters were systematically considered in past research. These factors each have their various effects on the accurate prediction of fatigue in pipeline dents. The objectives of this chapter includes

- Improving the understanding of stress distribution in pipelines with dent
- Identifying the most important parameters that influence the distribution and magnitude of stress in the pipeline

Creating an SCF database for developing ANN based formula in chapter 6

4.2 Current procedure of SN approach

The core of this chapter involves determining the stress concentration factor SCF which is key in determining the fatigue life of dents in the pipeline. As discussed above there are several SN curves that can be used so the question remains which SN curve is most appropriate. Some researchers [1,5] have compared some of these curves with experimental data. Some under-predicted the fatigue lives while some over-predicted it. There is currently no agreement in literature in regards to the most appropriate SN curve to use for application to dent fatigue. Fowler et al [25] in a study concluded that curve X' in the API-RP2A is too conservative for this application and the DOE-B curve gave better correlation.

For the purpose of this study, the DOE-B curve[25] is used. The general equation for this curve is :

$$N = 4.424 X \, 10^{23} \left(\left[\frac{\Delta \sigma}{\Delta P} \right] \Delta P \right)^{-4} \tag{4-1}$$

Where $(\Delta\sigma/\Delta p)$ is the stress concentration factor based on the finite element work. The SCF values are determined based on the material strength of the pipe, mean pressure, diameter to thickness ratio (D/t) and the spring back depth (H_o). Particular care is taken in determining the type of stress used in the SCF calculation. DOE-B curve proposes that the principal stresses should be used for fatigue calculation. Particular care is also taken in chosen the pressure ranges. Work conducted by API 1156 [17] concluded that pressure cycling can be categorised into three pressure regimes; low range pressure cycle (0-50% MOP), High range pressure cycle (50-100% MOP) and full range pressure cycle (0-100% MOP). The full pressure range is used to calculate the SCF. Once the SCF are calculated using finite element method, the calculated SCFs are used with equation (4-1) to determine the fatigue life of the dent.

4.3 Proposed fatigue analysis procedure

The core of this study is to be able to develop an algorithm for calculating fatigue life of pipeline with dents. The following outlines the steps to be followed to evaluate the fatigue live using the DOE B curve

- 1. Determine the dent size, pipe diameter and thickness, dent length and pipe grade
- 2. Determine the mean pressure
- 3. Determine the stress concentration factor from the Artificial neural network equation (to be discussed in chapter 6)
- 4. Substitute the calculated SCF into equation 4-1 which is the mathematical representation of the DOE-B curve to calculate the fatigue life

The purpose of this proposed procedure is to present an alternative to the current method for calculating SCF. This method provides an easier way to calculate the SCF without having to run an expensive experimental program and extensive finite element analysis.

4.4 Validation with experimental data

Many researchers have developed empirical and numerical models to estimate the fatigue life of pipeline with dents, some of which are developed for plain dents and some for dents associated with mechanical damages. The methodology involves using published fatigue S-N curves from an appropriate design code and accounting for stress concentration in the dents by the use of stress concentration factors (SCF). Some of these researchers include PRCI [25, 32], EPRG [27], API [17] and ASME [3]. PRCI used the API RP2A curve X', EPRG used the DIN 2413 curve, and API used the ASME BPVC Div. 2 curve. For most experimental data, the cycles to failure are recorded and the stress concentration factor is determined by numerical analysis. The stresses in the pipe cannot be directly measured from the experimental data and as such cannot be directly compared with the FE results. Different researchers use different SN curves and the fatigue lives measured with each curve are different. Some SN Curves are very conservative in predicting the fatigue life while some are less conservative in predicting the fatigue life. BMT fleet [5] in a report compared the various curves used in dent assessment. The demonstration was done using the experimental

data from the joint PRCI/DOT full scale experimental project along with a selected sample of experimental results from two of the other experimental programs for which data was available [17,36]. Table 4-1 below summarises the difference between the experimental data from reference [17, 36] and two of the SN curves as illustrated by BMT fleet [5]. Figure 4-1 also shows the plot comparing the experimental data and the curves

Ref	Specimen	Exp'mtl (cycles)	ASME BPVC Div2 (cycles)	DOE-B curve (cycles)
17	3D	89684	82889	87514
	3E	80880	75623	63402
	3F	100943	145906	9887
	5D	62970	89060	195857
	5E	73977	109641	269756
36	UD12A-	31045	78228	393711
	CD24A'-	4687	61801	35506
	UL12A-	15213	171935	644451

Table 4-1 comparison of experimental and estimated fatigue lives for specimens [17,36]

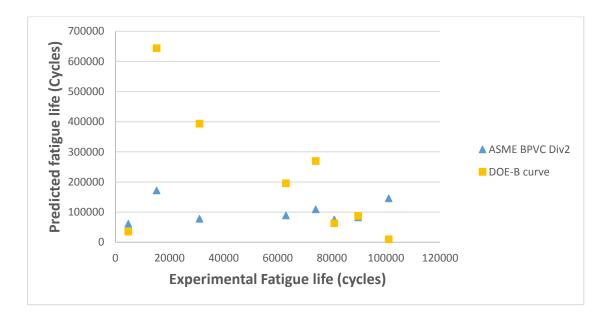


Figure 4-1 comparison of predicted and experimental fatigue lives[17,36]

From figure 4-1, it can be seen that there is a lot of scatter in the results. Some SN curves overestimated the fatigue life while some underestimated it. To validate the FEA results in this study, the strain in the dent was directly compared as it was not possible to directly compare the stresses from the available test data. The test data by Lancaster and Palmer [12] was used for this comparison. In this study, a 100mm diameter pipe with thickness of 1.848mm was dented to a depth of 13% d/D. The strain concentration factor was measured at different levels of pressure at a distance 0.4D along the line of axial symmetry of the dent. The strain concentration factor were computed by dividing the measured strain in the dent by the calculated value of the hoop strain remote from the dent given by the equation below

$$\boldsymbol{\varepsilon}_{\boldsymbol{h}} = \frac{pD}{2Et} \tag{4-2}$$

Where ε_h is the hoop strain remote from the dent, *p* is the pressure, *D* is the external diameter of the pipe, *E* is the young's modulus and *t* is the pipe thickness. A finite element study was done to simulate the experimental procedure and the results were compared with that of experimental data. Table 4-2 shows the comparison between the experimental data and the FE results.

D/t	d/D (%)	σ _y (Mpa)	Pressure(Mpa)	SCF*	SCF*	%
				(exp'mtl)	(FEA)	error
54.1	13	163	0.1	10	8.5	15
			2.1	22	19.6	10.9
			6.6	16	15	6.25

SCF*: Strain concentration factor

Table 4-2 comparison of strain concentration factor

The table above shows a good correlation between the experimental data and the FEA results with a maximum percentage error of 15%

4.5 Validation with analytical solution

Rosenfeld [11] in a bid to develop guidelines that enables pipeline operators to assess the severity of dents on the basis of their fatigue life developed an analytical model for calculating the stress range and the fatigue life of plain dents. This project was primarily designed to investigate the re-rounding behaviour of an unconstrained dent in the pipeline. In the course of the project, an equation was developed to estimate the stress range at the peak of the dent. This mathematical model is comprehensive and takes into account the effect of the initial spring back of the dent after formation and the subsequent rerounding effect on the dent depth to estimate the stress range for any pressure cycle operating on the dent. The equation for calculating the stress range is:

$$\Delta \sigma = \left(\frac{\Delta p_a D}{2t}\right) \left(2 + \frac{6(\Delta d^+ + \Delta d^-)}{t}\right)$$
(4-3)

where Δp_a = applied cyclic pressure range

D = outer diameter

t = wall thickness

 Δd^+ = outward dent displacement

 Δd^{-} = inward dent displacement

The above equation was used to validate the finite element models. Table 4-3 compares the results obtained from the FE models and the analytical equation. It shows some selected models with varying diameter to thickness ratio (D/t), SMYS and dent depth (H_o). All results were recorded at a pressure range of 0-72%SMYS

D/t	σ _y (Mpa)	Ho	Element size(mm)	Δσ(FE)	Δσ(Analytical)	% error
				(Mpa)	(Mpa)[11]	
18.6	692	5.8	3	1004	1051.8	4.5
18.6	448	1.6	3	616	648.5	5
18.5	552	5	3	914	820.2	11.4
25	552	7.5	2.5	801	897.3	10.7
40	317	6.7	2.5	520	587.2	11.5
62	317	1.8	2.5	454	497.0	8.7
96	692	3.9	2	791	850	6.9

Table 4-3 comparison of FE and Analytical[11] results

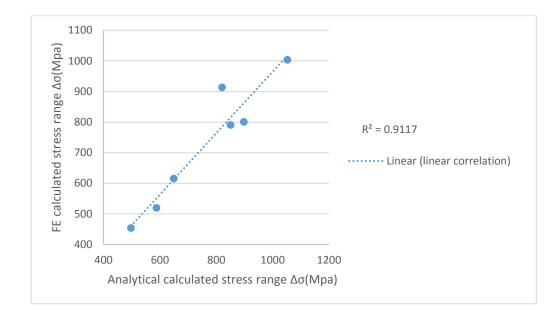


Figure 4-2 linear correlation between FE predicted results and analytical predicted results

From table 4-3, it can be seen that FE results show good correlation with the analytical results with the with the highest percentage error being 11.5%. This shows that the FE models are quite accurate. The element size applied at the dent region to achieve the notch stress is also seen in the table 4-3. Details of the element size and mesh description for all models is seen in section 3.3.4 in chapter 3. Figure 4-2 shows the linear correlation between the FE predicted results and the analytical results, it shows a good correlation with an R-square value of 0.91. This value is an indication of a very good correlation

4.6 Finite element model

The set-up of this analysis is the same as described in chapter 3. A quarter pipe and indenter are modelled taking advantage of the shape of the pipes and indenter. Pipes of different grades and varying D/t ratios are modelled. The pipe grades used are similar to the API 5L seamless line pipe. A sufficient length of the pipe is used to avoid interaction with the boundaries. A 219.07mm diameter dome shaped and a 609.6mm x 304.5mm x 50.8mm bar-shaped indenter is equally used to simulate a circumferential and longitudinal dent. Four different dent depth ranging from 2%d/D to 10%d/D are simulated to investigate the effect of dent geometry. Four different pipe grades(X46, X65, X80 and X100) are analysed to investigate the effect of pipe materials on dent

fatigue. Similarly, eight pipes with a different diameter to thickness ratio D/t ranging from 18-96 are analysed to investigate the effect of pipe geometry as seen in table 3-1. Finally, two ranges of pressure (50% and 72%SMYS) are applied to the pipe to see the effect of pressure range. The material modelling is the same as described in section 3.2.2 in chapter 3. Similarly the elements used is the same as described in section 3.2.3. The meshing procedure and the boundary conditions are the same as described in sectioe in section 3.2.4 and 3.2.5 respectively.

4.6.1 Loading

In a typical offshore and onshore environment, pipelines may be subjected to other loads such as high temperature and external pressure. To simplify the model, such loads are not accounted for and as such are not included in the loading procedure

The loading took the following sequence;

- 1. Displacement is applied on the indenter to create a dent with the depth higher than the required dent depth
- 2. The indenter is removed to allow spring back with the spring back depth being the measured dent depth.
- Internal pressure is applied to the internal surface of the pipe. An initial pressure of 80% MOP is applied, afterwards, a pressure range of between 0 to 50%SMYS and 72%SMYS is applied
- 4. The internal pressure is removed to determine reround depth.

It is assumed that dents are introduced at zero pressure. The required dent depths are the ones measured after spring back. It is difficult to get the exact dent depth after spring back; however, the values measured are as close to the required depth. A pressure range of 0 to 50%SMYS and 0 to 72%SMYS is applied on the internal pipe walls and the SCF is computed at 50% and 72%SMYS pressure ranges. The pressure is then removed to see the residual depth.

It is important to know the type of stress to be recorded as different SN curves use a different type of stresses. The notch stresses recorded in this study are the maximum

principal stresses as used in the DOE B-curve [106] and these stresses can be gotten by following the modelling procedure as described in section 3.3 in chapter 3 and by using the correct element size as shown in table 3-3 and 3-4.

4.6.2 Variables considered

As discussed in the literature review, factors that affect the accurate prediction of stress include pipe geometry, which is presented by the diameter to thickness ratio (D/t), the dent length to external diameter ratio (L/D), and dent depth to pipe diameter ratio (d/D), pipe material and pressure range. These variables are used as input data for an artificial neural network which is discussed later in chapter 6. Table 4-3 shows these variables.

D/t	18.6, 25, 32, 40, 50, 62, 80, 90
Pipe grades	X46, X65, X80, X100
H₀(%)	2, 5, 7, 10
Indenter type	Dome and Bar
Pressure(% SMYS)	50, 72

Table 4-4 variables considered

4.6.3 Parametric study

In order to adequately predict the SCF with an artificial neural network, a parametric data sets of the inputs and output variables are needed. This has led to a parametric study which is conducted on a variety of pipe with different pipe materials, dent shape and dent depths to extract the SCF associated with each dent scenario. The SCFs are extracted by dividing the stress range over the pressure range. The SCF can then be used with DOE-B curve to calculate the fatigue life with equation (4-1).

4.7 Results

4.7.1 Stress locations

The results from this study shows that stress concentration factor is influenced by the pipe geometry, dent geometry, pipe material and pressure range. When the pipes are dented, there is an increase in the stress concentration in the dented areas. The location of the maximum stress is found around the dented region and can either be at rim or root of the dent. The location of the maximum stress is dependent on the length to width ratio of the dent. Figures 4-3 and 4-4 represent a typical dent profile of a Dome and bar indenter model for an X46 pipe grade. This profile was measured at the end of the second load step during the loading sequence. The profile for a 2%, 5%, 7% and 10% dent depth are included in the figures. Figures 4-5 and 4-6 show the location of maximum stress is the likely region of the formation of crack, which can propagate and eventually lead to failure. As cyclic pressure is applied on the pipe, the location of the maximum 1st principal stress is dependent on the pipe geometry, dent geometry and pipe material. However, they are all found at the dent region.

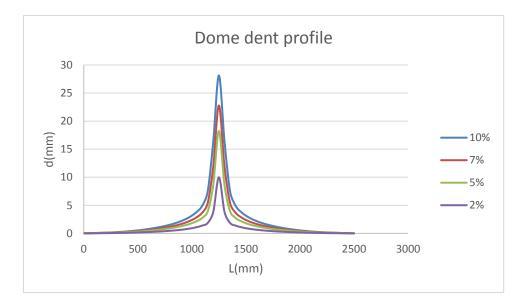


Figure 4-3 Dome dent profile for an X46 pipe grade

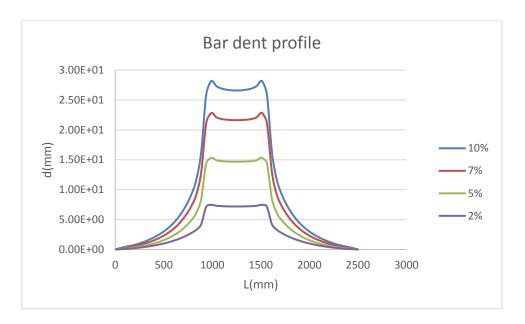


Figure 4-4 Bar dent profile for an X46 pipe grade

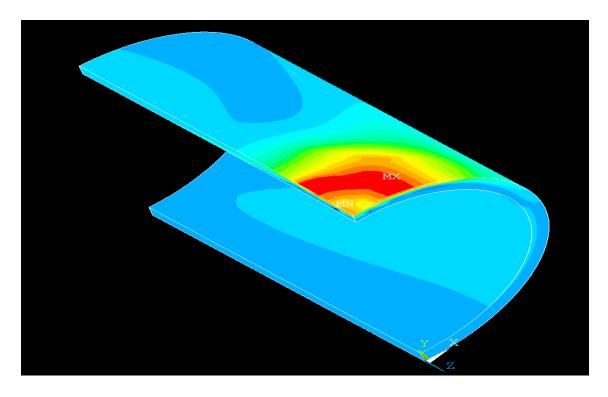


Figure 4-5 maximum stress location for a dome dent

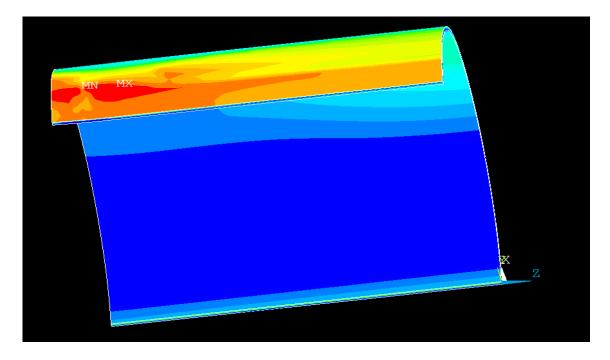
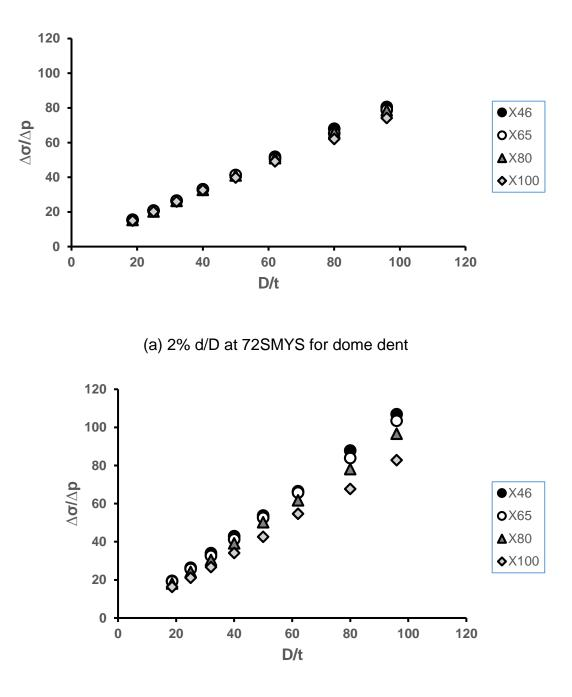


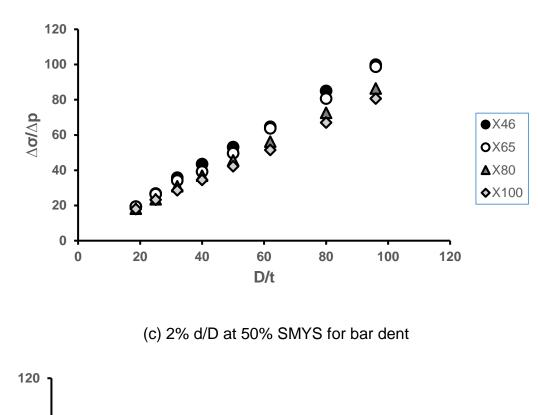
Figure 4-6 Maximum stress location for a bar dent

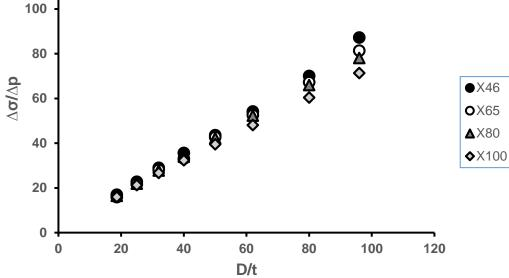
4.7.2 Effect of pipe geometry on SCF

From past literature, the pipe geometry has been seen to influence the stress concentration factor. Results from this study indicate that stress concentration factor increases with increasing diameter to thickness ratio D/t. This, in turn, will give a corresponding decrease in the fatigue life. Both the dome and bar dent show that Stress concentration factor increased as D/t increased. Figure 4-6 below shows the effect of pipe geometry for a 2% dome and bar indenter models for all pipe grades. It can be seen that the SCF appears to increase in a linear manner for both the bar and dome models for all pipe grades. The SCFs are plotted for both the 50% and 72%SMYS pressure range. Appendix C.1.1 and C.1.2 also shows the effect of pipe geometry on SCF on the other dent depths and they all show similar pattern.



(b) 2%d/D at 50% SMYS for dome dent





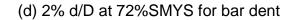


Figure 4-7 Effect of pipe geometry and pipe grade on SCF for a 2% dome (a,b) and bar (c,d) indenter models

4.7.3 Effect of pipe grade on SCF

Results from this study show that the material grade in terms of the specified minimum yield stress 'SMYS' can influence the fatigue life of a pipe with dents. Results show that pipes with higher material strengths have higher notch stresses compared to the lower pipe grades. This can be seen in table 4-3 in section 4.5. However, the ratio of the stress range over the pressure range $\Delta\sigma/\Delta p$ appears higher in the lower pipe grades compared to the higher pipe grades as shown figure 4-7. This appears to be true for other dent depth as seen in appendix C.1.1 and C.1.2. This effect could be attributed to the fact that the operating pressure is a function of the pipe's yield strength, diameter and thickness. Pipes with higher strength have higher operating pressure magnitude. When pipes with higher material strengths are pressurised, there is increased rerounding due to the increased pressure magnitude. As a consequence, the dent depth is reduced thereby reducing its susceptibility to higher stress concentration. Observations from the results show that the difference in ratio($\Delta\sigma/\Delta p$) between pipe grades are smaller for pipes with smaller D/t. However, the difference in ratio between pipes grades increases as D/t increases further. It can also be seen from figure 4-7 that the difference is more for 50%SMYS pressure range compared to the 72% SMYS range.

4.7.4 Effect of dent geometry on SCF

The results from this study also show that longitudinal dents exhibit higher SCF compared to a circumferential dent. Figure 4-8 shows plots for both longitudinal and circumferential dents for an 18.6 D/t ratio and X46 pipe grade. The SCFs are plotted against the dent depth. These plots show that SCF is higher in the longitudinal dent of same dent depth. From the result, it is also clear that dent with higher dent depth exhibits higher stress concentration factor. Other pipe grades and D/t show similar pattern.

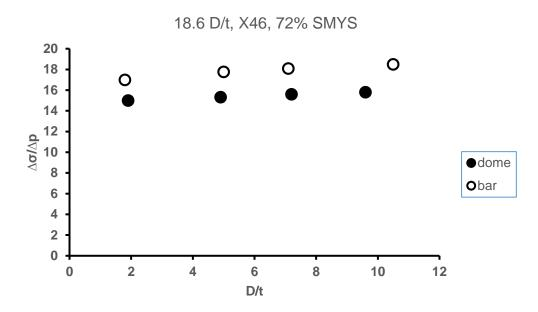


Figure 4-8 Effect of dent geometry

4.7.5 Effect of mean internal pressure

The result shows that internal pressure range can affect stress concentration. An internal pressure range of up to 50% and 72% SMYS is applied to the pipe. Results from this study indicate that SCF is higher in the 50% SMYS pressure range compared to the 72% SMYS pressure range. This is so because, as internal pressure is applied to the pipe wall, the dent begins to reround. As internal pressure is applied further, the dent depth is reduced accordingly, which leads to less stress concentration around the dent region. Figures 4-9 and 4-10 show the effects of pressure range for a 2% dent depth with X46 material for dome and bar dent.

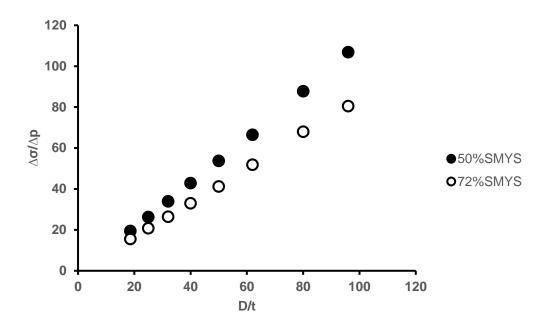


Figure 4-9 Effect of pressure range for a 2% d/D, X46 dome dent

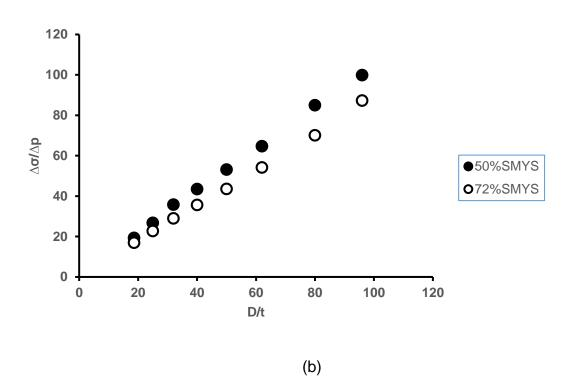


Figure 4-10 Effect of pressure range for a 2% d/D, X46 bar dent

4.8 Summary of results and conclusions

As part of a study to develop an algorithm for the evaluation of dent severity and fatigue, this study extracts stress concentration factor (SCF) from dome and bar dents under cyclic loading. A parametric range of industry pipes is analysed under various conditions to see its effect on dent severity. Result from this study has shown that

- Pipes with higher material strength exhibit higher notch stresses compared to pipes with lower material strength. However, due to the effect of the operating pressure, the ratio of the stress range to the pressure range(Δσ/Δp) appears lower for pipes with higher material strength. The results also show that the difference in SCF between pipe grades are smaller for pipes with smaller D/t. However, the difference in SCF between pipes grades increases as D/t increases further. It can also be seen from the result that the difference is more for 50%SMYS pressure range compared to the 72% SMYS range.
- Stress concentration increases with increasing pipe D/t ratio
- Bar dents show higher stress concentration compared to dome dents. It is also clear from the result that dent with higher dent depth exhibit higher stress concentration factor.
- SCF is higher in the 50% SMYS pressure range compared to the 72% SMYS pressure range. This is so because, as internal pressure is applied to the pipe wall, the dent begins to reround. As internal pressure is applied further, the dent depth reduces thereby reducing the stress concentration around the dent region

The results were validated with experimental and analytical solutions and they both show good correlation. This shows that the FE models are quite accurate and can be confidently used to develop the ANN models. The parametric dataset from the FEA study is used to train an artificial neural network using the parameters as input data to predict the SCF.

CHAPTER 5

STRAIN-BASED ASSESSMENT OF PLAIN DENTS

5.1 Introduction

Over the years, dent depth was used by various codes to determine dent severity. These codes include ASME 2006, DNV 2007, EPRG. Recent studies have however shown that dent depth alone is not sufficient enough to determine the severity of dents. The local strain concentration in the pipe has been found to be a better predictor of dent severity. As a result, ASME introduced a strain based assessment in its 2004 version of the ASME B31.8 code. This code also provides a formula for calculating the total strain. This code accepts dent of any depth as long as the associated strain level does not exceed 6%. The ASME code only considers the dent geometric properties. However, just like the stress approach, there is another parameter that may influence the strain in the pipeline. This parameter is the pipe grade . This study will investigate these parameters and how they influence the prediction of strain in the pipeline. The objectives of this chapter include

- Improving the understanding of strain distribution in pipeline with dents
- Identifying the most important parameters which influence the strain in dents
- Creating database for development of an ANN-based formula in chapter 6 using the above parameters

The purpose of this chapter is to create an alternative method to the ASME B31.8 formula for the strain-based assessment. The ANN-formula include the effect of pipe grades as opposed to the ASME formula that only considers the geometric properties of the pipe and dent. The ANN-based formula provides a more comprehensive method for calculating the maximum strain as it looks into all the parameters considered by ASME and also looking at an additional parameter not considered by ASME. The proposed procedure for calculating strain in dent is discussed in chapter 7.

5.2 Current method for estimating strain in pipeline

Strain act on both the longitudinal and circumferential axis of a pipe and each axis have two types of strain acting on them. They include the bending and membrane strain. According to the ASME B31.8 document [19], the maximum strain in dent is estimated by first evaluating each strain component separately then assuming each component occur coincidentally at the dent apex, the components are combined to give the total strain. The membrane strain is constant throughout the pipe wall but the circumferential strain varies through the pipe wall about the neutral axis. The bending strain in the circumferential direction (ϵ_1) and the bending and membrane strains in the longitudinal direction (ϵ_2 and ϵ_3) are shown in the equations 5-1, 5-2 and 5-3

$$\varepsilon_1 = \left(\frac{t}{2}\right) \left(\frac{1}{R_0} - \frac{1}{R_1}\right) \tag{5-1}$$

$$\varepsilon_2 = -\left(\frac{t}{2}\right) \left(\frac{1}{R_2}\right) \tag{5-2}$$

$$\varepsilon_3 = \left(\frac{1}{2}\right) \left(\frac{d}{L}\right)^2 \tag{5-3}$$

Where t, d and L are the wall thickness, dent depth and dent length in the longitudinal direction respectively; R_0 is the radius of curvature of the undeformed pipe surface (equal to half of the nominal pipe outside diameter): R_1 and R_2 are radii of curvature measured in the transverse and longitudinal planes through the dent. This is depicted in figure 5-1.

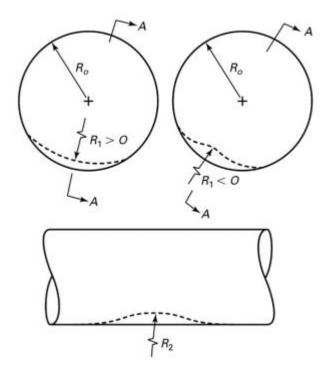


Figure 5-1 Dent geometry [21]

The total combined strain at the inside and outside pipe surface according to ASME B31.8 respectively is given by equation 5-4 and 5-5 respectively

$$\varepsilon_i = \left[\varepsilon_1^2 - \varepsilon_1(\varepsilon_2 + \varepsilon_3) + (\varepsilon_2 + \varepsilon_3)^2\right]^{\frac{1}{2}}$$
(5-4)

$$\varepsilon_o = [\varepsilon_1^2 - \varepsilon_1(-\varepsilon_2 + \varepsilon_3) + (-\varepsilon_2 + \varepsilon_3)^2]^{\frac{1}{2}}$$
 (5-5)

In the equation above, it is assumed that the strain combines at the dent apex and therefore is the location for the maximum strain. The overall strain is given by

$$\varepsilon_{max} = Max\{\varepsilon_i, \varepsilon_o\}$$
(5-6)

The ASME B31.8 document provides a method for calculating the membrane strain in the longitudinal direction and assumes that the membrane strain in the circumferential direction is negligible.

Noronha Jr et al [21], however, demonstrated that the ASME B31.8 [19] equations were derived considering incorrect plane strain assumptions and therefore their use can lead to inaccurate results. They came up with new equations to calculate the combined strain considering the plain strain state which are :

$$\varepsilon_{i} = \frac{2}{3} [\varepsilon_{1}^{2} - \varepsilon_{1}(\varepsilon_{2} + \varepsilon_{3}) + (\varepsilon_{2} + \varepsilon_{3})^{2}]^{\frac{1}{2}}$$
(5-7)

$$\varepsilon_{o} = \frac{2}{3} [\varepsilon_{1}^{2} - \varepsilon_{1}(-\varepsilon_{2} + \varepsilon_{3}) + (-\varepsilon_{2} + \varepsilon_{3})^{2}]^{\frac{1}{2}}$$
(5-8)

It can be observed that the equations are similar to that of the ASME equations except for the fact that they are preceded by the constant (2/3). They argued that in the derivation of the equations, the assumption that the radial strains are negligible is questionable since it means that at the dent region, the pipe wall is subjected to plane strain state, which is not true. They further went ahead to develop equations for the combined strain considering the radial components with the remit that strains in this region are mainly in the plastic range where the incompressibility condition may be applied. The modified equations considering the radial components are as follows

$$\varepsilon_i = \frac{2}{\sqrt{3}} \sqrt{\varepsilon_1^2 + \varepsilon_1 (\varepsilon_2 + \varepsilon_3) + (\varepsilon_2 + \varepsilon_3)^2}$$
(5-9)

$$\varepsilon_o = \frac{2}{\sqrt{3}} \sqrt{\varepsilon_1^2 - \varepsilon_1 (-\varepsilon_2 + \varepsilon_3) + (-\varepsilon_2 + \varepsilon_3)^2}$$
(5-10)

They compared the results from these equations to that of a finite element study and the results were in close agreement as opposed to the ASME equation which under predicted the strain

5.3 Finite Element Model

Similar to the SN approach, a finite element model is used to investigate the effect of parameters like dent geometry, pipe geometry and pipe grade on the strain distribution in dented pipeline.

The model used is similar to the one used for the SN approach. It uses a non-linear elastic-plastic finite element analysis for the study. The geometry creation is the same as described in section 3.2.1 in chapter 3. A quarter model of both the pipe and indenter are modelled taking advantage of the symmetry of the pipe and indenter. The material modelling is also the same as described in section 3.2.2. Four different pipe grades are used to determine the effect of pipe material on the strain distribution in the pipeline. 8 different pipes with varying diameter to thickness ratio D/t as seen in table 3-1 in chapter 3. Two types of indenter (Dome and bar) are used to simulate circumferential and longitudinal dents respectively. The element used and the meshing procedure are the same as described in section 3.2.3 and 3.2.4 respectively. The same element size as described in table 3-3 and 3-3 is used to achieve the notch strain. Similarly, the boundary conditions are the same as described in section 3.2.5.

5.3.1 Loading

The loading took the following sequence

- The pipe is indented at zero pressure to a depth higher than the expected dent depth. This is done because the pipe is expected to experience some spring back and the spring back depth is the measured dent depth
- 2. The indenter is then removed to allow spring back in the pipe

It is important to note that the dent depth considered for this assessment is the dent depth after spring back and can be viewed as a construction dent. However an ANNbased formula is given in chapter 6 that gives the relationship between spring back depth and reround depth considering various parameters.

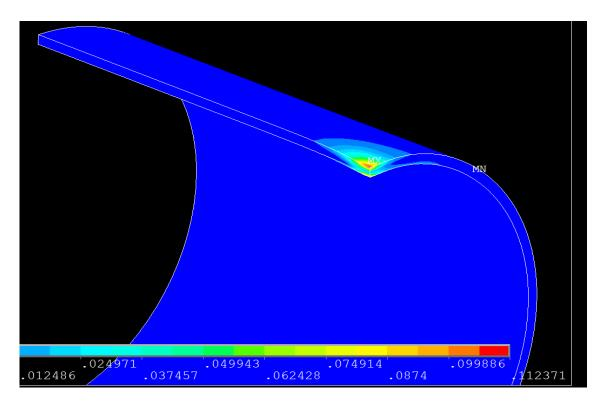
5.3.2 Parametric study

A parametric study is conducted to evaluate the effect of the various parameters including, dent geometry, pipe geometry and pipe grade that might affect the strain prediction in the pipe. As discussed earlier, the current method for assessing strain as

proposed by ASME only considers the geometric properties of the pipe. This study aims to consider the other parameters that might influence the strain in the pipeline. In order to this, 8 different pipes with D/t ranging between 18.5 to 96 are modelled to study the effect of pipe geometry, 4 different dent depths are considered to study the effect of dent geometry on the strains. Similarly, 4 different pipe grades are used to study the effect of pipe material. The table showing these variables is seen in table 4-1 in chapter 4. The parametric data set obtained from this study is eventually used to train an artificial neural network ANN to predict the strain in the pipeline.

5.4 Effect of important variables on strain

As discussed earlier, two components of strain act in a pipeline; the circumferential and longitudinal strain. The total strain in the pipeline is a combination of the two strains. Circumferential, longitudinal. The location of the maximum strain is found at the dent apex for both the dome and bar indenter model as seen in figure 5-2 and 5-3 respectively. The maximum strains recorded are obtained during spring back at zero pressure The strain values extracted from the FEA study are the equivalent Von Mises strain. Table 5-1 and 5-2 shows the total strain recorded at spring back for the dome and bar indenter models respectively. From the results, it is seen that the various parameters affect the strain as is discussed below






Figure 5-2 Location of maximum strain after spring back for dome indenter

Figure 5-3 Location of maximum strain after spring back for a bar indenter

D/t	X46		6 X65		X80		X100	
	d/D (%) ¹	Dome	d/D(%) ¹	Dome	d/D(%) ¹	Dome	d/D(%)1	Dome
		ε _t		ε _t		ε _t		٤t
18.6	1.9	0.099	1.6	0.087	2.3	0.118	1.9	0.099
25	1.8	0.1	2	0.11	1.6	0.098	1.8	0.1
32	2.2	0.123	1.8	0.11	2.2	0.13	2.2	0.123
40	1.7	0.11	1.6	0.1	2.2	0.13	1.7	0.11
50	1.8	0.104	1.6	0.098	2.3	0.115	1.8	0.104

r	1	1	1		1		1	
62	1.8	0.091	2.5	0.086	2.2	0.092	1.8	0.091
80	2.2	0.069	2.3	0.067	2.6	0.067	2.2	0.069
96	1.9	0.05	2.1	0.049	2.6	0.051	1.9	0.05
18.6	4.9	0.15	4.5	0.15	5	0.16	4.9	0.15
25	5.7	0.186	4.6	0.16	5.4	0.2	5.7	0.186
32	4.3	0.158	4.6	0.147	5	0.18	4.3	0.158
40	5.3	0.14	4.6	0.13	5.1	0.156	5.3	0.14
50	4.4	0.112	4.7	0.104	5.5	0.118	4.4	0.112
62	5	0.091	4.8	0.087	5.8	0.092	5	0.091
80	4.6	0.069	5.5	0.065	5.5	0.066	4.6	0.069
96	4.9	0.049	5.6	0.048	5.6	0.05	4.9	0.049
18.6	7.2	0.185	7	0.18	7.8	0.198	7.2	0.185
25	6.9	0.19	7.3	0.17	7.5	0.21	6.9	0.19
32	6	0.165	6.6	0.15	7.2	0.18	6	0.165
40	6.7	0.14	6.9	0.129	7.4	0.155	6.7	0.14
50	7	0.109	6.6	0.103	7.7	0.117	7	0.109
62	6.9	0.086	6.9	0.083	7.7	0.091	6.9	0.086
80	7	0.064	7	0.063	7.5	0.066	7	0.064
96	7	0.049	7.6	0.049	7.7	0.05	7	0.049
18.6	9.6	0.196	9.1	0.19	10.2	0.21	9.6	0.196
25	9.5	0.19	10.1	0.17	10.8	0.21	9.5	0.19
32	9.1	0.165	9.9	0.15	10.5	0.18	9.1	0.165
40	10.3	0.14	9.6	0.13	10.5	0.157	10.3	0.14
50	9.4	0.109	9.9	0.1	10.8	0.118	9.4	0.109
62	9.7	0.085	10.5	0.082	10.6	0.091	9.7	0.085

80	9.8	0.065	10	0.06	10.6	0.066	9.8	0.065
96	9.9	0.049	10.8	0.049	11.3	0.057	9.9	0.049

¹ Measured dent depth after spring back

Table 5-1 Total strain measured at spring back for dome indenter models

D/t	X4	6	X6	5	X8	0	X10	00
	d/D (%)1	Bar	d/D(%)1	Bar	d/D(%)1	Bar	d/D(%)1	Bar
		ε _t		ε _t		ε _t		ε _t
18.6	1.8	0.13	1.9	0.13	1.9	0.15	1.5	0.13
25	1.9	0.095	1.9	0.094	1.8	0.1	1.7	0.095
32	2.1	0.069	1.9	0.069	2	0.077	1.8	0.069
40	2.1	0.049	1.9	0.051	1.9	0.054	2	0.052
50	1.9	0.037	1.8	0.04	1.9	0.04	1.9	0.04
62	2.2	0.034	1.9	0.036	2.1	0.03	1.8	0.032
80	1.6	0.025	2.1	0.029	2.1	0.028	1.6	0.024
96	1.8	0.024	2.4	0.024	1.9	0.023	1.5	0.019
18.6	5	0.245	4.7	0.208	5.3	0.27	4.6	0.024
25	4.8	0.157	4.7	0.145	5	0.175	5	0.16
32	5.1	0.11	4.8	0.104	5	0.117	5.3	0.109
40	5.3	0.077	4.8	0.072	4.9	0.075	5.3	0.068
50	4.8	0.054	4.7	0.05	5.4	0.054	5.1	0.05
62	5.1	0.041	5.3	0.047	6	0.062	4.5	0.045
80	4.6	0.031	5.3	0.05	5.6	0.067	4.6	0.05
96	5.1	0.036	5.2	0.047	5.9	0.062	4.4	0.046
18.6	7.1	0.27	6.5	0.22	7.3	0.029	7.1	0.0275

-			1	1	1	1	1	
25	7.4	0.178	6.7	0.159	7	0.188	7.2	0.175
32	7.4	0.12	6.2	0.11	6.9	0.123	7.1	0.11
40	7.3	0.081	7	0.076	7.5	0.08	7	0.072
50	6.3	0.057	7.2	0.072	7.8	0.094	7	0.084
62	7.3	0.056	6.8	0.061	7.3	0.07	6.3	0.064
80	6.3	0.049	7.7	0.084	6.7	0.085	6.3	0.082
96	6.8	0.05	7.5	0.067	7.6	0.076	7.3	0.068
18.6	10.5	0.029	9.8	0.24	9.5	0.31	10	0.29
25	9.6	0.18	10.2	0.167	9.7	0.19	10.2	0.19
32	10.1	0.13	10.6	0.14	9.9	0.16	10.4	0.167
40	10.6	0.103	8.7	0.086	10.6	0.13	10.2	0.129
50	11.4	0.11	9.1	0.097	11	0.136	9.7	0.118
62	9.6	0.076	9.8	0.09	11.2	0.122	10.3	0.11
80	10.5	0.106	10	0.11	10.6	0.13	9	0.114
96	11	0.076	11	0.08	11.4	0.09	10.5	0.084

¹ Measured dent depth after spring back

Table 5-2 Total strain measured at spring back for bar indenter models

5.4.1 Effect of pipe geometry on strain

Pipe geometry is one of the parameters that influence the strain concentration in the pipeline. From the result, it is seen that the circumferential, longitudinal and total strain reduces as the diameter to thickness ratio (D/t) of the pipe increases. Figure 5-4 and 5-5 below represents a graph showing the effect of the diameter to thickness ratio (D/t) of the pipe on strain for a dome and bar indenter model respectively. It shows the result of a 5% dent depth for an equivalent pipe grade. From Figure 5-4, it is seen that the circumferential strain is higher than the longitudinal strain and decreases as the D/t increases. However, figure 5-5 shows the opposite with the longitudinal strain higher than the circumferential strain A plot of other dent depths can be seen in appendix D

and they all show similar trend. From this results, one can conclude that circumferential dents have a higher strain in the circumferential direction and the longitudinal dents have a higher strain in the longitudinal direction compared to the circumferential direction. A particular observation from the results shows that the difference between the circumferential and longitudinal strain is higher in circumferential dent compared to that of the longitudinal dent.

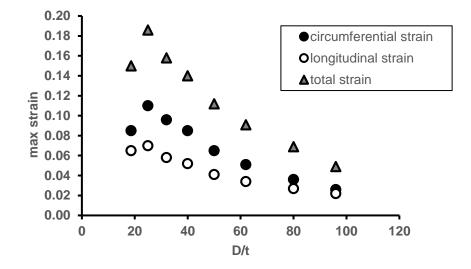


Figure 5-4 Effect of pipe geometry on strain for a 5% dome dent for X46 pipe grade

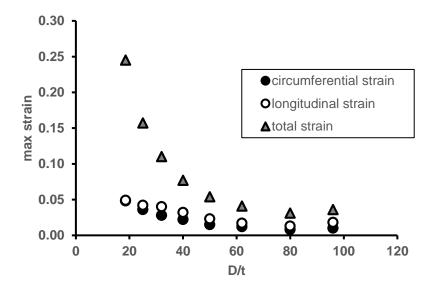


Figure 5-5 Effect of pipe geometry on strain for a 5% bar dent for X46 pipe grade

5.4.2 Effect of dent geometry on strain

The dent orientation and dent depths are some of the parameters that affect the strains in the pipeline. This section investigates how these parameters influence the strain distribution. The result from the study has shown that the total strain in a dent is higher in a longitudinal dent compared to a circumferential dent. Figure 5-6 shows a graph of strain versus the dent depth for both the longitudinal and circumferential dent for an 18.5 D/t. It clearly shows the longitudinal dent at the top of the graph indicating higher strain. Similarly, an increase in dent depth gives a corresponding increase in the strain for both dent models. The dent geometry also determines the location of the maximum strain. Though the maximum strain is situated at the apex of the dent depth as seen in figure 5-2 and 5-3, the location of the strains are different for each dent type. The maximum strain is located at the bottom of the dent and is centralised for a dome dent, however, the bar dent has the maximum strain located at the far end of the dent.

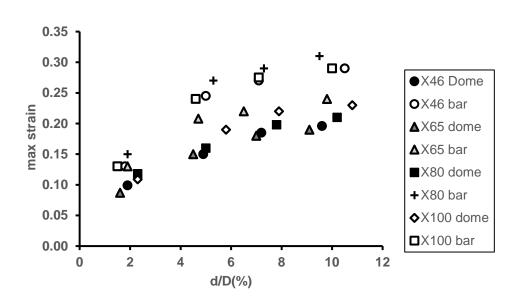


Figure 5-6 Effect of dent geometry on strain for an 18.6 D/t for all dent depths and pipe grades

5.4.3 Effect of pipe grades on strains

As discussed earlier in the chapter, the ASME method for evaluating strains in dent only considers the geometric properties of the pipe dent. Studies have shown that other parameters like pipe grades can influence the strain prediction in the pipe. This study investigates the effect of the pipe grades on the magnitude and distribution of the strains in the pipeline. Figure 5-7 and 5-8 below shows a plot of the strain versus the D/t for a 10% dent depth for the four different pipe grades. Figure 5-7 represents plots for the dome indenter and figure 5-8 represents plots for the bar indenter. From figure 5-7, a noticeable difference is seen in the strain magnitude up until a D/t of 50. Though it does not follow a definite pattern, the higher pipe grades appear to have higher strain. As the D/t increases further, the difference in the strain are quite small. Other dent depth appears to follow the same pattern for the dome dent as seen in appendix D.2. Figure 5-8, however, doesn't follow a particular pattern. Some of the dent depths as shown in appendix D.2 shows a minimal difference in the strain for all pipe grades. One of the parameters that might cause the irregular pattern observed here is the dent depth, the measured dent for each pipe grades are different, and the dent depth has been observed to be a critical factor in influencing the strain.

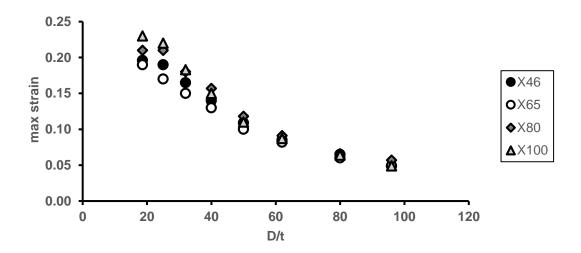


Figure 5-7 Effect of pipe grade on strain for a 10% dome dent

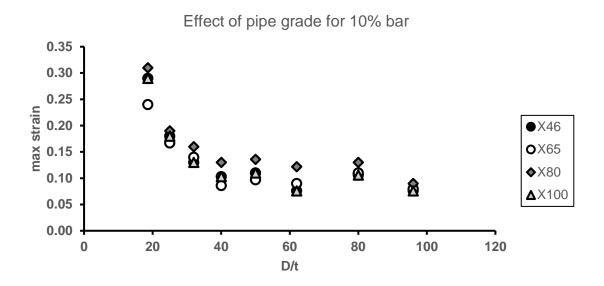


Figure 5-8 Effect of pipe grade on strain for a 10% bar dent

5.4.4 Comparison between ASME B31.8 , Modified ASME [21] and FEA predicted strain

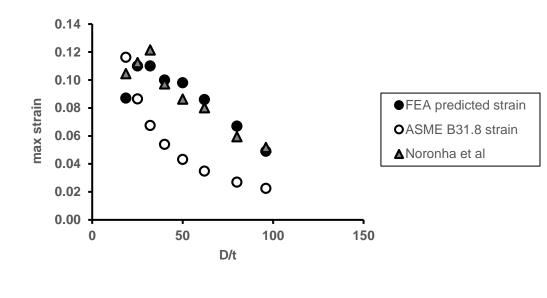
This section compares the total strain predicted using the ASME equation, Noronha et al [21] and the predicted FEA strain. To do the comparison, the strain data extracted from the X65 grade models are used, the dent depth of 2%, 5%, 7% and 10% for all diameter to thickness ratios (D/t) are compared. Table 5-3 below compares the total strain at the outer surface of the pipe between the FEA predicted strain, the ASME predicted strain and Noronha et al[21] using the equations as described in equations 5-5 and 5-10 respectively. The dome indenter model is used to do the comparison. Figure 5-9 also shows the graph of FEA predicted strain versus ASME predicted strain and Noronha et al predicted strain.

D/t	Diameter (mm)	Thickness (mm)	Measured dent depth	FEA predicted	ASME predicted strain[19]		Noronha et al [21]	
			(%)	strain	Strain value	% error	Strain value	% error
18.6	323.62	17.399	1.6	0.087	0.12	33.58	0.10	16.82

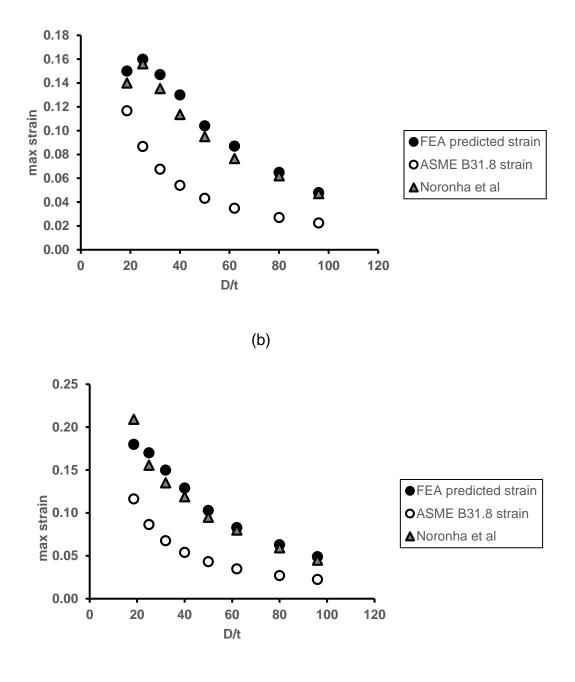
	-	-	-	-	-			
25	323.62	12.944	2	0.11	0.09	21.35	0.11	2.20
32	323.62	10.1131	1.8	0.11	0.07	38.62	0.12	9.49
40	323.62	8.0905	1.6	0.1	0.05	46.01	0.10	2.90
50	323.62	6.4724	1.6	0.098	0.04	55.93	0.09	13.46
62	323.62	5.2196	2.5	0.086	0.03	59.48	0.08	7.31
80	323.62	4.04525	2.3	0.067	0.03	59.70	0.06	12.79
96	323.62	3.371	2.1	0.049	0.02	54.09	0.05	5.29
18.6	323.62	17.399	4.5	0.15	0.12	22.22	0.14	7.15
25	323.62	12.944	4.6	0.16	0.09	45.79	0.16	2.48
32	323.62	10.1131	4.6	0.147	0.07	53.97	0.14	8.63
40	323.62	8.0905	4.6	0.13	0.05	58.41	0.11	14.51
50	323.62	6.4724	4.7	0.104	0.04	58.43	0.10	9.35
62	323.62	5.2196	4.8	0.087	0.03	59.93	0.08	13.44
80	323.62	4.04525	5.5	0.065	0.03	58.42	0.06	4.57
96	323.62	3.371	5.6	0.048	0.02	53.09	0.05	1.51
18.6	323.62	17.399	7	0.18	0.12	35.41	0.21	13.98
25	323.62	12.944	7.3	0.17	0.09	49.12	0.16	9.18
32	323.62	10.1131	6.6	0.15	0.07	54.96	0.14	11.00
40	323.62	8.0905	6.9	0.129	0.05	58.09	0.12	8.46
50	323.62	6.4724	6.6	0.103	0.04	58.03	0.10	8.29
62	323.62	5.2196	6.9	0.083	0.03	57.98	0.08	3.48
80	323.62	4.04525	7	0.063	0.03	57.10	0.06	5.94
96	323.62	3.371	7.6	0.049	0.02	54.01	0.05	8.72
18.6	323.62	17.399	9.1	0.19	0.12	38.86	0.21	9.14
25	323.62	12.944	10.1	0.17	0.09	49.14	0.16	9.22

32	323.62	10.1131	9.9	0.15	0.07	54.96	0.13	16.87
40	323.62	8.0905	9.6	0.13	0.05	58.43	0.11	14.54
50	323.62	6.4724	9.9	0.1	0.04	56.75	0.10	5.10
62	323.62	5.2196	10.5	0.082	0.03	57.45	0.08	2.18
80	323.62	4.04525	10	0.06	0.03	54.93	0.06	5.65
96	323.62	3.371	10.8	0.049	0.02	33.58	0.05	8.66

Table 5-3 Comparison of FEA predicted strain, ASME predicted strain[19] and Noronha et al strain[21] for a dome model X65 pipe grade



(a)



(c)

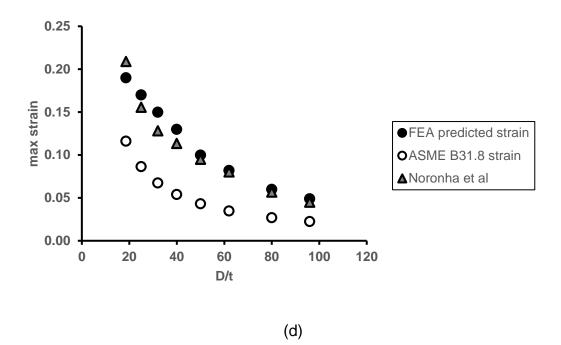


Figure 5-9 Comparison of FEA predicted strain, ASME predicted strain[19] and Noronha et al strain[21] for a 2%(a), 5%(b), 7%(c) and 10%(d) dent depth

From the results, it can be observed that all methods follow a similar pattern, however, the ASME formula under-predicted the strain. The conservation in the ASME result could be due to the fact that the ASME formula only considers the geometric properties of the pipe and also does not consider the radial components of the strain. The formula proposed by Noronha et al [21] however shows a very good correlation with the FE results. This calls for a revision of the ASME B31.8 document. The notch strain is achieved by following the modelling procedure as described in chapter 3. The element size that was used to achieve the notch strain is seen in table 3-3 and 3-4

5.5 Summary of results and conclusion

The results above have shown how various parameters like pipe geometry, dent geometry and pipe material can affect the total strain in the dent. These parameters are very important in predicting the total strain. From the discussions presented above, the below conclusions can be drawn

1. Circumferential strains are higher in circumferential dents compared to longitudinal strains and reduce as the diameter to thickness ratio increases

- 2. Longitudinal strains are higher in longitudinal dent compared to circumferential strains and reduce as D/t increases
- 3. The difference between the circumferential and longitudinal strain is higher in circumferential dent compared to that of the longitudinal dent.
- 4. The total strain in a dent is higher in a longitudinal dent compared to a circumferential dent
- 5. As the dent depth increases, there is a corresponding increase in the strain for both dent models
- 6. Pipes with higher material grades exhibits higher strain and the difference in strain level gets smaller as the Diameter to thickness (D/t) increases
- The ASME and the FEA predicted strain shows similarity in patterns in regards to how the parameters affect the strain, however, the ASME equation underpredicted the strain
- 8. The proposed formula by Noronha el al[21] gave a good correlation to the FEA results
- 9. ASME needs to revise equation to consider the radial components of the strain and also consider plane strain state

The objective of this chapter is to study the effect of these parameters on the strain prediction. The data extracted from the FEA study is eventually used to train an artificial neural network (ANN) in chapter 6 to be able to predict the maximum strain level in the pipeline. The ANN-based formula will present a more comprehensive method for evaluating the total strain in the dent as it includes the effect of pipe grade which was not considered in the ASME equation.

CHAPTER 6

ARTIFICIAL NEURAL NETWORK APPLICATION FOR PREDICTING REROUNDING, SCF AND STRAIN IN DENTED PIPELINE

6.1 Introduction

Artificial neural network is a method than can be used to predict data through learning. It derives its origin from the human nervous system which consist of a large parallel interconnection of a large number of neuron. These neurons are interconnected in a very complex way between each other to create a network. The artificial neural network mimics a small part of the human brain to perform some specific task such as data classification or pattern recognition through a learning process.

An artificial neural network consists of a set of neurons or processing element (PE) that are connected by links of certain numeric weights. Each neuron has

- a set of input links from other neurons
- a set of output links from other neurons
- a current activation function
- an activation function to compute the activation level in the next time step

A typical neuron is seen in figure 2-7 in the literature review. From the figure $x_1, x_2...x_n$ are the inputs, w1j, w2j....wnj are the weights. The total weighted input is the sum of the input activation multiplied by their respective weights as shown by equation 6-1

$$G = \sum_{i=0} W_{ij} x_i \tag{6-1}$$

A typical neural network architecture will consist of an input layer, one or more hidden layer, and an output layer. The input layer represents the information that is being fed into the system. The hidden layer is dictated by the activities of the input units and the weights between the input and hidden layer. The output layer relies on the action of the hidden layer and weights between the input and output layer.

For this study, only one hidden layer is used because its efficiency is enough for this application.

The number of neurons in the input layer is equal to the number of input variables, similarly, the number of output layer is equal to the number of output variables. The accuracy of the model is determined by the number of neurons in the hidden layer. The relationship between the input x_j and output y_p of a single perceptron is given by the expression below

$$y_p = f\left(\sum_{j=1}^N w_p^j x_j + b_p\right)$$
(6-2)

Where w_p^j are the weights, b_p is a constant usually referred to as bias and f() is the activation function [6]. The number of weights and biases to be determined depends on the network architecture itself. It can be determined by the equation (6-3).

$$(n_i x n_h) + (n_h x n_o) + (n_h + n_o)$$
 (6-3)

Where n_i is the number of inputs, n_h is the number of processing elements in the hidden layer and n_o is the number of output.

There are several algorithms that can be used to train a neural network. Some of them include back-propagation, genetic algorithm, and particle swam optimisation. For this study, the back propagation algorithm is used as it is the fastest and the most common technique. It also gives insight on how the weights and biases can affect the behaviour of the network.

Suppose we have an input layer X and an output layer Y with the transpose of the vector of the input variables is $\mathbf{X}^T = (x_1, x_2, x_3, ..., x_n)$ and the transpose of the output variable as $\mathbf{Y}^T = (y_1, y_2, y_3, ..., y_l)$. The mathematical expression between the input and output is given by equation (6-4).

$$\mathbf{Y} = f \left\{ W_2^T \mathbf{x} \begin{bmatrix} I \\ f \left(W_1 \mathbf{x} \left< \frac{I}{X} \right) \end{bmatrix} \right\}$$
(6-4)

Where I is a unit one by one unit matrix and the expressions of matrices W_1 and W_2^T are

$$W1 = \begin{bmatrix} b_1 & wih_1^1 & wih_1^2 & \cdots & wih_1^n \\ \vdots & \vdots & \ddots & \vdots \\ b_m & wih_m^1 & wih_m^2 & \cdots & wih_m^n \end{bmatrix}$$
(6-5)

$$W_{2}^{T} = \begin{bmatrix} c_{1} & who_{1}^{1} & who_{1}^{2} & \cdots & who_{1}^{m} \\ \vdots & \vdots & \ddots & \vdots \\ c_{L} & who_{L}^{1} & who_{L}^{2} & \cdots & who_{L}^{m} \end{bmatrix}$$
(6-6)

The behaviour of an ANN greatly depends on the activation function, weights, and biases. There are different types of activation functions. The most common ones are the logistic sigmoid and the hyperbolic tangent transfer functions. Both functions are compared to determine the one that best predicts the SCF. The expressions for both the logsig and hyperbolic tangent functions are given below

$$Logsig=Y=\frac{1}{1+e^{-x}}$$
 (6-7)

Hyperbolic tangent=
$$Y = \frac{e^x - e^{-x}}{e^x + e^{-x}}$$
 (6-8)

In this Study, ANN is used to predict the total rerounding, stress concentration factor and the maximum strain in the dent. A commercial software MATLAB by MATHWORKS is used to develop the model. The ANN architecture constitute of an input layer with 4 input variable for the strain and rerounding model and 5 input variables for the SCF models. It consist of one hidden layer and one output layer with one output variable. The performance of the network is measured by alternating the number of neurons in the hidden layer, the transfer functions, and the weights. The ranges of the input variables are seen in table 6-1.

	D/t		d/D		L/D σy P _n		P _{mean}	P _{mean}		
	Dome	Bar	Dome	Bar	Dome	Bar	Dome	Bar	Dome	Bar
Minimum	18.6	18.6	1.3	1.5	0.2163	2.9046	317	317	3.55	3.55
Maximum	96	96	11.3	11.4	3.6154	6.1183	690	690	48.07	48.07

Table 6-1 input variable ranges for ANN models

6.2 Constitutive ANN model for rerounding prediction

In this study, artificial neural network is used is to predict the reround depth of a dent in a pipeline. Two separate models are developed to predict the dome dents and bar dents. There are several training algorithms that can be used to train the data. It is difficult to determine the training algorithm that will be fastest for a given problem. The speed is dependent on many factors such as the number of data points in the training set, the complexity of the problem, the number of weights and biases, error goals and whether or not the network is being used for pattern recognition or regression. For this study, the Levenberg-Marquardt function is used as it the most common training function and has been proven to give good fits. The network will have one hidden layer as this is sufficient enough to perform the analysis. However, different number of processing elements are varied to determine the one that gives the best performance with minimal errors. The two transfer functions (logarithmic sigmoid and hyperbolic tangent) is also varied to determine the one that gives the best performance. The input and the output variables vary within a wide range and it is common practice to normalise the data to linearly transform these sets into a similar range of variability. For this study a non-linear nominalisation of both the input and output data is done and this has been shown to improve the ANN training stability and consequently a higher degree of accuracy. Higher and lower bounds of normalisations are dictated by saturation limits of the activation functions: [0, 1] for sigmoidal and [-1, 1] for tangential hyperbolic functions. For some applications where extrapolation outside the boundaries of the input data could be a requirement, input/output data normalisation within a closer range of [0.2, 0.8] or [0.3, 0.7] is recommended [48]. The formula used to normalise the data to a range of [D,R] is given below

$$X_{normalised} = ax + b \tag{6-9}$$

$$a = \frac{D-R}{x_{max} - x_{min}} \tag{6-10}$$

$$b = D - ax_{max} \tag{6-11}$$

Where x_{max} and x_{min} are the maximum and minimum values of the variable. In this study, D = 0.95 and R= 0.05.

6.2.1 ANN Architecture for dome model

The model architecture consist of three (3) layers; the input, hidden and output layers as seen in figure 6-1 below. The input layer consist of four variables which include the diameter to thickness ratio of the pipe (D/t) representing the pipe geometric property, dent depth after spring back (%d/D) and Length to diameter ratio (L/D) representing the dent geometric properties. The 4th input variable the yield strength of the pipe representing the pipe material property. It is assumed that the pipe is pressurised up to the maximum allowable operating pressure(MAOP). The hidden layer consist of 10 processing elements and the output represents the predicted reround depth. This model also makes use of the tansig activation function. This model is chosen because

it gave the best overall performance with minimal errors. Before this model was chosen several analysis was done by varying the number of processing elements in the hidden layer and also varying the activation functions. The data used for the analysis are the normalised data generated from the parametric study done using FEA. The generated dataset are fed into the network to train it. The table below shows the comparison in performance between the different number of processing elements and the activation functions. It shows the mean squared error, Root mean square error, Coefficient of variation and the R-squared value.

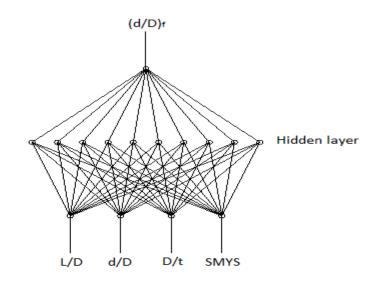


Figure 6-1 Network architecture for a dome rerounding

No of PEs		Logsi	g		Tansig			
	MSE	RMSE	COV (%)	R square	MSE	RMSE	COV	R square
5	0.000227	0.0181	5.2	0.99	0.000237	0.0178	5	0.9710
10	0.0000888	0.0164	4.6	0.99	0.0000972	0.0146	4.1	0.99
15	0.0000187	00203	9.5	0.97	0.0000374	0.215	6.0	0.98

Table 6-2 Comparison of the performances for varying processing elements and activation functions for a dome reround depth

The performances of each network is shown in table 6-2. From the table, it can be seen that the network architecture that gave the best performance is the network with 10 processing elements and a tansig activation function. This network gave the minimal error with a coefficient of variation 4.1 %. The linear correlation between ANN predicted reround depth and the FEA reround depth is seen in figure 6-2 below with an R-square value of 0.99. A good correlation is seen in the graph with a sum of square error of 0.0270.

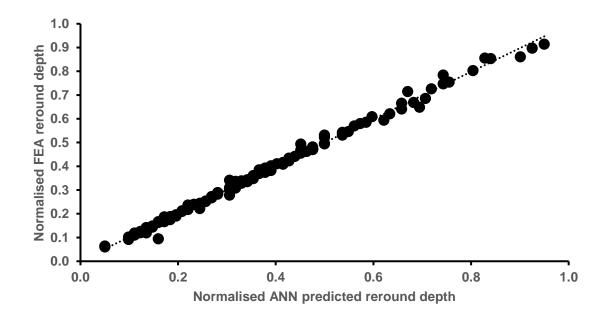


Figure 6-2 Graph of ANN predicted dome reround depth versus FEA predicted depth

As discussed earlier, the performance of the network is dependent on weights and bias values, the number of processing element, the activation function and the training algorithm, the weight and bias matrices of the network that gave the best performance are seen in the set of equations below

	г—0.51279	1.514	1.2128	–1.4739	
	-0.95193	1.6421	-0.60832	-1.4918	
	1.5826	0.078602	0.18563	1.9112	
	1.5492	1.325	-1.4138	0.20881	
\\/	-0.70308	0.35891	-1.5832	1.7517	(0.40)
v v 1 —	0.75434	-1.5207	-1.602	0.86623	(6-12)
	-0.41945	-2.0519	1.2213	0.56599	
	1.7727	-0.49457	-0.025636	1.6764	
	1.0944	1.0124	-1.263	1.5428	
	L _1.227	1.2006	-0.018417	1.8029	

$$W_2^T = \begin{bmatrix} -0.71276\\ 0.52149\\ 0.16063\\ 0.69917\\ 0.0395\\ -0.02922\\ 0.43003\\ -0.38837\\ -0.0027195\\ 0.57202 \end{bmatrix}$$
(6-13)

$$B_{1} = \begin{bmatrix} 2.4896\\ 1.9363\\ -1.3831\\ -0.82986\\ 0.27662\\ 0.27662\\ 0.27662\\ -0.82986\\ 1.3831\\ 1.9363\\ -2.4896 \end{bmatrix}$$
(6-14)

B₂=[0] (6-15)

Where W_1 is is the weight matrix from the input to the hidden layer, W_2^T is the transposed weight matrix from hidden layer to output, B1 is the bias matrix from the input to hidden layer and B2 is the bias value from hidden layer to output. The mathematical relationship between the inputs and the output is seen in equation 6-4

6.2.2 ANN Architecture for bar model

Similar to the dome model, the network consist of 3 layers, the input, hidden and the output layer. The input layer consist of the four input variables, which include the diameter to thickness ratio (D/t), the length to diameter ratio (L/D), the dent depth %d/D and the yield stress (σ y). The input value ranges are seen in table 6-1 above .The output layer is the final dent depth after pressure. The network is equally trained by varying the number of processing elements (PE) and the transfer function. The Lavenberg-Marquardt training algorithm is also used for this analysis. After running the analysis, the model that gives the best performance is the model with 15 hidden processing elements and the tansig activation function. A table showing the performance of each analysis is shown below. Figure 6-3 below represent the network architecture for the bar model which shows the 4 input variable, 15 hidden processing element and the output

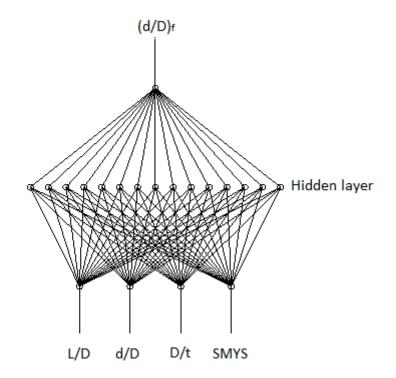
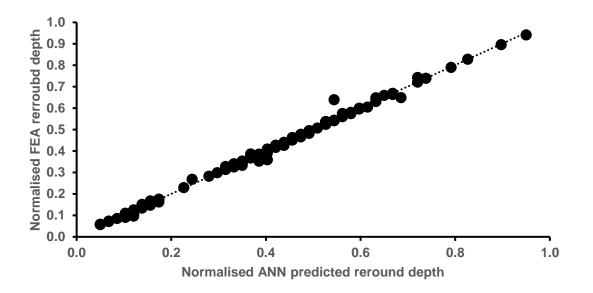


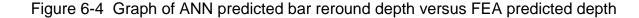
Figure 6-3 Network architecture for a bar rerounding

No of PEs	Logsig				Tansig			
	MSE	RMSE	COV (%)	R square	MSE	RMSE	COV	R square
5	0.0000943	0.0144	3.7	0.99	0.000107	0.0159	4.1	0.99
10	0.0000409	0.0253	6.5	0.98	0.0000217	0.0146	3.7	0.99
15	0.0000237	0.0157	4.0	0.99	0.00000501	0.0124	3.2	0.99

Table 6-3 Comparison of the performances for varying processing elements and activation functions for a bar reround depth

From table 6-3, it can be seen that the network that gives the best performance is the network with 15 hidden processing elements with Tansig activation function. The network has a mean square error value of 5.01E-06 and a coefficient of variation of 3.2. The linear regression between the predicted values and actual gives a good fit as shown below with R-square value of 0.99.





From Table 6-3, it can be seen that the logsig transfer function equally gives a very good performance with low coefficient of variation. However, the aim is to select the network with the best performance, hence, the reason why the logsig function is

chosen. The matrix equation of the weights and bias values that gave the best person is seen below. The equation governing the inputs and the output is seen in equation 6-4.

	[1.7477	-1.51	0.45195	-1.4326	
	-0.49476	-1.9224	1.4499	-1.2445	
	-2.131	1.6495	-0.57256	-0.031926	
	-1.0876	-2.1164	-0.59595	1.2545	
	-0.36429	1.7115	1.9475	0.85818	
	0.39473	0.95808	-1.9228	1.6793	(6-16)
W1=	-1.0952	-0.052464	1.774	1.8005	
	0.61102	0.46654	2.4555	-0.98528	
	1.1858	-1.4749	1.6628	1.1158	
	-1.3316	-0.19693	-1.9204	-1.4461	
	-1.3198	1.5975	-0.82145	-1.6194	
	-1.5524	0.35738	-1.2571	1.8636	
	-1.9496	0.22738	1.9335	0.00024136	
	-0.45562	-1.6126	-2.1837	-0.12063	
	L0.046921	-0.06629	1.3209	2.4165	

$$W_2^T = \begin{bmatrix} 0.14162\\ 0.15167\\ 0.46332\\ 0.39378\\ 0.098895\\ -0.40872\\ -0.33523\\ 0.49822\\ -0.60754\\ -0.013017\\ -0.42805\\ 0.61702\\ 0.27417\\ 0.00060793\\ -0.037 \end{bmatrix}$$

(6-17)

$$\mathsf{B1} = \begin{bmatrix} -2.7552\\ 2.3616\\ 1.968\\ 1.5744\\ 1.1808\\ -0.7872\\ 0.3936\\ 0\\ 0\\ 0\\ 0\\ 0.3936\\ -0.7872\\ -1.1808\\ -1.5744\\ -1.968\\ -2.3616\\ 2.7552 \end{bmatrix}$$
(6-18)

B₂=[0] (6-19)

6.3 Comparison between Experimental, FEA and ANN result

Figure 6-5 show a comparison between experimental result [17], FEA results and ANN predicted results. Selected input variables of a dome model from the experimental data are simulated in the ANN network to predict the rerounding depth. The predicted values shows a good correlation with the experimental results. This shows the level of accuracy of the ANN-based method and can be confidently applied to predict the rerounding depth

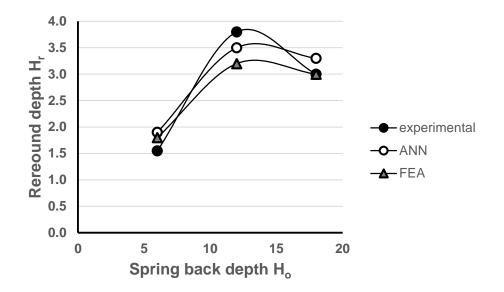


Figure 6-5 Graph of ANN predicted bar reround depth versus FEA predicted de

6.4 Constitutive ANN model for SCF prediction

In this study, ANN is used to predict the SCF associated with each dent scenario. Two separate ANN models are created to predict the SCF associated with longitudinal and circumferential dents respectively. Similar to the reround models, this study will make use of a single hidden layer with varying processing elements as this is sufficient enough to give the required performance. The Lavenberg-Marquardt training algorithm is also used in this study to train the network. The two common activation functions are investigated to see which one gives the best performance. As discussed earlier, the effect of parameters such as dent geometry, pipe geometry, pipe material and pressure range are studied. These parameters represent the input parameters in the network and the SCF represents the output. The individual parameters include D/t and L/D ratio for the dent geometry, D/t ratio for the pipe geometry, or pipe specified minimum yield stress (SMYS) and P_{mean} representing the effect of mean pressure. The data for these parameters are extracted from FE results from the parametric study.

These data are divided into 3 subsets, one for training the network, the second for testing and the last set of data are used for validation. For this study, 70% of the data are used for training, 15% for testing and 15% for validation.

6.4.1 ANN Architecture for dome model

The ANN architecture constitute of an input layer with 5 input variable, one hidden layer and one output layer with one output variable. The input variables include the diameter to thickness ratio (D/t), length to diameter ratio (L/D), dent depth after spring back (%d/D), the yield stress (σ y) and the mean pressure (P_{mean}). The output represents the predicted SCF. The performance of the network is measured by alternating the number of neurons in the hidden layer varies between 5 and 15. Both the logsig and tansig functions are also compared to see the one that gives the best performance. The performance of the network is measured by the mean squared error (MSE) and the coefficient of variation between the predicted and actual output. The input ranges used are seen in table 6-1. Figure 6-6 shows the network architecture dome model. Both the input and output variables are normalised as seen in equation 6.9. The network that gives the best performance is the network with 5 processing elements in the hidden layer and a logsig activation function. Table 6-4 shows the performance of each network.

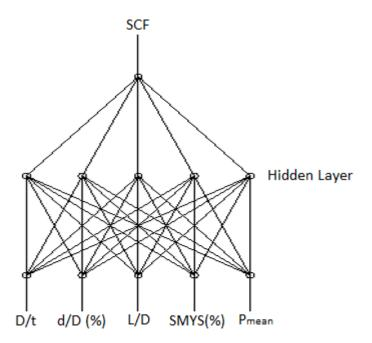


Figure 6-6 Network architecture for predicting SCF in a dome dent

No of PEs	Logsig			Tansig			
	MSE	COV (%)	R square	MSE	COV (%)	R square	
5	0.0000985	4.7	0.99	0.000128	6.8	0.96	
10	0.0000687	4.9	0.99	0.0000786	5.4	0.98	
15	0.0000574	5.7	0.98	0.0000552	5.3	0.98	

Table 6-4 Comparison of the performances for varying processing elements and activation functions for a dome SCF

The table above shows the performance of each network. The logsig activation function gave better performance with the best network having 5 hidden processing elements with the lowest coefficient of variation of 4.7. Figure 6-7 shows the linear regression graph of the ANN predicted SCF and the FEA predicted SCF

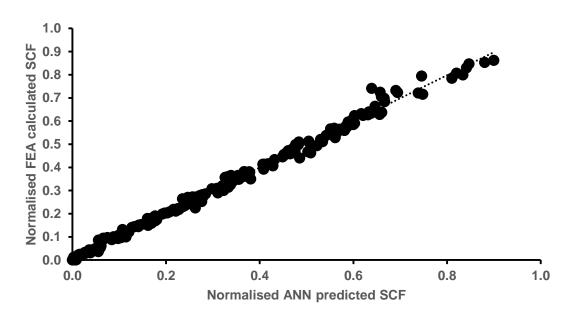


Figure 6-7 Graph of ANN predicted SCF versus FEA predicted SCF for dome dent

The linear regression gives a good fit with an R-square value of 0.99. The weights and bias matrix equations for this network is given below and the mathematical expression

between the input and output is given in equation 6-4 where W_1 is is the weight matrix from the input to the hidden layer, W_2^T is the transposed weight matrix from hidden layer to output, B_1 is the bias matrix from the input to hidden layer and B_2 is the bias value from hidden layer to output.

$$W_{1} = \begin{bmatrix} 1.6689 & -2.1342 & -1.8156 & -1.899 & 0.82586 \\ 1.9343 & -1.0558 & 2.2431 & -0.37294 & -2.2131 \\ -1.7942 & 0.2255 & 2.199 & 1.9997 & 1.6793 \\ 1.9745 & 2.1853 & -0.069854 & 1.3957 & 2.073 \\ 0.67914 & 2.3854 & 1.5407 & 2.3577 & 0.91709 \end{bmatrix}$$
(6-20)

$$w_2^T = [1.3903 \ 1.3115 \ -0.58134 \ 0.83866 \ -1.7737]$$
 (6-21)

$$B1 = \begin{bmatrix} 3.8632 \\ -1.9316 \\ 0 \\ 1.9316 \\ -3.8632 \end{bmatrix}$$
(6-22)

$$B_2 = [-0.59271]$$
(6-23)

6.4.2 ANN Architecture for bar model

The network for the bar model share similar architecture and settings as the dome model. After training the networks, the network that gives the best performance is the network with 5 processing elements and a logsig transfer function. The network architecture is the same as the dome model as seen in figure 6-6. Table 6-5 below also show the performance of each network.

No of PEs	Logsig			Tansig			
	MSE	COV (%)	R square	MSE	COV (%)	R square	
5	0.0000886	3.5	0.99	0.000985	12.4	0.94	
10	0.0000925	5.3	0.98	0.000745	9.85	0.96	
15	0.0000798	5.6	0.98	0.000521	7.7	0.97	

Table 6-5 Comparison of the performances for varying processing elements and activation functions for a bar SCF

From the table above the logsig function gave better performance compared to the tansig function. This network has a mean squared error value of 8.86E-05. The linear regression is also plotted below and it gives a good fit with an R-square value of 0.99 and a coefficient of variation of 3.5%

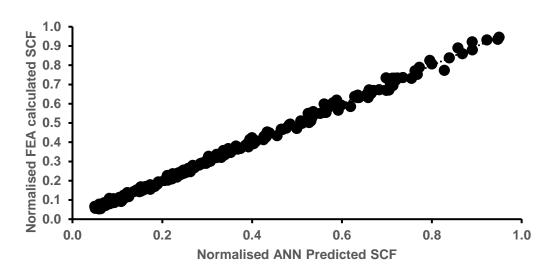


Figure 6-8 linear regression graph for ANN predicted SCF versus FEA predicted SCF for bar dent

The values of the weight and biases of the network are seen in the equations below where equation 6-24 is the weight matrix from the input to the hidden layer, equation 6-25 is the transposed weight matrix from hidden layer to output, equation 6-26 is the bias matrix from the input to hidden layer and equation 6-27 is the bias value from hidden layer to output. The mathematical expression between the input and output is given in equation 6-4.

$$W_{1} = \begin{bmatrix} 0.94276 & 0.49931 & -0.33592 & 1.6789 & 3.2947 \\ -2.2601 & 2.552 & 0.31962 & -1.0121 & 1.4756 \\ 2.4692 & 1.2598 & -1.3487 & -2.1102 & 0.98426 \\ 1.8301 & 2.0653 & 1.5172 & -0.14883 & -2.233 \\ -1.5154 & -0.47222 & 0.027508 & -0.97318 & -3.3853 \end{bmatrix}$$
(6-24)

$$w_2^T = [0.2339 - 0.77856 1.7176 1.8798 - 0.83406]$$
 (6-25)

$$B1 = \begin{bmatrix} -3.8632\\ 1.9316\\ 0\\ 1.9316\\ -3.8632 \end{bmatrix}$$
(6-26)

6.5 Constitutive ANN model for Strain prediction

One of the objectives of this study is to review the existing method for calculating strains in the pipe. Previous chapter has shown how the ASME B31.8 code underpredicts the total strain in the pipe. This study uses artificial neural network to predict the total strain in the pipe. Data from finite element study is used to train the network. The network has 3 layers (input, hidden and output layer). The input layer consist of the 4 input variable (D/t, L/D,d/D and σ y), the hidden layer varies different number of processing elements and the output predicts the maximum strain after spring back. The network share similar attributes as mentioned in previous models.

6.5.1 ANN Architecture for dome model

The network consist of 3 layers with the input layer consisting of the four input variable. 6 networks are trained with varying processing elements and transfer functions. The network that gives best performance is the network with 10 processing elements in the hidden layer and uses the logsig activation function. The table showing the performance of each network is seen below. The network architecture for the chosen model is seen below. The figure shows the four input variables D/t, L/D, d/D and SMYS. The dent depth used is the dent depth after spring back. The middle layer which is the hidden layer shows the 10 processing elements and the output layer shows the predicted maximum strain.

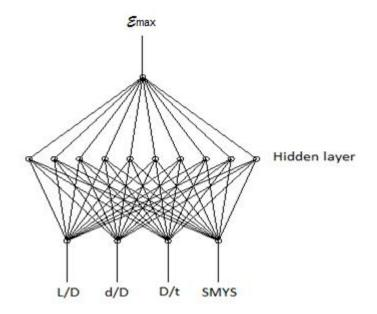


Figure 6-9 Network architecture for predicting strain in dome dent

No of		Log	sig		Tansig			
PEs								
	MSE	RMSE	COV	R	MSE	RMSE	COV	R
			(%)	square			(%)	square
5	2.19E-5	0.0167	14.3	0.9	1.33E-4	0.0157	13.5	0.9

10	7.44E-6	0.0057	4.9	0.99	1.0E-4	0.0213	18	0.8
15	1.76E-5	0.0132	11.3	0.93	1.1E-5	0.0131	11	0.93

Table 6-6 Comparison of the performances for varying processing elements and activation functions for a dome dent

From the table 6-6, it is seen that the tansig function gave better performance for 5 processing elements in the hidden layer. For 10 processing elements, the logsig gave the best performance which is the overall best performance of all the network. As the processing elements increased to 15, the tansig function gave a slightly better performance. This network chosen has a mean squared error value of 7.44 E-6. The linear regression is also plotted below. The regression is shown to give a good fit with an R-square value of 0.99 and a coefficient of variation of 4.9%.

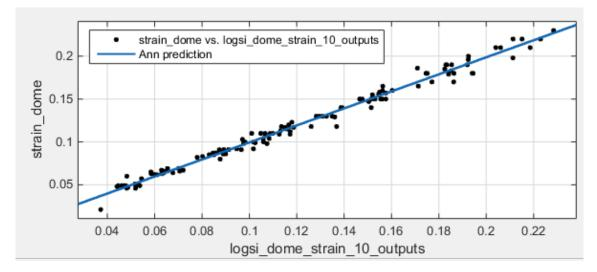


Figure 6-10 linear regression graph for ANN predicted Strain versus FEA predicted Strain for dome dent

The values of the weight and biases of the network are seen in the equations below. The mathematical expression between the input and output is given in equation 6-4. From the equations below, W_1 is is the weight matrix from the input to the hidden layer, W_2^T is the transposed weight matrix from hidden layer to output, B_1 is the bias matrix from the input to hidden layer and B_2 is the bias value from hidden layer to output.

$$W_{1} = \begin{bmatrix} -1.2742 & 4.1782 & 4.9577 & 0.83736 \\ 1.2959 & -1.815 & -1.5486 & -4.8245 \\ 0.32557 & 4.0402 & -5.9636 & -0.14593 \\ 2.0322 & -1.1188 & -3.3968 & -5.0411 \\ 0.35635 & 0.38461 & 0.89538 & 0.39628 \\ 1.5228 & -0.2715 & -4.1469 & -1.1585 \\ -4.1396 & 10.5104 & -6.4896 & -1.3508 \\ 4.0038 & -6.55377 & 9.6739 & -2.0073 \\ 4.1277 & -4.1606 & 7.054 & -1.0131 \\ -12.0869 & 4.8778 & -6.8317 & 1.4395 \end{bmatrix}$$
(6-28)

$$W_2^T = \begin{bmatrix} 1.625 \\ -3.5264 \\ 3.63 \\ 3.3811 \\ -4.2908 \\ -1.5609 \\ 0.46118 \\ -3.1732 \\ 10.163 \\ 10.3806 \end{bmatrix}$$
(6-29)

$$B1 = \begin{bmatrix} 7.7983\\ 0.17913\\ -10.6615\\ 0.11379\\ 0.2713\\ 0.14576\\ -5.1871\\ 9.9569\\ 9.8298\\ -19.4016 \end{bmatrix}$$
(6-30)

6.5.2 ANN Architecture for bar model

The network shares similar characteristic and settings as described in section 6.4.1. Table 6-6 below shows the performance of each network. The network with the best performance is the network with 15 processing elements in the hidden layer and a logsig activation function. The network architecture of the chosen model is given below

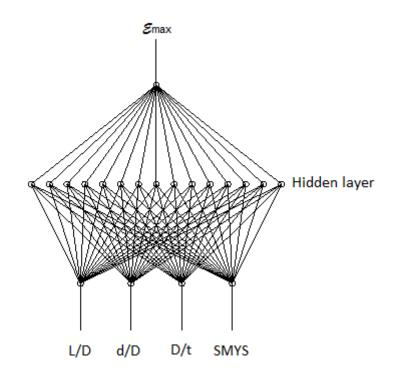


Figure 6-11 Network architecture for predicting strain in bar dent

No of PEs		Log	sig		Tansig			
	MSE	RMSE	COV (%)	R square	MSE	RMSE	COV (%)	R square
5	5.82E-5	0.0116	11.2	0.97	1.05E-5	0.0104	10	0.97
10	2.56E-5	0.0101	9.7	0.97	1.03E-5	0.0104	10	0.97
15	5.64E-6	0.0091	8.8	0.98	1.41E-5	0.0121	11.7	0.97

Table 6-7 Comparison of the performances for varying processing elements and activation functions for a bar dent

From table 6-7, it is seen that the tansig function gave a better performance for 5 and 10 processing elements. However, as the processing elements increased further, the logsig function gave better performance. The network with the overall best performance has 15 processing element and logsig activation function. The means squared error of this network is 5.64×10^{-6} . The linear regression of the ANN predicted strain and the FE predicted strain is seen in figure 6-12.

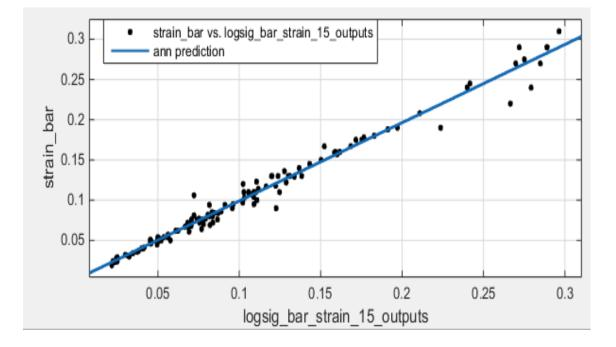


Figure 6-12 linear regression graph for ANN predicted Strain versus FEA predicted Strain for bar dent

The regression above shows a good with an R-square value of 0.98 and coefficient of variation of 8.8%. The values of the weight and biases of the network are seen in the equations below. The mathematical expression between the inputs and output is given in equation 6-4.

W1=	$\begin{bmatrix} 4.2981 \\ -2.0227 \\ 2.5933 \\ -6.3702 \\ 3.1061 \\ 4.0088 \\ 0.1094 \\ 1.8014 \\ 2.0231 \\ 5.11 \\ 1.2648 \\ -7.2374 \\ 3.8764 \\ 1.015 \\ 6.0544 \end{bmatrix}$	$\begin{array}{c} -1.9781\\ -1.9545\\ 3.4971\\ -0.11286\\ -1.3944\\ 2.6785\\ 1.9516\\ 3.7107\\ -1.6587\\ 3.7729\\ 2.8214\\ -0.90969\\ 1.6143\\ 0.9976\\ -0.49504\end{array}$	$\begin{array}{r} -0.76656\\ -3.8026\\ -5.2272\\ 3.9084\\ 3.2589\\ 1.2342\\ 0.97041\\ 3.6772\\ -8.8934\\ 0.71017\\ 0.26868\\ -0.68872\\ 3.335\\ -4.6561\\ 0.16135\end{array}$	$\begin{array}{r} -2.8241 \\ 4.166 \\ 0.65328 \\ 0.24412 \\ -2.6161 \\ -0.67948 \\ 5.7258 \\ 1.0424 \\ 1.8008 \\ 2.1614 \\ 4.3462 \\ -4.1578 \\ 1.4222 \\ -1.96 \\ -0.98605 \end{array}$
-----	--	--	---	--

$$W_2^T = \begin{bmatrix} 0.33821\\ 1.7417\\ 0.19724\\ 0.54557\\ -0.098531\\ 0.012167\\ 1.0903\\ 0.26616\\ -1.0953\\ -1.2505\\ 0.81836\\ 0.92209\\ 0.35059\\ 2.7291\\ -5.793 \end{bmatrix}$$
(6-33)

(6-32)

$$B1 = \begin{bmatrix} -6.7108 \\ -1.2191 \\ 1.9344 \\ 2.1239 \\ 4.9549 \\ -0.53593 \\ 1.2506 \\ -0.91194 \\ 0.64421 \\ 0.643 \\ -5.0216 \\ -8.1726 \\ -2.1728 \\ -5.4958 \\ 4.4971 \end{bmatrix}$$
(6-34)

$$B_2 = [-1.4414]$$
 (6-35)

6.6 Summary and conclusion

This chapter uses artificial neural network to predict the final dent depth (reround depth) after pressurisation and the stress concentration factor in the dent. It is also used predict the maximum strain in pipeline dents. The rationale behind this is to develop a means of predicting the reround depth, SCF and strain without having to run expensive experimental program and extensive finite element analysis. The parameters that affect the rerounding, SCF and maximum strain as discussed in chapter 3, 4 and 5 respectively are used to train the ANN to be able to predict the reround depth, SCF and strain. Two separate models are trained to predict dome and bar dents respectively for each result. The networks have one hidden layer as this is sufficient enough to perform the analysis. Different number of processing elements are used for each result to determine the network that best give a good fit with minimal errors. The Levenberg-Marquardt function is used as it is the most common training function and has be proven to give good fits. The two transfer functions (logarithmic sigmoid and hyperbolic tangent) is also investigated to determine the one that gives the best fit. Each network has a model architecture consisting of three (3) layers; the input, hidden and output layers. The input layer consist of four variables which include the diameter to thickness ratio of the pipe (D/t) representing the pipe geometric

property, dent depth (%d/D) and Length to diameter ratio (L/D) representing the dent geometric properties. The 4th input variable is the yield strength of the pipe representing the pipe material property. The hidden layer has a variable number of processing elements ranging between 5 and 15. The numbers are alternated with the two different transfer functions to see the model that gives the best performance. The output predicts the reround dent depth, SCF and strain after spring back. From the results the following can be concluded:

- For the dome model rerounding result, the network architecture that gave the best performance is the network with 10 processing elements and a tansig activation function. The network gave the minimal error with a coefficient of variation(COV) 4.1 %. The ANN predicted reround depth showed a good correlation with the FEA reround depth with an R-square value of 0.99.
- For the bar model rerounding result, the network that gives the best performance is the network with 15 hidden processing elements with tansig activation function. The network has a mean square error value of 5.01E-06 and a COV of 3.2%.
- 3. For the dome model SCF result, the logsig activation function gave better performance with the best network having 5 hidden processing elements and coefficient of variation (COV) of 4.7
- 4. For the Bar model SCF result, the network that has the best performance is the network with 5 processing elements and a logsig transfer function. This network has a mean squared error value of 8.86E-05. The linear regression gives good fit with an R-square value of 0.99 and a coefficient of variation of 3.5%
- 5. For the dome model strain result, the logsig function gave the best performance with 10 processing elements and a COV of 4.9%
- 6. For the bar model strain result, the network with the overall best performance has 15 processing element and logsig activation function. and a COV of 8.8%.

Altogether, the ANN-based method have shown a good degree of reliability with low coefficient of variation for all models. These low coefficient of variation increases the confidence in the use of the ANN-based formula

CHAPTER 7

PROPOSED PROCEDURE FOR DENT ASSESSMENT

Previous chapters have the described past and current methods for evaluating dent severity. It described the strain-based assessment and the fatigue assessment. The strain-based assessment was proposed by ASME B31.8 and equations 5-4 and 5-5 was given in order to find the total strain in the dent. Fatigue assessment, however, has been done by various researchers to calculate the fatigue life of pipelines with dent. This is done by extracting SCF from experimental data or finite element analysis and using it with an SN curve in order to determine the fatigue life. Experiments are expensive and finite element analysis are time consuming. This chapter proposes the use of the artificial neural network for both strain based assessment and fatigue assessment. This method eliminates the process of having to run an expensive experimental program or running an extensive finite element study in order to calculate the SCF used in fatigue assessment and strain used in strain based assessment.

The application of ANN is new and unique in dent assessment. Apart from the fact that it will save time and money, it has a very good accuracy in predicting the SCF and maximum strain. What makes the ANN application unique is its ability to learn. Unlike other methods such as curve fitting, ANN studies patterns and trends through the data provided. The accuracy of the ANN depends on the number of training data. A wider range of data is recommended when using ANN. The more the training data, the more the accuracy of the predicted results. The ANN application in dent assessment is easy and straightforward. All that is required is the need to know the values of the input parameters. Once the input parameters are known and inputted into the ANN model, it predicts the results with good accuracy

A large data base of SCFs was generated from a prior finite element study which analysed the effect of various parameters on the fatigue life of pipeline with dents. A wider range of pipe grades, pipe geometry, dent geometry and pressure range was analysed in order to give the large database of SCFs. This was then used to train the ANN in order to predict the SCF. Similarly, ANN is used to predict the maximum strain in the pipe. It also considers the effective various parameters on the prediction of strain. The ANN is also used to predict the rerounding depth after pressurisation. The strain assessment includes the effect of pipe grade which was not included in the ASME B31.8 code. A flow chart showing this procedure is seen in figure 7-1 and each component of the flow chart is further explained below

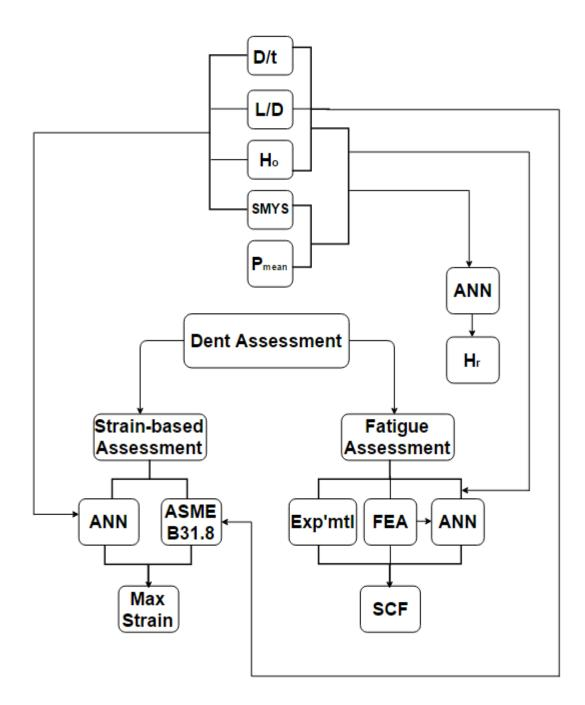


Figure 7-1 Flow chart for Dent assessment

In previous chapters, the various parameters that influence the fatigue and maximum strain was discussed , the parameters include, dent geometry, pipe geometry, pipe grade and mean pressure. The dent geometry factor is represented as the dent depth (H_0) and the ratio of the dent length to the diameter of the pipe (L/D). The pipe geometry is represented as a ratio of the pipe diameter to the thickness of the pipe (D/t). Similarly, the pipe grade is represented by the specified minimum yield stress(SMYS). Finally the pressure range is represented by the mean pressure in the pipe.

In order to carry out a dent assessment using the proposed methods, these parameters needs to be known. It is important to note that the dent depth considered in the proposed methods is the dent depth after spring back (H_o). However, an ANN-based formula in chapter 6 show the relationship between the spring back dent depth and the reround dent depth (H_r).

7.1 Proposed fatigue assessment procedure

The stress concentration factor (SCF) used in fatigue assessment have over the years been derived empirically or using finite element analysis. These methods can be very expensive and time consuming. This section proposes an alternative method for calculating the SCF using the ANN-based formula. The ANN application eliminates the need to run extensive FE study and expensive experimental program, thereby saving time and money. The ANN-based formula also considers the various parameters that affect the SCF in pipe which were not systematically considered by previous researchers. It gets its training data from a prior FE study done in chapter 4. In order to improve the accuracy the ANN formula, a wider range of dataset is needed. As a result, a parametric range of industry standard pipes was analysed with different dent orientation and depths. A total of 256 analyses was done to generate the data needed to train the network. The 256 analyses was achieved by creating an Ansys parametric design language (APDL). With the APDL, parameters can be changed to create new models. Details of how the models were created and analysed can be seen in chapter 3. The parameters considered in the FE study includes the pipe diameter to thickness

ratio (D/t), dent depth after spring back(H_o),the length of dent to diameter ratio (L/D), pipe grade(σ_y) and the mean pressure (%SMYS). The accuracy of the ANN-based formula depends on the accuracy of the FE result. The accuracy of FE result was tested by validating it with experimental data and analytical models. The validation shows that the FE results were quite accurate with a maximum percentage error of 15%. With the FE results being accurate, the data generated can be confidently used to train the network. The data was normalised and divided into 3 sets. 70% of the datasets was used for training, 15% was used for testing and the remaining 15% was used for validation. Two ANN models are created for dome models and longitudinally aligned bar models. The architecture consist of 3 layers(input, hidden and output). Each models have 5 processing elements in the hidden layer and use the sigmoid activation function.

In order to use the ANN-based formula, the 5 input parameters needs to be determined. It assumed in this procedure that the dent has already been introduced before the pipe is pressurised. Hence, the dent depth required is the depth after spring back. An ANN-based formula was created in chapter 6 to give the relationship between the spring-back dent depth and reround dent depth.

In order to use the ANN-based formula, the following steps should be followed :

- Determine the spring back dent depth(H_o), the length of dent to diameter ratio (L/D), the diameter to thickness ratio (D/t) of the pipe, the yield strength of the pipe and the mean operating pressure
- 2. Normalise the data using equation 6-9
- 3. If it is a dome model, apply the weights ,biases and sigmoid transfer function as seen in equation 6-2. The values of the weights and biases are seen in equations 6-20, 6-21, 6-22 and 6-23
- If it is a bar model, apply the weights, biases and sigmoid transfer function as seen in equation 6-2. The values of the weights and biases are seen in equations 6-24, 6-25, 6-26 and 6-27
- 5. Insert the above parameters into the governing equation relating the output(SCF) to the inputs(H_o,L/D, D/t, σ y and P_{mean}) as shown in equation 6-4 to predict the normalised SCF.
- 6. De-normalise the value of SCF to get the actual SCF using equation 6-9.

7. Apply SCF with DOE-B curve to calculate the fatigue life

7.2 Proposed strain-based assessment procedure

Dent depth alone was used to measure dent severity in the past. ASME B31.8 code gave a recommendation that the total strain in the pipe could be a better measure of the dent severity. It proposed an equation as seen in equation 5-4 and 5-5 to calculate the maximum strain in the inner and outer walls of the pipe respectively. However, the proposed ASME equation only considers the geometric property of the pipe and dent. FEA studies in chapter 4 indicated that other parameter like pipe grade could influence the maximum strain in the pipe. The proposed method incorporates the influence of the pipe grade and is proposed to replace the ASME B31.8 equation. An ANN-based formula is used to predict the maximum strain in the pipe. The parameters used to train the network include D/t, H_o, L/D and σ_y . The pressure range was not included as part of the parameters. The strain data used in training the network was extracted from a prior finite element analysis done on a parametric range of industry pipe with different sizes and shapes of dents. The proposed ANN has 3 layers(input, hidden and output layer). The dome and the bar model has 10 and 15 processing elements respectively in the hidden layer. The sigmoid transfer function is used for both models. The following steps should be followed in order to use the ANN-based formula for strain-based assessment:

- Determine the spring back dent depth H_o, the length of dent to diameter ratio (L/D), the diameter to thickness ratio (D/t) and the yield strength of the pipe.
- 2. Normalise the data using equation 6-9
- If it is a dome model, apply the weights ,biases and sigmoid transfer function as seen in equation 6-2. The values of the weights and biases are seen in equations 6-28, 6-29, 6-30 and 6-31
- If it is a bar model, apply the weights, biases and sigmoid transfer function as seen in equation 6-2. The values of the weights and biases are seen in equations 6-32, 6-33, 6-34 and 6-35
- Insert the above parameters into the governing equation relating the output(maximum strain) to the inputs(H₀,L/D, D/t and σy) as shown in equation 6-4 to predict the normalised maximum strain.

6. De-normalise the value of strain to get the actual maximum strain using equation 6-9.

7.3 Summary and conclusion

The aim of this research is to provide an alternative and easier method for assessing strain based and fatigue assessment was dent severity in pipeline. Both the considered in this research. The SCF used in fatigue assessment was previously determined empirically or using finite element analysis which are expensive and time consuming. This research presents the ANN-based formula which eliminates the need for an expensive experimental program or extensive finite element analysis to calculate the SCF. The data used for training was gotten from an extensive finite element analysis that investigated the various parameters that affects the SCF in the pipe in a parametric study. The accuracy of the FEA model was determined by validating it with experimental data. The FE results were accurate with a maximum percentage error of 15%. The accuracy of the FE results raised confidence in the data used for training the ANN. ANN models were created for both dome and bar model. Both models showed good accuracy with the coefficient of variation (COV) of 4.7% for dome model and 3.5% for bar model. They both have a linear correlation of 0.99 which indicates that the models are quite accurate.

ANN-based formula was also used in strain-based assessment. It was used to predict the maximum strain in the dent. The training data was also gotten from a FE parametric study that included the study of the effect of pipe grades which was not considered by the ASME B31.8 formula. ANN Models were created for both the dome and the bar indenter. Both models showed good accuracy with a COV of 4.9% for dome model and 8.8% for bar. The linear correlation is 0.99 and 0.98 respectively which indicates they are quite accurate.

In conclusion, both the strain-based and fatigue ANN models have shown good accuracy and can be used to replace the current assessment methods. This will help save time and money in assessing dent in pipelines.

CHAPTER 8

CONCLUSION AND RECOMMENDATION FOR FURTHER STUDIES

8.1 Conclusion

Results have shown that some basic parameters influence the rerounding depth, stress concentration and strain in the dent. These parameters include dent geometry, pipe geometry, pipe material and pressure range.

Study of the pipe response to denting have shown that the pipe geometry influences both the spring back and rerounding of the dent. The ratio of the initial dent depth to the elastic spring back increases with increasing D/t. Similarly, the ratio of the measured dent depth to final dent depth (after pressurisation) increases with a corresponding increase in the D/t. The dent geometry also influenced the spring back and rerounding. The ratio of the initial dent to the measured dent is higher for longer dents compared to shorter dents. This is an indication that elastic recovery is higher in longer dents compared to shorter dents. However, the ratio of the measured depth to the final depth reduces as the dent depth increases. This clearly shows that deeper dents have less elastic recovery than shallow dents. From the study, it is seen that the ratio of the measured depth to the final depth is higher for longer dents. On the contrary to spring back, the ratio of the measured to final depths increases as the dent depth increases.

The study also indicated that both the ratio of the initial to the measured depth and the ratio of the measured depth to the final depth increases with increasing pipe grades. This confirms that pipes with lesser strength exhibit less elastic spring back and rerounding compared to pipes with higher material strength. These results were validated with experimental data and a good agreement was observed between them.

Results from the study of the effect of aforementioned parameters show that pipes with higher material strengths have higher notch stresses compared to the lower pipe grades. However, the ratio of the stress range over the pressure range $\Delta\sigma/\Delta p$ appears higher in the lower pipe grades compared to the higher pipe grades. The result also

show that the difference in SCF between pipe grades are smaller for pipes with smaller D/t. However, the difference in SCF between pipes grades increases as D/t increases further. It can also be seen from the result that the difference is more for 50%SMYS pressure range compared to the 72% SMYS range. It has also shown that Stress concentration increases with increasing pipe D/t ratio of equal dent depth and material grade. From the result, bar dents show higher stress concentration compared to dome dents of similar dent depth. It is also clear from the result that dent with higher dent depth exhibit higher stress concentration factor. Furthermore, it can be seen from the result that SCF is higher in the 50% SMYS pressure range compared to the 72% SMYS pressure range. The results were validated with both experimental data and analytical solutions. A good correlation was seen in both when compared to the FE results. This is an indication that the FE models were accurate and the data generated can be confidently used for the ANN application

Results from the strain study has shown that circumferential strains are higher in circumferential dents compared to longitudinal strains and reduce as the diameter to thickness ratio increases. As such, longitudinal strains are higher in longitudinal dent compared to circumferential strains and reduce as D/t increases. Results have also showed that the difference between the circumferential and longitudinal strain is higher in circumferential dent compared to that of the longitudinal dent. It has also shown that the total strain in a dent is higher in a longitudinal dent compared to a circumferential dent. As the dent depth increases, there is a corresponding increase in the strain for both dent models. Pipes with higher material grades exhibits higher strain and the difference in strain level gets smaller as the Diameter to thickness (D/t) increases. The results when compared to the ASME B31.8 equation shows similarity in patterns in regards to how the parameters affect the strain, however, the ASME equation underpredicted the strain. This could be attributed to that fact that the ASME equation does not consider plane strain state and also not considering radial components as pointed out by Noronha et al[21]. The FE results were further validated with the equation proposed by Noronha et al and a good correlation was seen between them

The data generated from the above studies were fed into an artificial neural network ANN. The network was used to predict the rerounding depth, SCF and the maximum strain in the dent. Two models each are created to predict for longitudinal and circumferential dents. Each networks have one hidden layer. Different number of processing elements are varied for each result to determine the one that gives the best performance. The Levenberg-Marquardt function is used as it the most common training function and has be proven to give good fits. Two transfer functions (logarithmic sigmoid and hyperbolic tangent) is also varied to determine the one that gives the best fit. Each network has a model architecture consisting of three (3) layers; the input, hidden and output layers. The input layer consist of four variable parameters which include D/t, L/D, d/D% and SMYS.

For the rerounding prediction ANN analysis, the network architecture that gave the best performance for the dome model is the network with 10 processing elements and a tansig activation function. The network gave the minimal error with a coefficient of variation (COV) of 4.1 %. The linear correlation between ANN predicted reround depth and the FEA reround depth showed a good correlation with an R-square value of 0.99. Similarly for the bar model, the network with the best performance is the network with 15 hidden processing elements and a tansig activation function. The network has a mean square error value of 5.01E-06 and a coefficient of variation of 3.2. The linear regression between the predicted values and actual gives a good fit with R-square value of 0.99.

The same analysis was run to predict the SCF. For the dome model, the logsig activation function gave better performance with the best network having 5 hidden processing elements. The linear regression gives a good fit with an R-square value of 0.99 and a coefficient of variation of 4.7. The Bar model has a network with 5 processing elements and a logsig transfer function. This network has a mean squared error value of 8.86E-5. The linear regression gives good fit with an R-square value of 0.99 and a coefficient of variation of 3.5 %.

From the strain prediction study, the best network for the dome model is network with 10 processing elements and a logsig activation function. The network has a mean squared error value of 7.44 E-6. The regression is shown to give a good fit with an R-square value of 0.99 and a coefficient of variation of 4.9%. Similarly for the bar model, the network with the overall best performance has 15 processing element and logsig activation function. The means squared error of this network is 5.64 x 10-6. The linear

correlation shows a good fit with an R-square value of 0.98 and coefficient of variation of 8.8%.

In general, all the ANN models have shown very good performance as they all show a COV of less than 10% and good R-squared value. These models will eliminate the need for running an extensive finite element study or setting up expensive experimental program to get the stress and strain data for a given dent. Once the variable parameters are known, these models are able to predict the result with minimal errors. By reason of its efficiency and possibly potential for further expansion, the technique will be attractive to pipeline operators to effectively determine the severity of dents in pipeline.

8.2 Limitations and recommendation for further studies

Because of the time constraint and availability of research, the accomplishment of set objectives is normally constrained. As such, it has not been possible to extensively investigate all areas of interest

The efficiency of the artificial neural network is determined by the amount of training data it has. In theory, the more the data, the better the prediction. One of the main objectives of this is to study how various parameters would affect the SCF, strain and rerounding. These parameters include: dent geometry, pipe geometry, pipe material and pressure cycling. The dent depth and the dent length have been used to characterise the dent geometry. However the dent width and acute angle of the dent could also influence the stress and the strain. The dent was measured up to 10% d/D because 10% is the maximum acceptable dent by industry standard. From this study, it is seen that a dent of 10% d/D might not potentially pose any danger to the pipeline. It recommended that the dent with an acute angle is studied to see its influence on the stresses and strain. Furthermore, it is recommended that dent depths greater than 10%d/D be studied to see its effect on the strain and stress. This will create a wider range of training data for the artificial neural network

This study has only considered four material grades for its analysis. It is recommended that more pipe grades are analysed to increase the data range required for training Furthermore, pressure was applied up to 50% and 72%SMYS. A wider range of pressure cycles would increase the SCF data available for training. It is therefore recommended that a wider range of pressure cycles be considered for future research.

By including the above suggested parameters, a larger database of training, testing and validation data will be available and this well help improve the efficiencies of the models.

Furthermore, the Levenberg-Marquardt training algorithm was the only algorithm used in this study. There are several other training algorithms available in matlab that could be used to train the network. It recommended that some this training algorithms are considered for future studies

REFERENCES

1. Cosham, A. and P. Hopkins, *The effect of dents in pipelines—guidance in the pipeline defect assessment manual.* International Journal of Pressure Vessels and Piping, 2004. **81**(2): p. 127-139.

2. Race, J.M., REPORT PREPARED FOR UKOPA. 2008.

3. Rosenfeld, M.J., *Proposed new guidelines for ASME B31. 8 on assessment of dents and mechanical damage.* Gas Research Institute, 2001.

4. Belanos, S.P. and R.S. Ryan, *Dents in pipe.* Oil and Gas Journal, 1958. 56: p. 155-161.

5. Technology, B.F., *Dent Fatigue Life Assessment, DOT# 432 Closeout Report.* 2012.

6. Wang, K.C. and E.D. Smith, *The Effect of Mechanical Damage on Fracture Initiation in Line Pipe, Part I: Dents*1982: Energy, Mines and Resources Canada, Canada Centre for Mineral and Energy Technology.

7. Tyson, W.R. and K.C. Wang, *Effects of External Damage (Gouges and Dents) on Performance of Linepipe. A Review of Work at MTL, CANMET.* Canadian Centre for Mineral and Energy Technology (CANMET), Canada, Report MTL, 1988: p. 88-34.

8. Ong, L.S., A.K. Soh, and J.H. Ong, *Experimental and finite element investigation of a local dent on a pressurized pipe.* The Journal of Strain Analysis for Engineering Design, 1992. **27**(3): p. 177-185.

9. Bjørnøy, O.H., et al. *Residual Strength of Dented Pipelines DNV Test Results*. in *The Tenth International Offshore and Polar Engineering Conference*. 2000. International Society of Offshore and Polar Engineers.

Maxey, W.A., Analysis made of outside-force damage to pipelines. Oil Gas J.; (United States), 1987. 85(20).

11. Rosenfeld, M.J. Investigations of dent rerounding behavior. in The 1998 International Pipeline Conference, IPC. Part 1(of 2). 1998. 12. Lancaster, E.R. and S.C. Palmer. *Experimental study of strains caused by pressurisation of pipes with dents.* in *The Fourth International Offshore and Polar Engineering Conference.* 1994. International Society of Offshore and Polar Engineers.

13. Macdonald, K.A. and A. Cosham, *Best practice for the assessment of defects in pipelines–gouges and dents.* Engineering Failure Analysis, 2005. **12**(5): p. 720-745.

14. Kiefner, J.F. Fracture initiation. in Paper G, Proceedings of the 4th Symposium on Line Pipe Research, Pipeline Research Committee of the American Gas Association, Dallas, Texas, USA, AGA Catalogue. 1969.

15. Zarea, M., et al. Numerical models for static denting and dynamic puncture of gas transmission linepipe and their validation. in International Pipeline Conference. 1996.

16. Brooker, D.C., *Denting of pressurised pipelines under localised radial loading.* International journal of mechanical sciences, 2004. **46**(12): p. 1783-1805.

17. Alexander, C.R. and J.F. Kiefner. *Effects of smooth and rock dents on liquid petroleum pipelines*. in *1999 API Pipeline Conference, Dallas, Texas*. 1997.

18. Kiefner, J.F. and C.R. Alexander, *Repair of Pipeline Dents Containing Minor Scratches.* PRCI Report on Contract No. PR, 1999: p. 218-9508.

19. American Society of Mechanical Engineers, *Gas Transmission and Distribution Piping systems.* ASME B31.8, 2007.

20. Le Bastard, A.I. *Influence of internal pressure for depth measurement on a dent*. in *2006 International Pipeline Conference*. 2006. American Society of Mechanical Engineers.

21. Noronha Jr, D.B., et al., *Procedures for the strain based assessment of pipeline dents.* International Journal of Pressure Vessels and Piping, 2010. **87**(5): p. 254-265.

22. Noronha, D.B., et al. *The use of B-splines in the Assessment of strain levels* associated with plain dents. in Proceedings of RPC2005, Rio pipeline conference and exposition, Rio de Janeiro, Brazil. 2005.

23. Dawson, S.J., A. Russell, and A. Patterson. *Emerging techniques for enhanced assessment and analysis of dents*. in *2006 International Pipeline Conference*. 2006. American Society of Mechanical Engineers.

24. Alexander, C.R. Analysis of dented pipeline considering constrained and unconstrained dent configurations. in 1999 Energy Sources Technology Conference & Exhibition, Sheraton Astrodome Hotel, Houston, Texas. 1999.

25. Fowler, J.R., et al., *Fatigue life of pipelines with dents and gouges subjected to cyclic internal pressure.* Petroleum Division (Publication) PD69, ASME, 1995: p. 17-35.

26. DIN2413, Design of Steel pressure Pipe. Deutshe Norm, 1993.

27. R.J.Bood, M.R.G., U. Marewski, P.Roovers, M. Steiner, M.Zaream, *EPRG Methods for Assessing the Tolerance and Resistance of Pipelines to External Damage Part 1 and 2.* R International, 1999.

28. DoE, O.I., Guidance on Design and Construction. London, April, 1984.

29. American Petroleum, I., *Recommended practice 2A: planning, designing, and constructing fixed offshore platforms*2003: American Petroleum Institute.

30. Rosenfeld, M.J., *Development of a Model for Fatigue Rating Shallow Unrestrained Dents.* PRCI/AGA Catalog, 1997(L51741).

31. Fowler, J.R., Katsounas A.T,Boubendier R.,, *Criteria for Dent Acceptabilily of Offshore Pipelines.* Pipeline research council international, PRCI Report PR-201-927, 1992.

32. Rosenfeld, M.J., *Guidelines for the Assessment of Dents on Welds.* PRCI Report on Contract No. PR, 1999: p. 218-9822.

33. Engineering ToolBox, E. *Strain life Fatigue Analysis*. 2008 [cited 2014 6th February]; Available from: http://www.fea-optimization.com/ETBX/strainlife_help.html.

34. Beller, M., C. Mattheck, and J. Zimmermann. Stress concentrations in pipelines due to the presence of dents. in The First International Offshore and Polar Engineering Conference. 1991. International Society of Offshore and Polar Engineers. 35. Rinehart, A.J. and P.B. Keating. *Predicting the fatigue life of long dents in petroleum pipelines*. in *ASME 2002 21st International Conference on Offshore Mechanics and Arctic Engineering*. 2002. American Society of Mechanical Engineers.

36. Keating, P.B. and R. Hoffmann, *Fatigue behavior of dented petroleum pipelines.* Texas A&M University Final Report to US Department of Transportation, 1997.

37. de Carvalho Pinheiro, B., I.P. Pasqualino, and S.r.B. da Cunha. Stress *concentration factors of dented pipelines*. in *2006 International Pipeline Conference*.
2006. American Society of Mechanical Engineers.

38. Dinovitzer, A., et al. *Geometric dent characterization*. in 2002 4th International *Pipeline Conference*. 2002. American Society of Mechanical Engineers.

39. Kiefner, J.F. Dealing with Low-Frequency-Welded ERW Pipe and Flash-Welded Pipe with Respect to HCA-Related Integrity Assessments. in ASME 2002 Engineering Technology Conference on Energy. 2002. American Society of Mechanical Engineers.

40. Warman, D.J., et al. *Management of pipeline dents and mechanical damage in gas pipelines*. in *2006 International Pipeline Conference*. 2006. American Society of Mechanical Engineers.

41. Baker, M., *Dent Study-Final Report.* TTO Number 10, Integrity Management Program, Delivery Order DTRS56-02-D-70036, DOT Research and Special Programs Administration, Office of Pipeline Safety. 2004.

42. International, P. *TDW Unveills New Leakage Inspection Tools*. 2010 [cited 2014 26th January]; Available from:

http://pipelinesinternational.com/news/tdw_unveils_new_leakage_inspection_tool/04 3974/.

43. Electric, G. *Geometry Assessment solutions*. 2014 [cited 2014 March 16th]; Available from:

http://www.geenergy.com/products_and_services/services/pipeline_integrity_service s/geometry_assessment_solutions.jsp. 44. International, P. *Design Improvement On a new Generation UT in-Line Inspection crack tool: A Case Study*. 2012 [cited 2014 12th March]; Available from: http://pipelinesinternational.com/news/design_improvements_on_a_new_generation_ ut_in-line_inspection_crack_tool_a_/078989/.

45. Race, J.M., et al. UKOPA dent assessment algorithms: a strategy for prioritising pipeline dents. in 2010 8th International Pipeline Conference. 2010. American Society of Mechanical Engineers.

46. Dinovitzer, A. Dent Integrity Assessment. in API 54th Annual Pipeline Conference. 2003.

47. Rosenfeld, M.J., et al. *Deterministic Assessment of Minor Mechanical Damage on Pipelines*. in *2006 International Pipeline Conference*. 2006. American Society of Mechanical Engineers.

48. Pu, Yongchang, and Ehsan Mesbahi. "Application of artificial neural networks to evaluation of the ultimate strength of steel panels." *Engineering Structures* 28.8 (2006): 1190-1196.

49. Stergiou, C.and Siganos D. 1996. Introduction to neural networks [Online]. Availableat

:https://www.doc.ic.ac.uk/~nd/surprise_96/journal/vol4/cs11/report.html#Introduction to neural networks [Accessed: 25 July 2016].

50. Strandberg P.2014. Neural networks used for climate change calculations [Online]. Available at <u>http://www.global-warming-and-the-climate.com/climate-forcing.htm</u> [Accessed; 25 July 2016]

51. Technobium. 2016 .Stock market prediction using neuroph neural networks [Online]. Available at <u>http://technobium.com/stock-market-prediction-using-neuroph-neural-networks/</u> [Accessed 25 July 2016]

52. Ansys Mechanical APDL [computer program].Ver 16, United states of America: sharcnet;2016

53. Specification, A.P.I., 2004. 5L, Specification for Line Pipe. Edition March.

54. Wang, R.Y., Kania, R., Arumugam, U. and Gao, M., 2012, September. A Combined Approach to Characterization of Dent with Metal Loss. In *2012 9th International Pipeline Conference* (pp. 209-216). American Society of Mechanical Engineers.

55. Rafi, A.N.M., Das, S., Ghaednia, H., Silva, J., Kania, R. and Wang, R., 2012. Revisiting ASME strain-based dent evaluation criterion. *Journal of Pressure Vessel Technology*, *134*(4), p.041101.

56. Tinacos, K., Cazenave, P., Gao, M., Krishnamurthy, R., Seman, D. and Jones, C., 2012, September. ILI Based Dent Screening and Strain Based Analysis. In *2012 9th International Pipeline Conference* (pp. 727-734). American Society of Mechanical Engineers.

57. Arumugam, U., Gao, M., Krishnamurthy, R., Wang, R. and Kania, R., 2012, September. Root Cause Analysis of Dent with Crack: A Case Study. In *2012 9th International Pipeline Conference* (pp. 735-746). American Society of Mechanical Engineers.

58. Kiefner, J.F., Kolovich, C., Kolovich, k., 2006, "Pipeline Incidents Caused by Mechanical Damage," Presentation at the Mechanical Damage Technical Workshop, Houston, USA

59. Lukasiewicz, S.A., Czyz, J. A., Sun, C., Adeeb, S., 2006, "Calculation of Strains in dents based in High Resolution In-Line Caliper Survey," ASME 6th International Pipeline Conference, Calgary, Alberta, Canada

60. Leis, B.N., Forte, T.P. and Zhu, X., 2004, January. Integrity analysis for dents in pipelines. In *2004 International Pipeline Conference* (pp. 1247-1258). American Society of Mechanical Engineers.

61. Leis, B.N., Bubenik, T.A., Francini, R.B., Nestleroth, J.B. and Davis, R.J., 2000. Recent Developments in Avoiding, Detecting, and Assessing Severity of Mechanical Damage. In *Pipeline Technology: Proceedings of the 3rd International Pipeline Technology Conference, Brugge, Belgium, May 21-24, 2000* (Vol. 1, p. 389). Gulf Professional Publishing. 62. Lukasiewicz, S.A., Czyz, J.A., Sun, C. and Adeeb, S., 2006, January. Calculation of strains in dents based on high resolution in-line caliper survey. In *2006 International Pipeline Conference* (pp. 129-134). American Society of Mechanical Engineers.

63. McCoy, J. and Ironside, S., 2004, January. Dent management program. In 2004 *International Pipeline Conference* (pp. 1211-1217). American Society of Mechanical Engineers.

64. Ironside, S.D. and Carroll, L.B., 2002, January. Pipeline dent management program. In *2002 4th International Pipeline Conference* (pp. 1859-1864). American Society of Mechanical Engineers.

65. Hart, J.D., Powell, G.H., Maple, J.A., Stevick, G.R. and Norton, J.D., 1998, June. Fatigue damage calculations for a dented and ovalled section of the TransAlaska Pipeline System at Thompson Pass. In *1998 2nd International Pipeline Conference* (pp. 263-272). American Society of Mechanical Engineers.

66. Dinovitzer, A.S., Lazor, R.B., Walker, R. and Bayley, C., 1999, June. A pipeline dent assessment model. In *Proceedings of the 18th International Conference on OMAE* (pp. 11-16).

67. Dieter, G.E. and Bacon, D.J., 1986. *Mechanical metallurgy* (Vol. 3). New York: McGraw-Hill.

68. Dinovitzer, A., Bhatia, A., Walker, R. and Lazor, R., 2000, October. A Pipeline Dent Assessment Model Considering Localised Effects. In *2000 3rd International Pipeline Conference* (pp. V002T06A008-V002T06A008). American Society of Mechanical Engineers.

69. Davis, P.M., Dubois, J., Olcese, A., Uhlig, F., Larivé, J.F. and Martin, D.E., 2006. Performance of European cross-country oil pipelines. *Statistical summary of reported spillages*, *54*.

70. Czyz, J.A., Lukasiewicz, S.A., Sun, C. and Adeeb, S., 2008. Calculating dent strain. *Pipeline and Gas Technology*, 2, pp.38-45.

71. Browne, D. and Hicks, R., 2005. UKOPA Pipeline Fault Database, Pipeline Product Loss Incidents (1962-2004). *Fourth Report of the UKOPA Fault Database Management Group prepared by Advantica for FDMG, UKOPA, UK*.

72. ASTM, A.E., 2003. 1049–Standard practices for cycle counting in fatigue analysis. *West Conshohocken (PA)*.

73. Boiler, A.S.M.E. and Code, P.V., 2010. Section VIII Division 1. UG-126 Pressure Relief Valves to UG-129 Marking, ASME International, New York, NY.

74. American Society of Mechanical Engineers, 1992. *Liquid Transportation Systems for Hydrocarbons, Liquid Petroleum Gas, Anhydrous Ammonia, and Alcohols: ASME B31. 4*. American Society of Mechanical Engineers.

75. Beuker, T. and Rahe, F., 2005. High-quality, smart pig dent inspection complies with rules for gas, liquid lines. *Pipeline & gas journal*, 232(3), pp.40-44.

76. Clapham, L., Babbar, V. and Rubinshteyn, A., 2006, January. Understanding Magnetic Flux Leakage Signals from Dents. In *2006 International Pipeline Conference* (pp. 27-34). American Society of Mechanical Engineers.

77. EGIG Gas pipeline incidents: 6th Report of the European Gas Incident Data Group, 2005

78. Fowler, J. R. "Criteria for dent acceptability in offshore pipeline." In *Offshore Technology Conference*. Offshore Technology Conference, 1993.

79. Johnston, D.C. and Hrncir, T.G., Using In-line Inspection to Address Deformations Containing Near-neutral pH Stress Corrosion Cracking. 2002. *Calgary, Alta., Canada: American Society of Mechanical Engineers*.

80. Lyons, D., 2002. Western European cross-country oil pipelines 30-year performance statistics. CONCAWE.

81. Roovers, P., Bood, R., Galli, M., Marewski, U., Steiner, M. and Zaréa, M., 2000. EPRG methods for assessing the tolerance and resistance of pipelines to external damage. *Pipeline technology*, *2*, pp.405-425.

82. Rosenfeld, M.J., Porter, P.C. and Cox, J.A., 1998, June. Strain estimation using Vetco deformation tool data. In *1998 2nd International Pipeline Conference* (pp. 389-397). American Society of Mechanical Engineers

83. Rosenfeld, M.J., 2001. Proposed New Guidelines for ASME B31. 8 on Assessment of Dents and Mechanical Damage: Topical Report. Gas Research Institute.

84. Rosenfeld, M.J., Pepper, J.W. and Leewis, K., 2002, January. Basis of the new criteria in ASME B31. 8 for prioritization and repair of mechanical damage. In *2002 4th International Pipeline Conference* (pp. 647-658). American Society of Mechanical Engineers.

85. Stevick, G.R., Hart, J.D. and Flanders, B., 1998, June. Fatigue curves for damage calculations for a dented and ovalled section of the TransAlaska Pipeline System. In *1998 2nd International Pipeline Conference* (pp. 273-278). American Society of Mechanical Engineers.

86. Standard, A.P.I., 2001. 1160 Managing System Integrity for Hazardous Liquid Pipelines. *Firs Edition, November*.

87. Hopkins, P., Jones, D.G. and Clyne, A., 1989, February. The significance of dents and defects in transmission pipelines. In *International Conference on Pipework Engineering and Operations, London* (pp. 137-145).

88. Eiber, R.J., 1981. *The Effects of Dents on Failure Characteristics of Line Pipe*. American Gas Assn.

 89. Eiber, R.J., 1979. Causes of pipeline failures probed. *Oil and Gas J.*, *77*(52), pp.80-88.

90. Edward, D.C., 1988. A theoretical analysis of the formation of dents in pipeline under station condition. *British Gas. Engineering Research Station, Report, 4080.*

91. Hopkins, P. and Corbin, P., 1988, September. A study of external damage of pipelines. In *Seventh american gas association symposium, Calgary, Alberta, Canada*.

92. Hopkins, P., JONES, D. and Clyne, A., 1983. Recent studies of the significance of mechanical damage in pipelines.

93. Wang, S.C., 2003. Artificial neural network. In *Interdisciplinary computing in java programming* (pp. 81-100). Springer US.

94. Hepner, G. F. (1990). Artificial neural network classification using a minimal training set. Comparison to conventional supervised classification. *Photogrammetric Engineering and Remote Sensing*, *56*(4), 469-473.

95. Hill, T., Marquez, L., O'Connor, M. and Remus, W., 1994. Artificial neural network models for forecasting and decision making. *International journal of forecasting*, *10*(1), pp.5-15.

96. Dreiseitl, S. and Ohno-Machado, L., 2002. Logistic regression and artificial neural network classification models: a methodology review. *Journal of biomedical informatics*, *35*(5), pp.352-359.

97. Elhewy, A.H., Mesbahi, E. and Pu, Y., 2006. Reliability analysis of structures using neural network method. *Probabilistic Engineering Mechanics*, *21*(1), pp.44-53.

98. Hopkins, P., Corder, I. and Corbin, P., 1992, June. The resistance of gas transmission pipelines to mechanical damage. In *International Conference on Pipeline Reliability.* (Vol. 2, p. 1992).

99. Hertz-Clémens, S., 2006, January. Experimental and Numerical Modelling of Pipeline Denting. In *2006 International Pipeline Conference* (pp. 171-179). American Society of Mechanical Engineers.

100. Karamanos, S.A. and Andreadakis, K.P., 2006. Denting of internally pressurized tubes under lateral loads. *International Journal of Mechanical Sciences*, *48*(10), pp.1080-1094.

101. Gresnigt, A.M., Karamanos, S.A. and Andreadakis, K.P., 2007. Lateral loading of internally pressurized steel pipes. *Journal of Pressure Vessel Technology*, *129*(4), pp.630-638.

102. Hopkins, P., 1992, April. The application of fitness for purpose methods to defects detected in offshore transmission pipelines. In *Conference on welding and weld performance in the process industry, London* (pp. 27-28).

103. Gao, M., McNealy, R., Krishnamurthy, R. and Colquhoun, I., 2008, January. Strain-based models for dent assessment: a review. In *2008 7th International Pipeline Conference* (pp. 823-830). American Society of Mechanical Engineers.

104. FEA for all. 2013. What is an FEA solver? [Online]. Available at http://feaforall.com/what-is-an-fea-solver/# [accessed 27 February 2017]

105. Fowler, J.R., Alexander, C.R., Kovach, P.J. and Connelly, L.M., 1994. *Cyclic Pressure Fatigue Life of Pipelines With Plain Dents, Dents With Gouges, and Dents With Welds* (No. AGA--94015627). American Gas Association, Inc., Arlington, VA (United States); Stress Engineering Services, Inc., Houston, TX (United States).

106.] Durowoju, M, Pu, Y, Benson, S & Race, J 2016, 'Fatigue assessment of pipeline with plain dents under cyclic pressure loading using finite element method' pp. 1-10.

APPENDICES

Appendix A Spring Back Result

This section shows the table comparing the ratio of the initial dent depth (H_i) to the spring back depth (H_o)for all pipe grades and diameter to thickness ratio (D/t). It shows the comparison for both the dome and bar models. It also shows the other graphs showing the effect of dent geometry, pipe geometry and pipe grade on the spring back depth of dents as discussed in chapter 3.

DOME

d/D	D/t	X46			X65		X80			X100			
(%)		H _i (%)	H。 (%)	Hi∕H₀	H _i (%)	H。 (%)	H _i /H _o	H _i (%)	H。 (%)	H _i /H _o	H _i (%)	H _o (%)	H _i /H _o
2	18.6	2.78	1.90	1.46	2.78	1.60	1.74	3.71	2.30	1.61	4.02	2.30	1.75
	25	2.78	1.80	1.55	3.40	2.00	1.70	4.64	1.60	2.90	4.33	2.30	1.88
	32	3.40	2.20	1.55	3.40	1.80	1.89	4.02	2.20	1.83	4.02	1.80	2.23
	40	3.09	1.70	1.82	3.40	1.60	2.12	4.33	2.20	1.97	4.64	2.00	2.32
	50	3.09	1.80	1.72	3.71	1.60	2.32	4.94	2.30	2.15	4.94	1.90	2.60
	62	3.09	1.80	1.72	5.25	2.50	2.10	5.25	2.20	2.39	5.87	2.10	2.80
	80	3.09	2.20	1.40	5.56	2.30	2.42	6.80	2.60	2.61	5.25	1.30	4.04
	96	2.78	1.90	1.46	5.87	2.10	2.80	6.80	2.60	2.61	6.49	1.60	4.06
5	18.6	5.87	4.90	1.20	6.18	4.50	1.37	6.49	5.00	1.30	8.03	5.80	1.39
	25	7.11	5.70	1.25	6.49	4.60	1.41	7.11	5.40	1.32	8.34	5.70	1.46
	32	5.56	4.30	1.29	6.80	4.60	1.48	7.11	5.00	1.42	8.03	5.00	1.61
	40	7.11	5.30	1.34	7.11	4.60	1.55	8.03	5.10	1.58	8.96	5.30	1.69
	50	6.49	4.40	1.47	7.42	4.70	1.58	8.96	5.50	1.63	8.96	4.90	1.83
	62	7.11	5.00	1.42	8.34	4.80	1.74	10.20	5.80	1.76	10.20	5.00	2.04
	80	7.73	4.60	1.68	10.51	5.50	1.91	11.43	5.50	2.08	11.43	4.70	2.43
	96	9.27	4.90	1.89	11.74	5.60	2.10	12.98	5.60	2.32	11.43	3.90	2.93
7	18.6	8.03	7.20	1.12	8.65	7.00	1.24	9.89	7.80	1.27	10.51	7.90	1.33
	25	8.03	6.90	1.16	8.96	7.30	1.23	9.89	7.50	1.32	10.51	7.50	1.40
	32	7.42	6.00	1.24	8.96	6.60	1.36	9.58	7.20	1.33	10.51	7.10	1.48

	40	8.65	6.70	1.29	9.58	6.90	1.39	10.82	7.40	1.46	11.43	7.30	1.57
	50	9.58	7.00	1.37	9.89	6.60	1.50	11.74	7.70	1.52	11.74	6.90	1.70
	62	10.20	6.90	1.48	11.12	6.90	1.61	12.98	7.70	1.69	13.29	7.10	1.87
	80	11.43	7.00	1.63	12.67	7.00	1.81	14.21	7.50	1.90	14.52	6.50	2.23
	96	12.36	7.00	1.77	15.14	7.60	1.99	16.69	7.70	2.17	16.07	6.20	2.59
10	18.6	10.51	9.60	1.09	10.82	9.10	1.19	11.74	10.20	1.15	13.60	10.80	1.26
	25	10.82	9.50	1.14	12.36	10.10	1.22	13.29	10.80	1.23	14.52	11.00	1.32
	32	10.82	9.10	1.19	12.67	9.90	1.28	13.60	10.50	1.29	14.21	10.20	1.39
	40	12.67	10.30	1.23	12.67	9.60	1.32	14.52	10.50	1.38	14.21	9.60	1.48
	50	12.36	9.40	1.31	13.91	9.90	1.40	15.76	10.80	1.46	15.14	9.50	1.59
	62	13.60	9.70	1.40	15.76	10.50	1.50	17.30	10.60	1.63	16.69	9.40	1.78
	80	15.14	9.80	1.55	17.00	10.00	1.70	18.85	10.60	1.78	18.85	9.10	2.07
	96	16.38	9.90	1.65	19.78	10.80	1.83	21.94	11.30	1.94	23.18	10.10	2.29

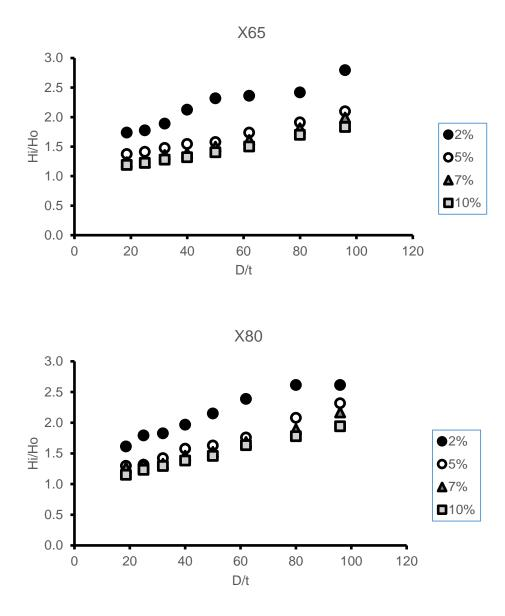
BAR

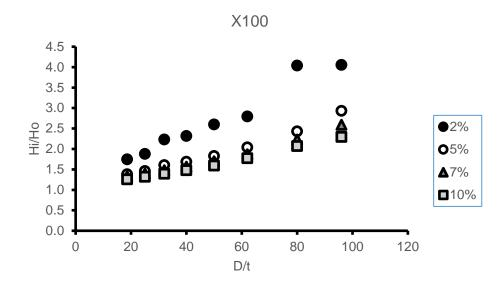
d/D	D/t		X46			X65			X80			X100	
(%)		H _i (%)	H。 (%)	H _i /H _o	H _i (%)	H _o (%)	H _i /H _o	H _i (%)	H _o (%)	H _i /H _o	H _i (%)	H _o (%)	H _i /H _o
2	18.6	3.40	1.80	1.89	4.02	1.90	2.11	4.33	1.90	2.28	4.33	1.50	2.88
	25	4.02	1.90	2.11	4.64	1.90	2.44	4.94	1.80	2.75	5.25	1.70	3.09
	32	4.64	2.10	2.21	5.25	1.90	2.76	5.87	2.00	2.94	6.18	1.80	3.43
	40	5.25	2.10	2.50	5.87	1.90	3.09	6.49	1.90	3.42	7.42	2.00	3.71
	50	5.56	1.90	2.93	6.49	1.80	3.61	7.42	1.90	3.90	8.34	1.90	4.39
	62	6.80	2.20	3.09	7.73	1.90	4.07	8.96	2.10	4.27	9.27	1.80	5.15
	80	7.11	1.60	4.44	9.58	2.10	4.56	10.82	2.10	5.15	10.82	1.60	6.76
	96	8.34	1.80	4.64	11.74	2.40	4.89	12.36	1.90	6.51	12.05	1.50	8.03
5	18.6	6.80	5.00	1.36	7.11	4.70	1.51	8.03	5.30	1.52	8.03	4.60	1.75
	25	7.11	4.80	1.48	7.73	4.70	1.64	8.65	5.00	1.73	9.58	5.00	1.92
	32	8.03	5.10	1.58	8.65	4.80	1.80	9.58	5.00	1.92	11.12	5.30	2.10
	40	8.96	5.30	1.69	9.58	4.80	2.00	10.51	4.90	2.14	12.36	5.30	2.33
	50	9.27	4.80	1.93	10.82	4.70	2.30	12.67	5.40	2.35	14.21	5.10	2.79

	1							1	1			1	
	62	10.82	5.10	2.12	12.98	5.30	2.45	15.14	6.00	2.52	14.83	4.50	3.30
	80	11.74	4.60	2.55	14.83	5.30	2.80	17.30	5.60	3.09	17.30	4.60	3.76
	96	13.60	5.10	2.67	16.07	5.20	3.09	18.85	5.90	3.19	18.85	4.40	4.28
7	18.6	8.96	7.10	1.26	8.96	6.50	1.38	10.20	7.30	1.40	10.82	7.10	1.52
	25	9.89	7.40	1.34	9.89	6.70	1.48	10.82	7.00	1.55	12.05	7.20	1.67
	32	10.51	7.40	1.42	10.20	6.20	1.64	11.74	6.90	1.70	13.29	7.10	1.87
	40	11.12	7.30	1.52	12.05	7.00	1.72	13.60	7.50	1.81	14.52	7.00	2.07
	50	11.12	6.30	1.77	13.60	7.20	1.89	15.45	7.80	1.98	17.00	7.00	2.43
	62	13.29	7.30	1.82	14.52	6.80	2.14	16.38	7.30	2.24	17.30	6.30	2.75
	80	13.91	6.30	2.21	17.30	7.70	2.25	17.92	6.70	2.67	19.78	6.30	3.14
	96	15.45	6.80	2.27	18.85	7.50	2.51	21.01	7.60	2.76	23.48	7.30	3.22
10	18.6	12.36	10.50	1.18	12.36	9.80	1.26	12.36	9.50	1.30	13.91	10.00	1.39
	25	12.05	9.60	1.26	13.60	10.2 0	1.33	13.60	9.70	1.40	15.45	10.20	1.51
	32	13.29	10.10	1.32	14.83	10.6 0	1.40	14.83	9.90	1.50	17.00	10.40	1.63
	40	14.52	10.60	1.37	13.91	8.70	1.60	16.69	10.60	1.57	18.23	10.20	1.79
	50	16.07	11.40	1.41	15.45	9.10	1.70	18.23	11.00	1.66	20.39	9.70	2.10
	62	15.45	9.60	1.61	17.30	9.80	1.77	20.09	11.20	1.79	21.63	10.30	2.10
	80	17.92	10.50	1.71	19.78	10.0 0	1.98	22.25	10.60	2.10	23.18	9.00	2.58
	96	19.78	11.00	1.80	22.87	11.0 0	2.08	25.96	11.40	2.28	27.81	10.50	2.65

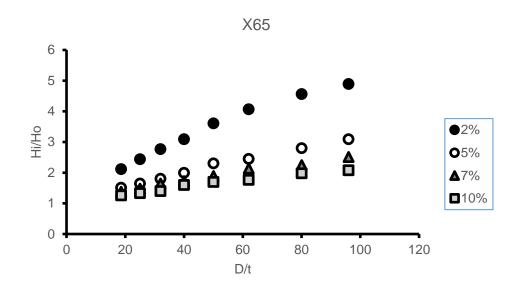
A.1 Effect of pipe goemtery on spring back

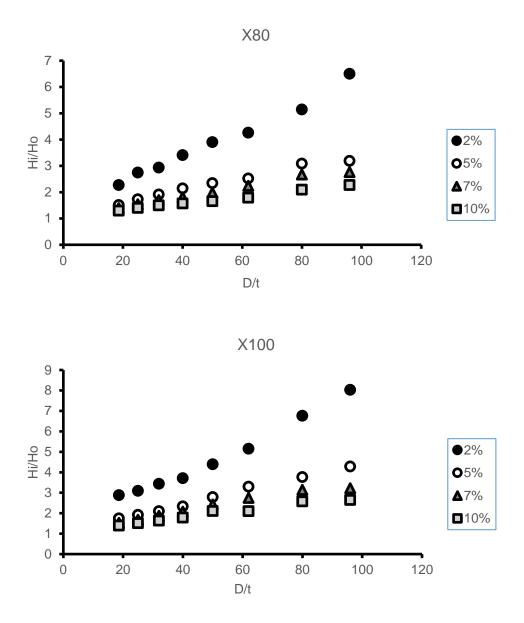




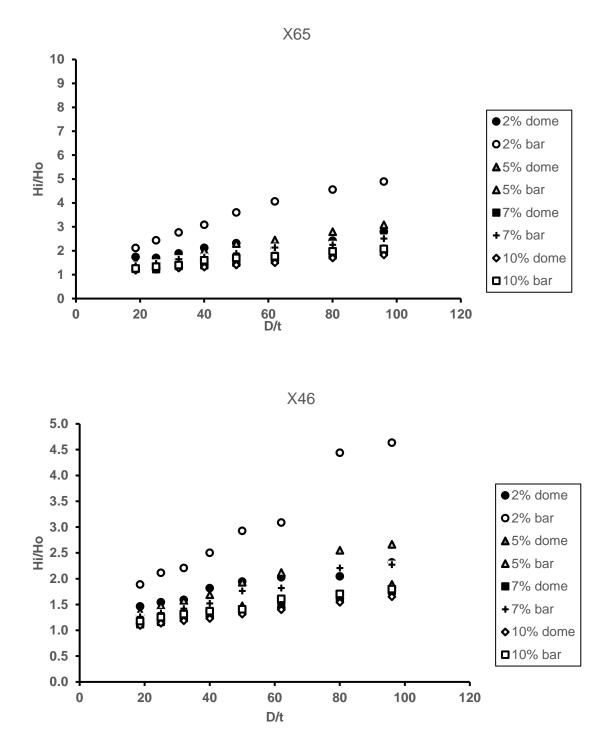


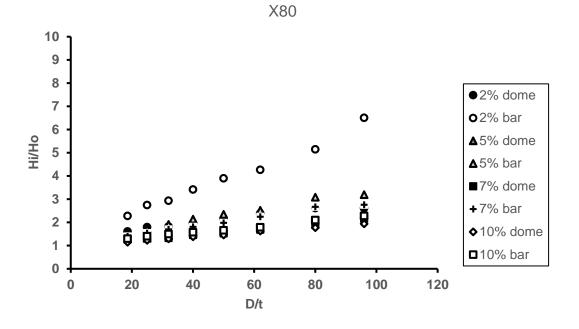






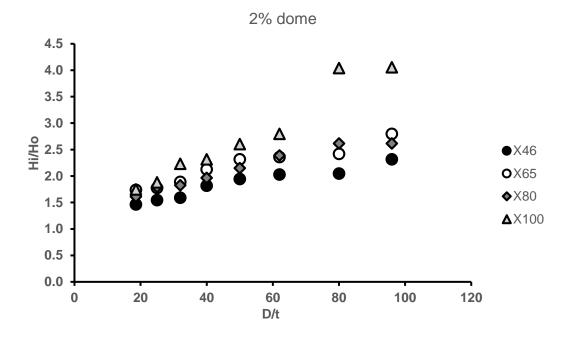
A.2 Effect of dent goemtery on spring back

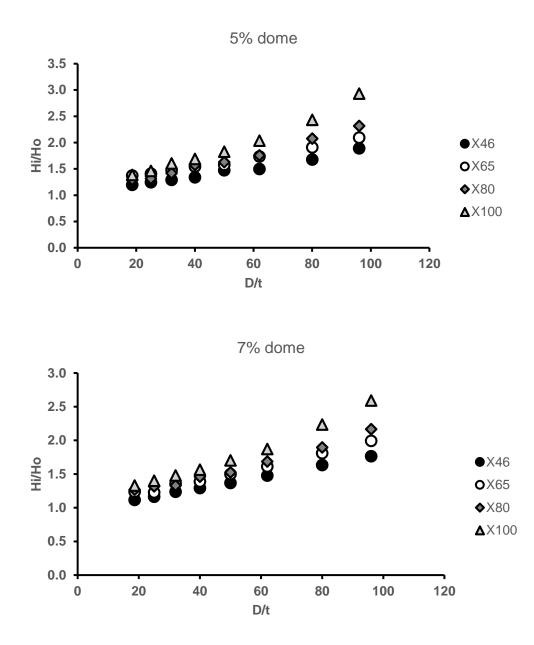




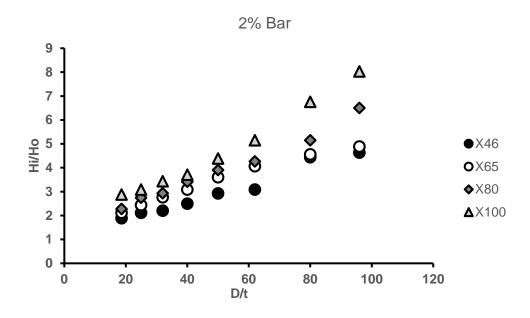
A.3 Effect of pipe grades on spring back



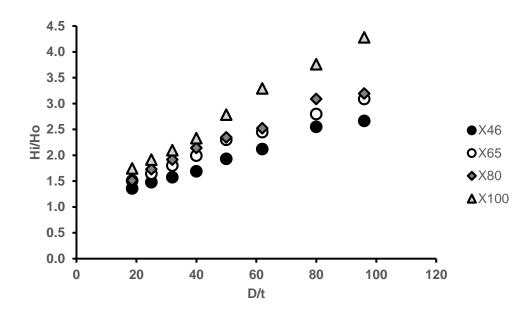


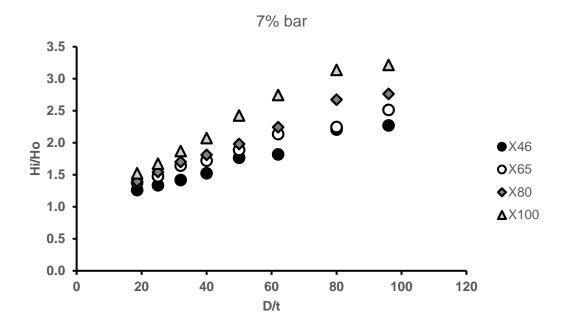


A.3.2 Effect on longitudinal dents



5% bar





Appendix B Rerounding Result

This section shows the table comparing the ratio of the measured(spring back) dent depth (H_0) to the reround depth (H_r)for all pipe grades and diameter to thickness ratio (D/t). it shows the comparison for both the dome and bar models. It also shows the other graphs showing the effect of dent geometry, pipe geometry and pipe grade on the reround depth of dents as discussed in chapter 3.

d/D	D/t		X46			X65			X80			X100	
(%)		H₀	H _f	H₀/H _f	Ho	H _f	H₀/H _f	Ho	H _f	H₀/H _f	H₀	H _f	H₀/H _f
2	18.6	1.90	1.70	1.12	1.60	1.50	1.07	2.30	2.10	1.10	2.30	2.00	1.15
	25	1.80	1.60	1.13	2.00	1.80	1.11	1.60	1.40	1.14	2.30	1.90	1.21
	32	2.20	1.90	1.16	1.80	1.40	1.29	2.20	1.80	1.22	1.80	1.40	1.29
	40	1.70	1.40	1.21	1.60	1.30	1.23	2.20	1.70	1.29	2.00	1.40	1.43
	50	1.80	1.40	1.29	1.60	1.20	1.33	2.30	1.70	1.35	1.90	1.30	1.46
	62	1.80	1.30	1.38	2.50	1.60	1.56	2.20	1.40	1.57	2.10	1.20	1.75
	80	2.20	1.40	1.57	2.30	1.80	1.28	2.60	1.40	1.86	1.30	0.70	1.86
	96	1.90	1.10	1.73	2.10	1.10	1.91	2.60	1.10	2.36	1.60	0.70	2.29
5	18.6	4.90	4.40	1.11	4.50	4.00	1.13	5.00	4.40	1.14	5.80	4.70	1.23
	25	5.70	4.70	1.21	4.60	3.80	1.21	5.40	4.00	1.35	5.70	4.20	1.36
	32	4.30	3.40	1.26	4.60	2.70	1.70	5.00	3.70	1.35	5.00	3.30	1.52
	40	5.30	3.70	1.43	4.60	3.20	1.44	5.10	3.40	1.50	5.30	2.90	1.83
	50	4.40	2.90	1.52	4.70	2.80	1.68	5.50	3.10	1.77	4.90	2.30	2.13
	62	5.00	2.60	1.92	4.80	2.50	1.92	5.80	2.60	2.23	5.00	1.90	2.63
	80	4.60	2.10	2.19	5.50	2.10	2.62	5.50	2.00	2.75	4.70	1.40	3.36
	96	4.90	1.80	2.72	5.60	1.90	2.95	5.60	1.70	3.29	3.90	1.60	2.44
7	18.6	7.20	6.20	1.16	7.00	5.90	1.19	7.80	6.50	1.20	7.90	6.10	1.30
	25	6.90	5.50	1.25	7.30	5.40	1.35	7.50	5.70	1.32	7.50	5.10	1.47
	32	6.00	4.40	1.36	6.60	3.00	2.20	7.20	4.80	1.50	7.10	4.20	1.69
	40	6.70	4.20	1.60	6.90	3.90	1.77	7.40	4.20	1.76	7.30	3.50	2.09
	50	7.00	3.70	1.89	6.60	3.30	2.00	7.70	3.50	2.20	6.90	2.80	2.46
	62	6.90	3.10	2.23	6.90	2.90	2.38	7.70	3.00	2.57	7.10	2.30	3.09

Dome models

	80	7.00	2.50	2.80	7.00	2.40	2.92	7.50	2.40	3.13	6.50	1.70	3.82
	96	7.00	2.10	3.33	7.60	2.20	3.45	7.70	2.10	3.67	6.20	1.40	4.43
10	18.6	9.60	7.90	1.22	9.10	7.10	1.28	10.20	8.10	1.26	10.80	7.70	1.40
	25	9.50	6.90	1.38	10.10	6.40	1.58	10.80	7.20	1.50	11.00	6.40	1.72
	32	9.10	5.70	1.60	9.90	3.00	3.30	10.50	5.80	1.81	10.20	5.00	2.04
	40	10.30	5.20	1.98	9.60	4.40	2.18	10.50	4.90	2.14	9.60	4.00	2.40
	50	9.40	4.20	2.24	9.90	3.80	2.61	10.80	4.10	2.63	9.50	3.20	2.97
	62	9.70	3.60	2.69	10.50	3.40	3.09	10.60	3.50	3.03	9.40	2.60	3.62
	80	9.80	3.00	3.27	10.00	2.80	3.57	10.60	2.90	3.66	9.10	2.10	4.33
	96	9.90	2.80	3.54	10.80	2.90	3.72	11.30	2.80	4.04	10.10	2.20	4.59

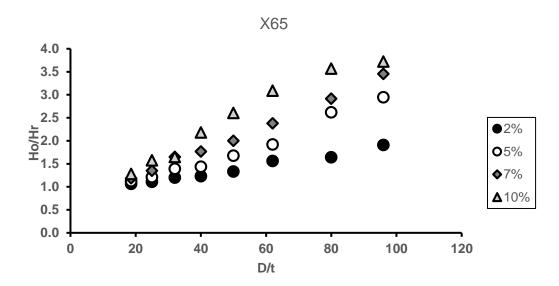
Bar models

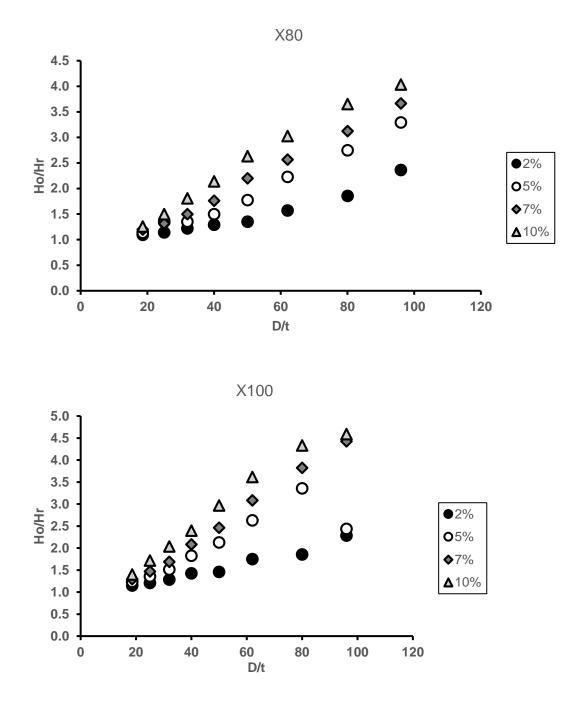
d/D	D/t		X46			X65			X80		X100		
(%)		H₀	H _f	H _o /H _f	H₀	H _f	H _o /H _f	H₀	H _f	H _o /H _f	H₀	H _f	H₀/H _f
2	18.6	1.80	1.40	1.29	1.90	1.50	1.27	1.90	1.50	1.27	1.50	1.10	1.36
	25	1.90	1.50	1.27	1.90	1.40	1.36	1.80	1.30	1.38	1.70	1.10	1.55
	32	2.10	1.40	1.50	1.90	1.30	1.46	2.00	1.40	1.43	1.80	1.10	1.64
	40	2.10	1.40	1.50	1.90	1.20	1.58	1.90	1.20	1.58	2.00	1.10	1.82
	50	1.90	1.20	1.58	1.80	1.10	1.64	1.90	1.10	1.73	1.90	1.10	1.73
	62	2.20	1.30	1.69	1.90	1.10	1.73	2.10	1.20	1.75	1.80	0.90	2.00
	80	1.60	0.90	1.78	2.10	1.10	1.91	2.10	1.20	1.75	1.60	0.80	2.00
	96	1.80	1.00	1.80	2.40	1.40	1.71	1.90	1.10	1.73	1.50	0.80	1.88
5	18.6	5.00	3.60	1.39	4.70	3.30	1.42	5.30	3.50	1.51	4.60	2.90	1.59
	25	4.80	3.10	1.55	4.70	2.90	1.62	5.00	2.90	1.72	5.00	2.70	1.85
	32	5.10	2.80	1.82	4.80	2.70	1.78	5.00	2.70	1.85	5.30	2.60	2.04
	40	5.30	2.80	1.89	4.80	2.50	1.92	4.90	2.50	1.96	5.30	2.50	2.12
	50	4.80	2.50	1.92	4.70	2.50	1.88	5.40	2.60	2.08	5.10	2.30	2.22
	62	5.10	2.50	2.04	5.30	2.60	2.04	6.00	2.60	2.31	4.50	2.10	2.14
	80	4.60	2.30	2.00	5.30	2.40	2.21	5.60	2.40	2.33	4.60	1.90	2.42
	96	5.10	2.40	2.13	5.20	2.20	2.36	5.90	2.30	2.57	4.40	1.80	2.44

	1	1						1					
7	18.6	7.10	4.60	1.54	6.50	4.10	1.59	7.30	4.30	1.70	7.10	4.00	1.78
	25	7.40	4.10	1.80	6.70	3.60	1.86	7.00	3.70	1.89	7.20	3.50	2.06
	32	7.40	3.60	2.06	6.20	3.20	1.94	6.90	3.30	2.09	7.10	3.20	2.22
	40	7.30	3.30	2.21	7.00	3.20	2.19	7.50	3.30	2.27	7.00	2.90	2.41
	50	6.30	3.00	2.10	7.20	3.10	2.32	7.80	3.10	2.52	7.00	2.80	2.50
	62	7.30	3.00	2.43	6.80	2.90	2.34	7.30	2.90	2.52	6.30	2.50	2.52
	80	6.30	2.80	2.25	7.70	2.90	2.66	6.70	2.60	2.58	6.30	2.40	2.63
	96	6.80	2.80	2.43	7.50	2.90	2.59	7.60	2.80	2.71	7.30	2.50	2.92
10	18.6	10.50	5.90	1.78	9.80	5.20	1.88	9.50	5.00	1.90	10.00	5.60	1.79
	25	9.60	4.70	2.04	10.20	4.60	2.22	9.70	4.40	2.20	10.20	4.30	2.37
	32	10.10	4.20	2.40	10.60	4.10	2.59	9.90	3.90	2.54	10.40	3.80	2.74
	40	10.60	3.90	2.72	8.70	3.50	2.49	10.60	3.70	2.86	10.20	3.40	3.00
	50	11.40	3.70	3.08	9.10	3.30	2.76	11.00	3.50	3.14	9.70	3.10	3.13
	62	9.60	3.30	2.91	9.80	3.30	2.97	11.20	3.50	3.20	10.30	3.20	3.22
	80	10.50	3.50	3.00	10.00	3.50	2.86	10.60	3.60	2.94	9.00	2.90	3.10
	96	11.00	3.60	3.06	11.00	3.80	2.89	11.40	3.80	3.00	10.50	3.30	3.18

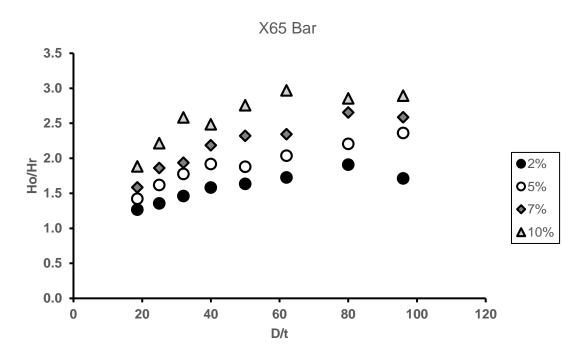
B.1 Effect of pipe goemtery on rerounding

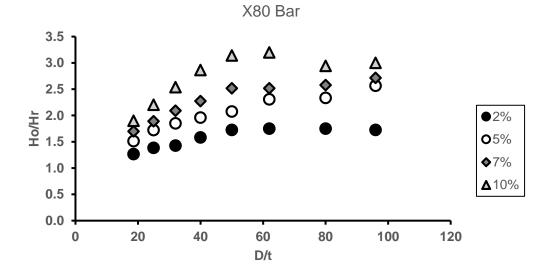
B.1.1 Effect on circumferential dents

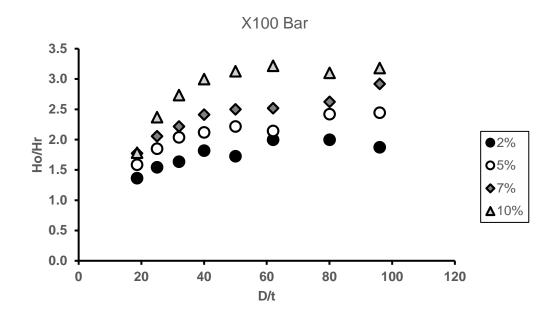




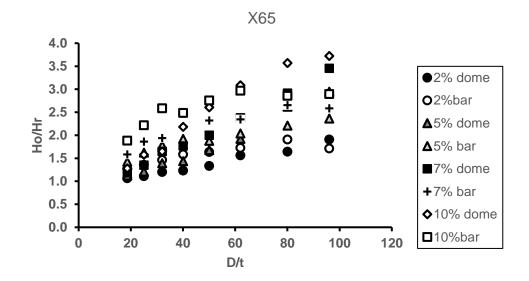
B.1.2 Effect on longitudinal dents

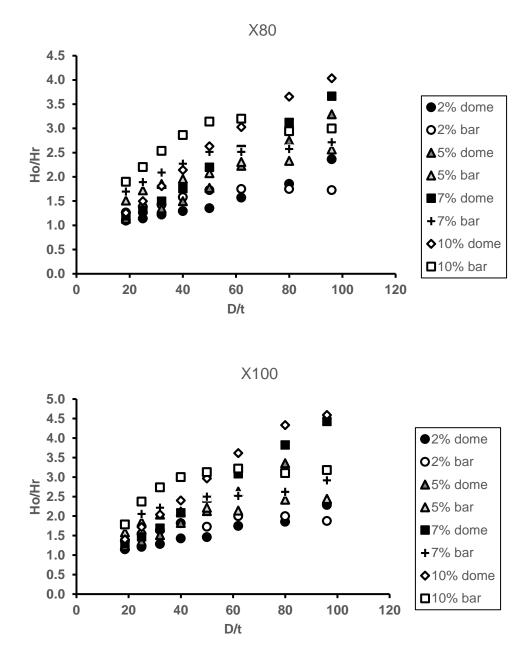






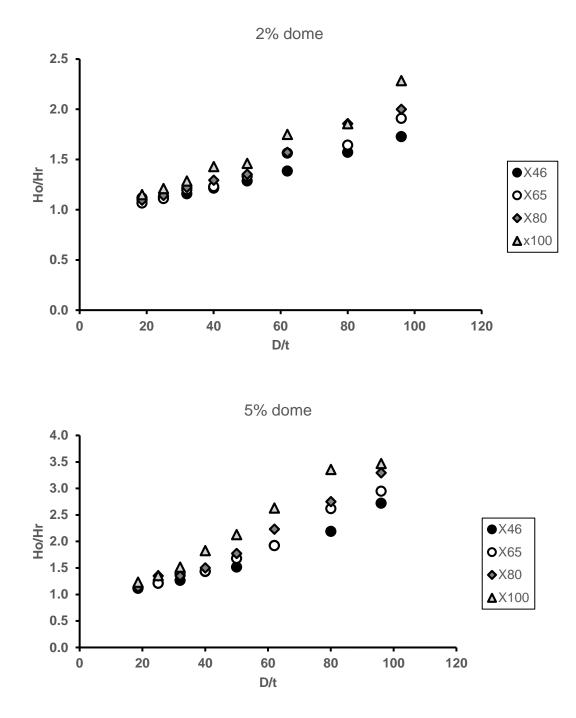
B.2 Effect of dent goemtery on rerounding

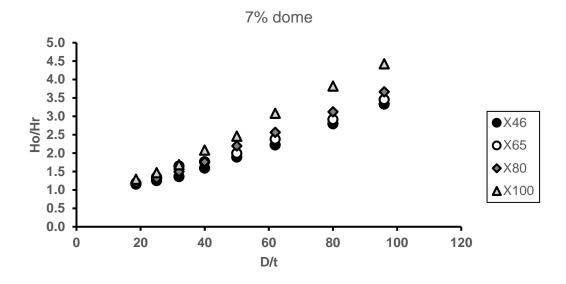




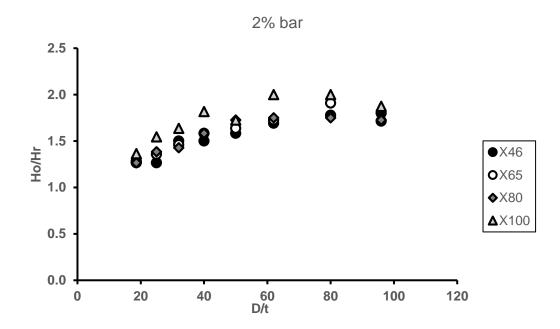
B.3 Effect of pipe grade on rerounding

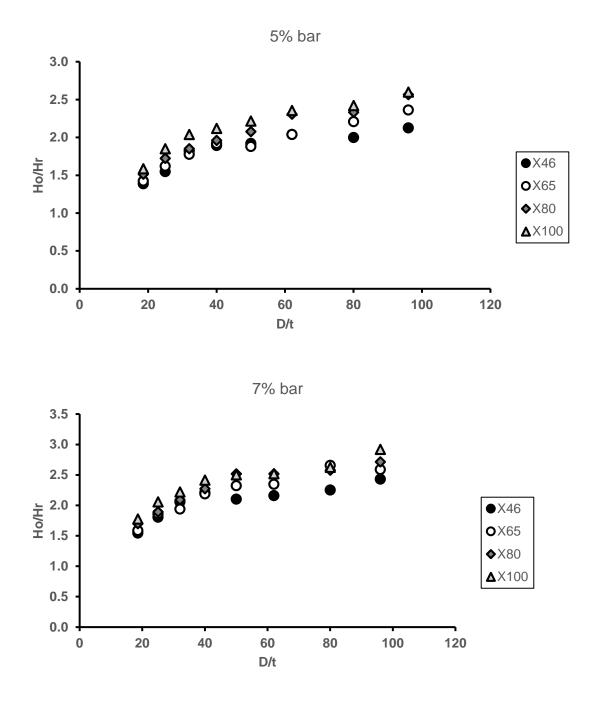










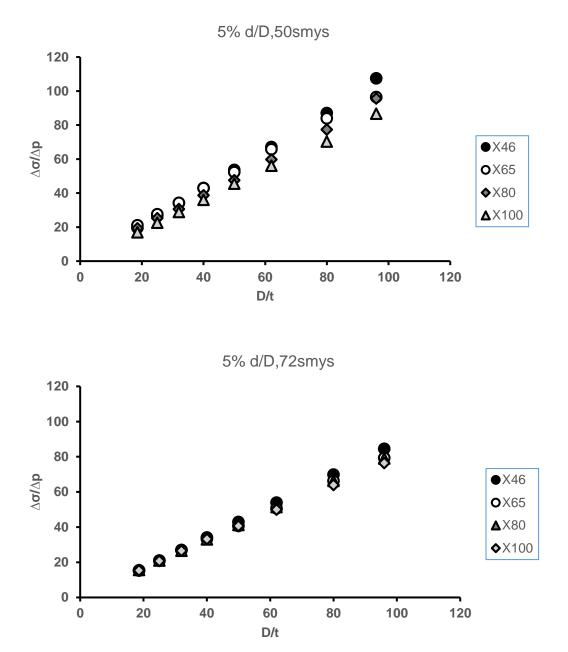


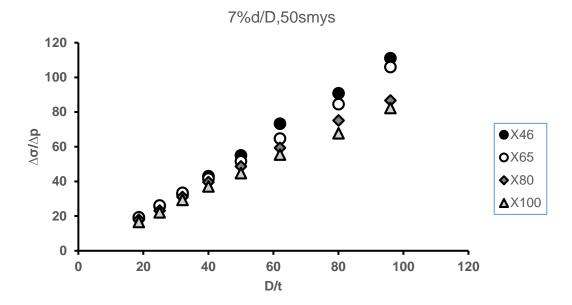
Appendix C SCF Results

This section shows other graphs illustrating the effects of pipe geometry and pipe grades on the SCF in dented pipelines as discussed in chapter 4.it shows the results for different dent depths at different pressure ranges for both the dome and bar dent.

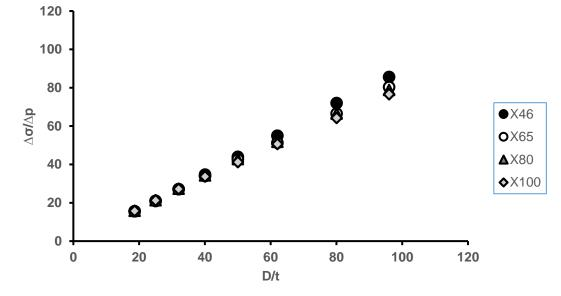
C.1 Effect of pipe goemtery and pipe grade on SCF

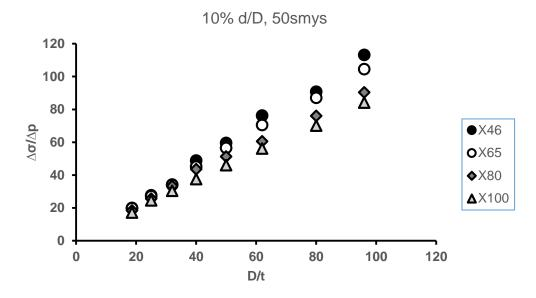
C.1.1 Effect on dome dents



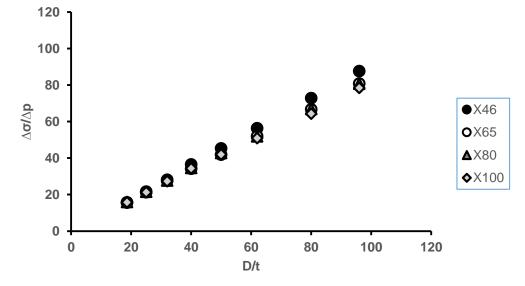


7% d/D,72smsys

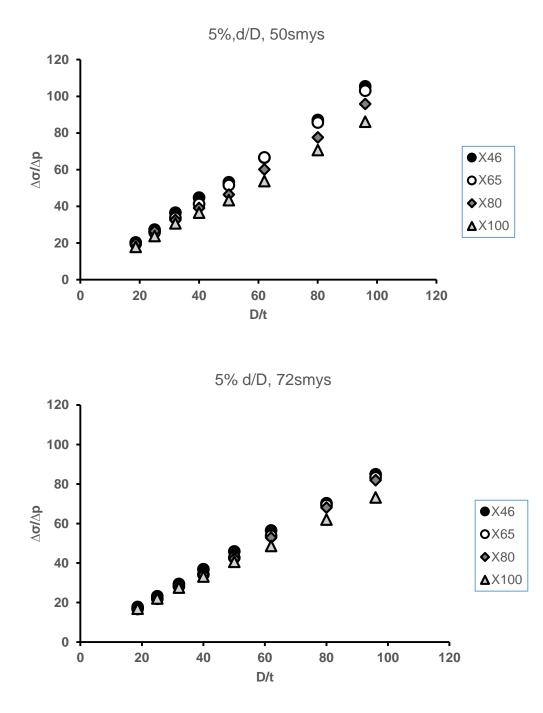


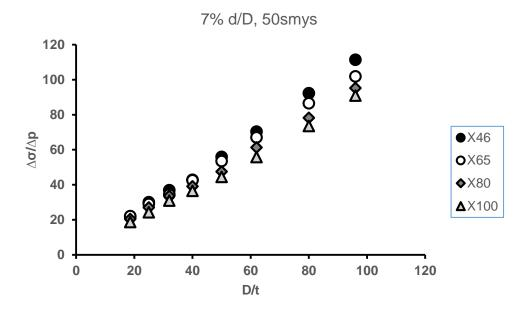


10% d/D, 72smsys

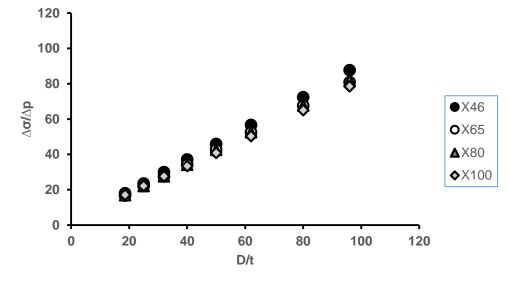


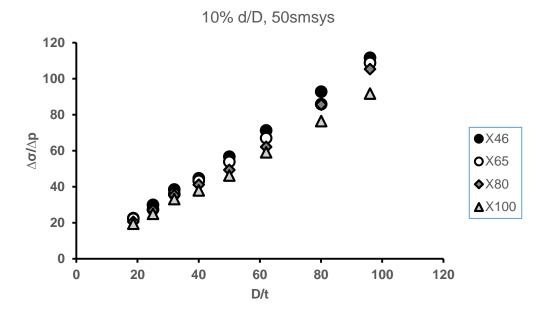
C.1.2 Effect on bar dents

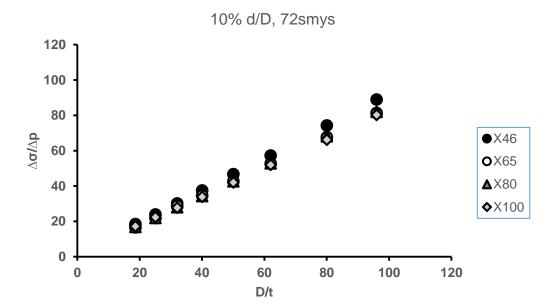




7% d/D, 72smys





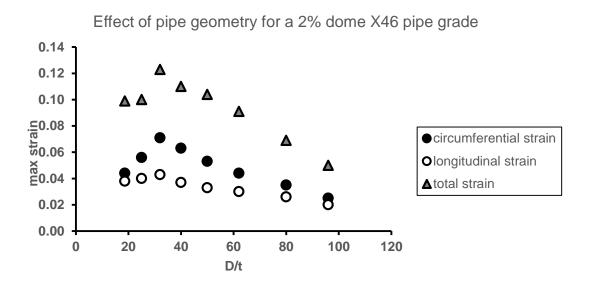


Appendix D Strain Results

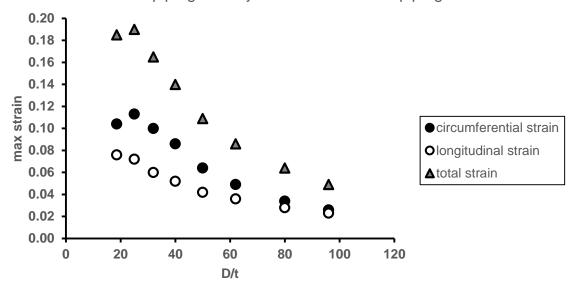
This section shows the other graphs illustrating the effects of pipe geometry and pipe grades on the maximum strain for both the dome and bar dents as discussed in chapter 5. It compares the effect on different dent depths.

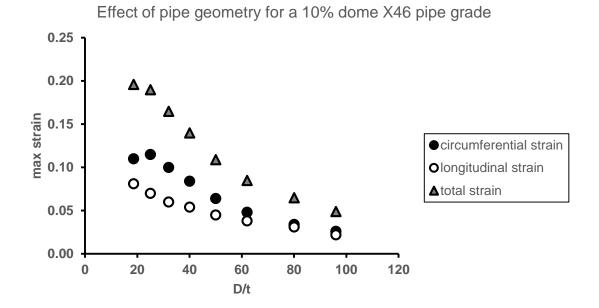
D.1 Effect of pipe goemtery on Strain

D.1.1 Effect on dome dents

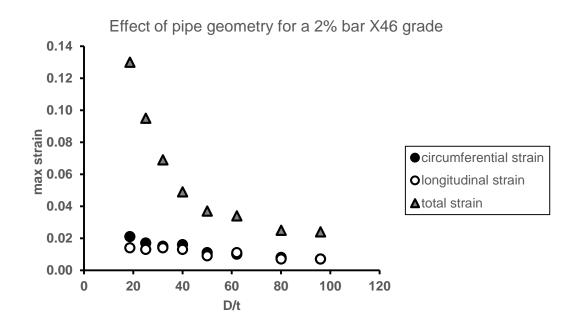


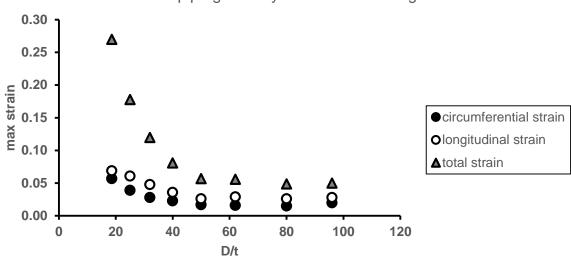
Effect of pipe geometry for a 7% dome X46 pipe grade



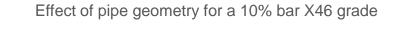


D.1.2 Effect on bar dents

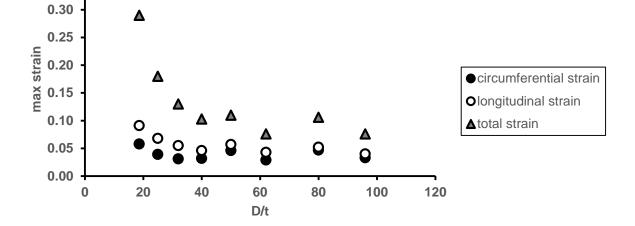




Effect of pipe geometry for a 7% bar X46 grade



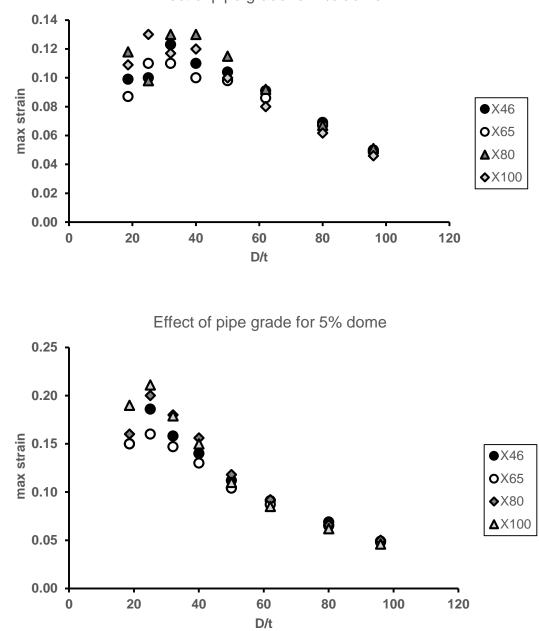
0.35

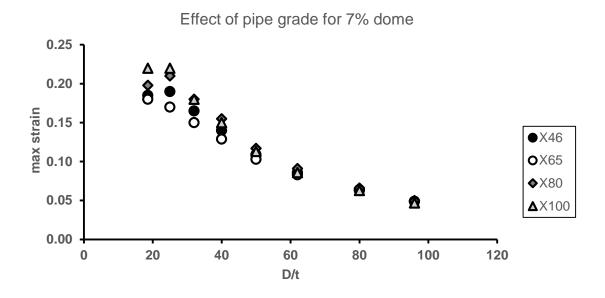


D.2 Effect of pipe grade on Strain

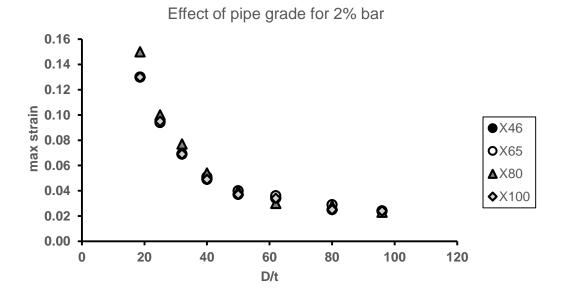
D.2.1 Effect on dome dents

Effect of pipe grade for 2% dome

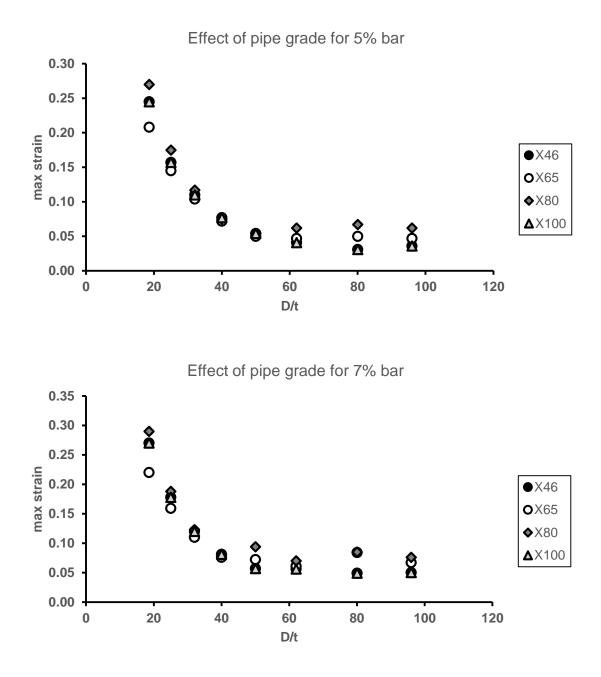




D.2.2 Effect on bar dents



183



Appendix E Ansys mechanical APDL log file

This section shows the Ansys parametric design language (APDL) used for modelling both the dome and the bar dents. With APDL, several models can be created by changing the parameters highlighted in red and copying and pasting in the command window. The APDL file also contains comments highlighting the purpose of a particular command in order to help a first time user understand the command. The comments section begins with an exclamation mark(!) followed by the word comment and this is not part of the codes.it should be noted that sentences in italics are not part of the codes and is only used to describe a particular command or variable

E.1 Apdl file for a dome dent

! comments: setting preferences- the below codes helps select static structural analysis by disabling every other analysis settings, static structural is set as 1 and all other analysis set as 0 as shown by the red highlights

/NOPR KEYW, PR SET, 1 KEYW, PR_STRUC, 1 KEYW, PR_THERM, 0 KEYW, PR_FLUID, 0 KEYW, PR_ELMAG, 0 KEYW,MAGNOD,0 KEYW, MAGEDG, 0 KEYW, MAGHFE, 0 KEYW,MAGELC,0 KEYW, PR_MULTI, 0 /GO 1* /COM, /COM,Preferences for GUI filtering have been set to display: /COM, Structural

! comments: Selecting elements; This is the section where elements are selected

```
/PREP7

!*

ET,1,SOLID186

!*

ET,2,TARGE170

!*

ET,3,CONTA174

!*
```

! comments: defining real constant; for older version of ansys, the real constants of element needs to be defined, however, some of the new elements do not require real constants

R,1, , , !* R,2,,,, ,, RMORE,,,,,, RMORE,,,,,, RMORE,,,,,, RMORE,,,,,, !*

! comments: defining material properties; here the material model and properties are defined

MPTEMP,,,,,,, MPTEMP,1,0 MPDATA,EX,1,,210000 ! Young's modulus MPDATA, PRXY, 1,, 0.3 ! Poisson ratio TB,KINH,1,1,11,0 TBTEMP,0 TBPT,,0.002211904762,464.5 ! stress-strain data TBPT,,0.05,560 TBPT,,0.1,625 TBPT,,0.2,690 TBPT,,0.3,750 TBPT,,0.4,775 TBPT,,0.5,800 TBPT,,0.6,825 TBPT,,0.8,860 TBPT,,0.9,880 TBPT,,1,900

! comments: defining key points; this is the point where the geometry creation starts, four key points are created with the first key point starting from the origin as indicated as 0,0,0. The second key point shows the thickness of the pipe. The 3rd and 4th key point completes the quarter symmetry of the pipe

K,1,0,0,0, K,2,0,17.399,0, K,3,0,306.221,0, K,4,0,323.62,0, KPLOT

! comments: key points 5,6 and 7 defines the radius of the outer and inner wall of the pipe. These points are created in order to be able to create arcs joining the points

K,5,161.81,161.81,0, K,6,144.411,161.81,0, K,7,0,161.81,0,

! comments: Creating lines between key points

LSTR, 1, 2 LSTR, 3, 4 !*

! comments: creating arcs between key points

LARC,4,5,7,161.81, ! radius of outer wall 1* LARC,1,5,7,161.81, 1* ! radius of inner wall LARC, 3, 6, 7, 144.411, !* LARC, 6, 2, 7, 144.411, LSTR, 5 6, LPLOT /PNUM,KP,0 /PNUM,LINE,1 /PNUM,AREA,0 /PNUM,VOLU,0

/PNUM,NODE,0 /PNUM,TABN,0 /PNUM,SVAL,0 /NUMBER,0 !* /PNUM,ELEM,0 /REPLOT !*

! comments :creating areas between lines

al,2,3,5,7 al,1,4,6,7

! comments: Extruding areas; the areas are extruded 3 times to create the 3 different volumes. Both the upper and lower half needs to be extruded

VOFFST,1,328.605,,

VOFFST, 3, 200, ,

VOFFST,8,721.395, ,

VOFFST,2,328.605, ,

VOFFST,18,200, ,

VOFFST,23,721.395, ,

! comments: Creating key point to draw dome indenter

K,100,0,323.62,, K,101,0,433.355,, K,102,109.535,433.355, ! start of the key point which is at the top of the pipe in order to simulate contact

! comments: creating lines between key points

LSTR, 100, 101 LSTR, 101, 102 !*

! comments: creating arc between key points

LARC,102,100,101,109.535,

! radius of the dome

LPLOT al,56,57,58

FLST,2,1,5,ORDE,1 FITEM,2,33 FLST,8,2,3 FITEM,8,101 FITEM,8,100 VROTAT,P51X, , , , , , P51X, ,360,4,

FLST,2,3,6,ORDE,2 FITEM,2,7 FITEM,2,-9

! comments: deleting unwanted volume

VDELE,P51X, , ,1 APLOT LPLOT VPLOT ! comments: defining element size for indenter

ESIZE,10,0, ! element size MSHAPE,0,3D MSHKEY,1 1* CM,_Y,VOLU VSEL, , , , , 10 CM,_Y1,VOLU 10 CHKMSH, 'VOLU' CMSEL,S,_Y 1* ! comments: meshing the indenter VMESH,_Y1 !* CMDELE,_Y CMDELE,_Y1 CMDELE,_Y2 1* VPLOT ! comments: adding the three volumes in the pipe vadd,3,6 vadd,2,5 vadd,1,4 VPLOT LPLOT FLST,5,4,4,ORDE,4 FITEM, 5, 12 FITEM,5,-13 FITEM,5,36 FITEM, 5, -37 CM,_Y,LINE LSEL, , , , ,P51X CM,_Y1,LINE CMSEL,,_Y !* FLST,5,4,4,ORDE,4 FITEM,5,12 FITEM,5,-13 FITEM,5,36 FITEM,5,-37 CM,_Y,LINE LSEL, , , , ,P51X CM,_Y1,LINE CMSEL,,_Y !* ! comments: line sizing; this is the point where the lines are divided to create the number of elements and bias LESIZE,_Y1, , ,80,3, , , ,1 !* FLST,5,4,4,ORDE,4

! 80 is the number of division and 3 is the bias factor

FITEM,5,3 FITEM,5,5 FITEM,5,9 FITEM,5,11 CM,_Y,LINE LSEL, , , , ,P51X CM,_Y1,LINE CMSEL,,_Y

!* LESIZE,_Y1, , ,30, , , , ,1 1* FLST,5,4,4,ORDE,4 FITEM,5,4 FITEM,5,6 FITEM,5,49 FITEM,5,-50 CM,_Y,LINE LSEL, , , , ,P51X CM,_Y1,LINE CMSEL,,_Y !* LESIZE,_Y1, , ,20, , , , ,1 FLST,5,4,4,ORDE,4 FITEM,5,1 FITEM,5,-2 FITEM,5,8 FITEM,5,32 CM,_Y,LINE LSEL, , , ,P51X CM,_Y1,LINE CMSEL,,_Y !* LESIZE,_Y1, , ,6, , , , ,1 !* CM,_Y,VOLU VSEL, , , , 2 CM,_Y1,VOLU CHKMSH,'VOLU' CMSEL,S,_Y !*

! comments: meshing the main volume of the pipe

VSWEEP,_Y1 !* CMDELE,_Y CMDELE,_Y1 CMDELE,_Y2 !* VPLOT

! comment: defining element size for the other volumes

ESIZE,60,0, ! element size VPLOT FLST,5,2,6,0RDE,2 FITEM,5,3 FITEM,5,7 CM,_Y,VOLU VSEL, , , ,P51X CM,_Y1,VOLU CHKMSH,'VOLU' CMSEL,S,_Y !*

! comments: meshing other volumes

VSWEEP,_Y1 !* CMDELE,_Y CMDELE,_Y1 CMDELE,_Y2 !* ! comments: selecting the target area

/REPLO NSLA,S,1 NPLOT

! comments: selecting target nodes from the area

FLST,5,784,1,ORDE,5 FITEM,5,2 FITEM,5,38 FITEM,5,-73 FITEM,5,-1531 NSEL,R, , ,P51X CM,target,NODE CMSEL,A,target /MREP,EPLOT ALLSEL,ALL VPLOT

! comments: selecting contact nodes

NSEL,S,LOC,X,0,161.81 NPLOT NSEL,R,LOC,Y,306.221,323.62 NPLOT NSEL,R,LOC,Z,0,-140 NPLOT ! location on the x axis
! location on the y axis
! location on the Z axis

! comments: automatically selected nodes based on the location selected(no need to copy and paste as it automatically generated using the above commands)

FLST,5,7547,1,ORDE,897 FITEM,5,785 FITEM, 5, 14499 FITEM, 5, -14543 FITEM, 5, 14613 FITEM,5,-14702 FITEM,5,14737 FITEM,5,-14781 FITEM,5,14851 FITEM, 5, -14940 FITEM,5,14975 FITEM,5,-15019 FITEM,5,15089 FITEM,5,-15178 FITEM,5,15213 FITEM,5,-15257 FITEM, 5, 15327 FITEM,5,-15416 FITEM,5,15451 FITEM,5,-15495 FITEM,5,15565 FITEM,5,-15654 FITEM,5,15689 FITEM,5,-15891 FITEM, 5, 15899 FITEM,5,-15905 FITEM,5,16288 FITEM,5,-16295 FITEM,5,16339 FITEM,5,-16354

FITEM,5,16377
$111 \pm 101, 5, 10577$
FITEM,5,-16383
FITEM,5,16429
FITEM,5,-16442
111 - 101, 5, -10442
FITEM,5,16466
FITEM,5,-16471 FITEM,5,16519
FITEM 5 16519
111 LIVI, 5, 10515
FITEM,5,-16530
FITEM,5,16555
LITEN E 16EEO
FITEM,5,-16559
FITEM.5.16609
FITEM,5,-16618
FITEM,5,16644 FITEM,5,-16647
FITEM 5 -16647
FITEM,5,16700
FITEM,5,-16706
FITEM 5 16734
111 LW, 5, 107 54
FITEM,5,16734 FITEM,5,-16735
FITEM,5,16765
FITEM 5 16791
11 LIVI, 3, -10/01
FITEM 5 17349
FITEM,5,-16781 FITEM,5,17349 FITEM,5,-17356
FIIEM,5,-17356
FITEM,5,17399
FITEM 5 -17415
FITEM,5,-17415 FITEM,5,17437
FITEM,5,17437
FITEM,5,-17444
FITEM,5,17487
EITEM 5 17502
FITEM,5,-17503 FITEM,5,17525
FITEM.5.17525
FITEM,5,-17532
EITEM 5 17575
FITEM,5,17575
FITEM,5,-17591
FITEM,5,17613
FITEM,5,-17620
111 LIVI, 3, -17 020
FITEM 5 17663
LITEME 17670
FITEM,5,17663 FITEM,5,-17679
FITEM,5,-17679
FITEM,5,17701
FITEM,5,17701
FITEM,5,17701 FITEM,5,-17708
FITEM,5,17701 FITEM,5,-17708
FITEM,5,17701 FITEM,5,-17708
FITEM,5,17701 FITEM,5,-17708 FITEM,5,17751 FITEM,5,-17767
FITEM,5,17701 FITEM,5,-17708 FITEM,5,17751 FITEM,5,-17767 FITEM,5,17789
FITEM,5,17701 FITEM,5,-17708 FITEM,5,17751 FITEM,5,-17767 FITEM,5,17789 FITEM,5,-17796 FITEM,5,17839 FITEM,5,-17855
FITEM,5,17701 FITEM,5,-17708 FITEM,5,17751 FITEM,5,-17767 FITEM,5,17789 FITEM,5,-17796 FITEM,5,17839 FITEM,5,-17855
FITEM,5,17701 FITEM,5,-17708 FITEM,5,17751 FITEM,5,-17767 FITEM,5,17789 FITEM,5,-17796 FITEM,5,17839 FITEM,5,-17855 FITEM,5,17877
FITEM,5,17701 FITEM,5,-17708 FITEM,5,17751 FITEM,5,17767 FITEM,5,17789 FITEM,5,17789 FITEM,5,17839 FITEM,5,17855 FITEM,5,17877 FITEM,5,-17884
FITEM,5,17701 FITEM,5,-17708 FITEM,5,17751 FITEM,5,17767 FITEM,5,17789 FITEM,5,17789 FITEM,5,17839 FITEM,5,17855 FITEM,5,17877 FITEM,5,-17884
FITEM,5,17701 FITEM,5,-17708 FITEM,5,17751 FITEM,5,17767 FITEM,5,17789 FITEM,5,17789 FITEM,5,17839 FITEM,5,17855 FITEM,5,17877 FITEM,5,-17884 FITEM,5,17927
FITEM,5,17701 FITEM,5,-17708 FITEM,5,17751 FITEM,5,17767 FITEM,5,17789 FITEM,5,17789 FITEM,5,17839 FITEM,5,17855 FITEM,5,17877 FITEM,5,-17884 FITEM,5,17927
FITEM,5,17701 FITEM,5,-17708 FITEM,5,17751 FITEM,5,17767 FITEM,5,17789 FITEM,5,17789 FITEM,5,17839 FITEM,5,17855 FITEM,5,17877 FITEM,5,17844 FITEM,5,17927 FITEM,5,-17943
FITEM,5,17701 FITEM,5,-17708 FITEM,5,17751 FITEM,5,17767 FITEM,5,17789 FITEM,5,17789 FITEM,5,17839 FITEM,5,17855 FITEM,5,17877 FITEM,5,17844 FITEM,5,17927 FITEM,5,17943 FITEM,5,17965
FITEM,5,17701 FITEM,5,-17708 FITEM,5,17751 FITEM,5,17767 FITEM,5,17789 FITEM,5,17789 FITEM,5,17839 FITEM,5,17855 FITEM,5,17877 FITEM,5,17844 FITEM,5,17927 FITEM,5,17943 FITEM,5,17965
FITEM,5,17701 FITEM,5,-17708 FITEM,5,17751 FITEM,5,17767 FITEM,5,17789 FITEM,5,17789 FITEM,5,17839 FITEM,5,17855 FITEM,5,17877 FITEM,5,17844 FITEM,5,17927 FITEM,5,17943 FITEM,5,17965
FITEM,5,17701 FITEM,5,-17708 FITEM,5,17751 FITEM,5,17767 FITEM,5,17789 FITEM,5,17789 FITEM,5,17839 FITEM,5,17855 FITEM,5,17877 FITEM,5,17877 FITEM,5,17927 FITEM,5,17965 FITEM,5,17972 FITEM,5,17972 FITEM,5,178015
FITEM,5,17701 FITEM,5,-17708 FITEM,5,17751 FITEM,5,17767 FITEM,5,17789 FITEM,5,17789 FITEM,5,17839 FITEM,5,17855 FITEM,5,17877 FITEM,5,17877 FITEM,5,17927 FITEM,5,17965 FITEM,5,17972 FITEM,5,17972 FITEM,5,178015
FITEM,5,17701 FITEM,5,-17708 FITEM,5,17751 FITEM,5,17767 FITEM,5,17789 FITEM,5,17789 FITEM,5,17839 FITEM,5,17837 FITEM,5,17877 FITEM,5,17844 FITEM,5,17927 FITEM,5,17943 FITEM,5,17965 FITEM,5,17972 FITEM,5,18015 FITEM,5,18031
FITEM,5,17701 FITEM,5,-17708 FITEM,5,17751 FITEM,5,17767 FITEM,5,17789 FITEM,5,17789 FITEM,5,17839 FITEM,5,17837 FITEM,5,17877 FITEM,5,17844 FITEM,5,17927 FITEM,5,17943 FITEM,5,17965 FITEM,5,17972 FITEM,5,18015 FITEM,5,18031
FITEM,5,17701 FITEM,5,-17708 FITEM,5,17751 FITEM,5,17767 FITEM,5,17789 FITEM,5,17789 FITEM,5,17839 FITEM,5,17839 FITEM,5,17877 FITEM,5,17877 FITEM,5,17943 FITEM,5,17965 FITEM,5,17972 FITEM,5,18015 FITEM,5,18031 FITEM,5,18053
FITEM,5,17701 FITEM,5,-17708 FITEM,5,17751 FITEM,5,17767 FITEM,5,17789 FITEM,5,17789 FITEM,5,17839 FITEM,5,17855 FITEM,5,17877 FITEM,5,17877 FITEM,5,17943 FITEM,5,17943 FITEM,5,17972 FITEM,5,17972 FITEM,5,18015 FITEM,5,18053 FITEM,5,18060
FITEM,5,17701 FITEM,5,-17708 FITEM,5,17751 FITEM,5,17767 FITEM,5,17789 FITEM,5,17789 FITEM,5,17839 FITEM,5,17855 FITEM,5,17877 FITEM,5,17877 FITEM,5,17943 FITEM,5,17943 FITEM,5,17972 FITEM,5,17972 FITEM,5,18015 FITEM,5,18053 FITEM,5,18060
FITEM,5,17701 FITEM,5,-17708 FITEM,5,17751 FITEM,5,17767 FITEM,5,17789 FITEM,5,17789 FITEM,5,17839 FITEM,5,17839 FITEM,5,17855 FITEM,5,17877 FITEM,5,17943 FITEM,5,17965 FITEM,5,17972 FITEM,5,18015 FITEM,5,18031 FITEM,5,18060 FITEM,5,18103
FITEM,5,17701 FITEM,5,-17708 FITEM,5,17751 FITEM,5,17767 FITEM,5,17789 FITEM,5,17789 FITEM,5,17839 FITEM,5,17839 FITEM,5,17855 FITEM,5,17877 FITEM,5,17943 FITEM,5,17943 FITEM,5,17965 FITEM,5,17972 FITEM,5,18015 FITEM,5,18031 FITEM,5,18060 FITEM,5,18103 FITEM,5,18103 FITEM,5,18119
FITEM,5,17701 FITEM,5,-17708 FITEM,5,17751 FITEM,5,17767 FITEM,5,17789 FITEM,5,17789 FITEM,5,17839 FITEM,5,17839 FITEM,5,17855 FITEM,5,17877 FITEM,5,17943 FITEM,5,17943 FITEM,5,17965 FITEM,5,17972 FITEM,5,18015 FITEM,5,18031 FITEM,5,18060 FITEM,5,18103 FITEM,5,18103 FITEM,5,18119
FITEM,5,17701 FITEM,5,-17708 FITEM,5,17751 FITEM,5,17767 FITEM,5,17789 FITEM,5,17789 FITEM,5,17839 FITEM,5,17839 FITEM,5,17855 FITEM,5,17877 FITEM,5,17943 FITEM,5,17943 FITEM,5,17965 FITEM,5,17972 FITEM,5,18015 FITEM,5,18031 FITEM,5,18060 FITEM,5,18103 FITEM,5,18103 FITEM,5,18119
FITEM,5,17701 FITEM,5,-17708 FITEM,5,17751 FITEM,5,17767 FITEM,5,17789 FITEM,5,17789 FITEM,5,17839 FITEM,5,17839 FITEM,5,17855 FITEM,5,17877 FITEM,5,17943 FITEM,5,17943 FITEM,5,17965 FITEM,5,17972 FITEM,5,18015 FITEM,5,18031 FITEM,5,18060 FITEM,5,18103 FITEM,5,18103 FITEM,5,18119
FITEM,5,17701 FITEM,5,-17708 FITEM,5,17751 FITEM,5,17767 FITEM,5,17789 FITEM,5,17789 FITEM,5,17839 FITEM,5,17839 FITEM,5,17855 FITEM,5,17877 FITEM,5,17877 FITEM,5,17943 FITEM,5,17965 FITEM,5,17972 FITEM,5,18015 FITEM,5,18031 FITEM,5,18060 FITEM,5,18103 FITEM,5,18119 FITEM,5,18141 FITEM,5,18144
FITEM,5,17701 FITEM,5,-17708 FITEM,5,17751 FITEM,5,17767 FITEM,5,17789 FITEM,5,17789 FITEM,5,17839 FITEM,5,17839 FITEM,5,17855 FITEM,5,17877 FITEM,5,17877 FITEM,5,17927 FITEM,5,17943 FITEM,5,17965 FITEM,5,17972 FITEM,5,18015 FITEM,5,18031 FITEM,5,18060 FITEM,5,18103 FITEM,5,18119 FITEM,5,18141 FITEM,5,18141 FITEM,5,18141 FITEM,5,18141
FITEM,5,17701 FITEM,5,-17708 FITEM,5,17751 FITEM,5,17767 FITEM,5,17789 FITEM,5,17789 FITEM,5,17839 FITEM,5,17839 FITEM,5,17855 FITEM,5,17877 FITEM,5,17877 FITEM,5,17927 FITEM,5,17943 FITEM,5,17965 FITEM,5,17972 FITEM,5,18015 FITEM,5,18031 FITEM,5,18060 FITEM,5,18103 FITEM,5,18119 FITEM,5,18141 FITEM,5,18141 FITEM,5,18141 FITEM,5,18141
FITEM,5,17701 FITEM,5,-17708 FITEM,5,17751 FITEM,5,17767 FITEM,5,17789 FITEM,5,17789 FITEM,5,17839 FITEM,5,17839 FITEM,5,17855 FITEM,5,17877 FITEM,5,17877 FITEM,5,17927 FITEM,5,17943 FITEM,5,17965 FITEM,5,17972 FITEM,5,18015 FITEM,5,18015 FITEM,5,18031 FITEM,5,18103 FITEM,5,18103 FITEM,5,18119 FITEM,5,18141 FITEM,5,18191 FITEM,5,18207
FITEM,5,17701 FITEM,5,-17708 FITEM,5,17751 FITEM,5,17767 FITEM,5,17789 FITEM,5,17789 FITEM,5,17839 FITEM,5,17855 FITEM,5,17857 FITEM,5,17877 FITEM,5,17927 FITEM,5,17943 FITEM,5,17965 FITEM,5,17972 FITEM,5,18015 FITEM,5,18015 FITEM,5,18053 FITEM,5,18060 FITEM,5,18103 FITEM,5,18103 FITEM,5,18141 FITEM,5,18141 FITEM,5,18141 FITEM,5,18191 FITEM,5,18207 FITEM,5,18207 FITEM,5,18207 FITEM,5,18207
FITEM,5,17701 FITEM,5,-17708 FITEM,5,17751 FITEM,5,17767 FITEM,5,17789 FITEM,5,17789 FITEM,5,17839 FITEM,5,17855 FITEM,5,17857 FITEM,5,17877 FITEM,5,17927 FITEM,5,17943 FITEM,5,17965 FITEM,5,17972 FITEM,5,18015 FITEM,5,18015 FITEM,5,18053 FITEM,5,18060 FITEM,5,18103 FITEM,5,18103 FITEM,5,18141 FITEM,5,18141 FITEM,5,18141 FITEM,5,18191 FITEM,5,18207 FITEM,5,18207 FITEM,5,18207 FITEM,5,18207
FITEM,5,17701 FITEM,5,-17708 FITEM,5,17751 FITEM,5,17767 FITEM,5,17789 FITEM,5,17789 FITEM,5,17839 FITEM,5,17839 FITEM,5,17855 FITEM,5,17877 FITEM,5,17927 FITEM,5,17943 FITEM,5,17965 FITEM,5,17972 FITEM,5,18015 FITEM,5,18015 FITEM,5,18031 FITEM,5,18003 FITEM,5,18103 FITEM,5,18103 FITEM,5,18119 FITEM,5,18141 FITEM,5,18191 FITEM,5,18229 FITEM,5,18229 FITEM,5,18236
FITEM,5,17701 FITEM,5,-17708 FITEM,5,17751 FITEM,5,17767 FITEM,5,17789 FITEM,5,17789 FITEM,5,17839 FITEM,5,17855 FITEM,5,17877 FITEM,5,17927 FITEM,5,17943 FITEM,5,17965 FITEM,5,17972 FITEM,5,18015 FITEM,5,18015 FITEM,5,18031 FITEM,5,18033 FITEM,5,18103 FITEM,5,18103 FITEM,5,18103 FITEM,5,18141 FITEM,5,18141 FITEM,5,18141 FITEM,5,18207 FITEM,5,18229 FITEM,5,18279
FITEM,5,17701 FITEM,5,-17708 FITEM,5,17751 FITEM,5,17767 FITEM,5,17789 FITEM,5,17789 FITEM,5,17839 FITEM,5,17855 FITEM,5,17877 FITEM,5,17927 FITEM,5,17943 FITEM,5,17965 FITEM,5,17972 FITEM,5,18015 FITEM,5,18015 FITEM,5,18031 FITEM,5,18033 FITEM,5,18103 FITEM,5,18103 FITEM,5,18103 FITEM,5,18141 FITEM,5,18141 FITEM,5,18141 FITEM,5,18207 FITEM,5,18229 FITEM,5,18279
FITEM,5,17701 FITEM,5,-17708 FITEM,5,17751 FITEM,5,17767 FITEM,5,17789 FITEM,5,17789 FITEM,5,17839 FITEM,5,17855 FITEM,5,17877 FITEM,5,17927 FITEM,5,17943 FITEM,5,17965 FITEM,5,17972 FITEM,5,18015 FITEM,5,18015 FITEM,5,18003 FITEM,5,18103 FITEM,5,18103 FITEM,5,18103 FITEM,5,18119 FITEM,5,18141 FITEM,5,18141 FITEM,5,18207 FITEM,5,18229 FITEM,5,18279 FITEM,5,18295
FITEM,5,17701 FITEM,5,17708 FITEM,5,17751 FITEM,5,17767 FITEM,5,17789 FITEM,5,17789 FITEM,5,17839 FITEM,5,17839 FITEM,5,17855 FITEM,5,17877 FITEM,5,17927 FITEM,5,17943 FITEM,5,17965 FITEM,5,17965 FITEM,5,18015 FITEM,5,18015 FITEM,5,18031 FITEM,5,18003 FITEM,5,18103 FITEM,5,18103 FITEM,5,18119 FITEM,5,18141 FITEM,5,18191 FITEM,5,18207 FITEM,5,18229 FITEM,5,18279 FITEM,5,18279 FITEM,5,18317
FITEM,5,17701 FITEM,5,17708 FITEM,5,17751 FITEM,5,17767 FITEM,5,17789 FITEM,5,17789 FITEM,5,17839 FITEM,5,17839 FITEM,5,17855 FITEM,5,17877 FITEM,5,17927 FITEM,5,17943 FITEM,5,17965 FITEM,5,17965 FITEM,5,18015 FITEM,5,18015 FITEM,5,18031 FITEM,5,18003 FITEM,5,18103 FITEM,5,18103 FITEM,5,18119 FITEM,5,18141 FITEM,5,18191 FITEM,5,18207 FITEM,5,18229 FITEM,5,18279 FITEM,5,18279 FITEM,5,18317
FITEM,5,17701 FITEM,5,-17708 FITEM,5,17751 FITEM,5,17767 FITEM,5,17789 FITEM,5,17789 FITEM,5,17839 FITEM,5,17855 FITEM,5,17877 FITEM,5,17927 FITEM,5,17943 FITEM,5,17965 FITEM,5,17972 FITEM,5,18015 FITEM,5,18015 FITEM,5,18003 FITEM,5,18103 FITEM,5,18103 FITEM,5,18103 FITEM,5,18119 FITEM,5,18141 FITEM,5,18141 FITEM,5,18207 FITEM,5,18229 FITEM,5,18279 FITEM,5,18295

FITEM,5,18367
FITEM,5,-18383 FITEM,5,18405
FITEM,5,-18412 FITEM,5,18455
FITEM,5,-18471
FITEM,5,18493 FITEM,5,-18500
FITEM,5,18543
FITEM,5,-18559
FITEM,5,18581 FITEM,5,-18588
FITEM,5,18631 FITEM,5,-18647
FITEM,5,18669 FITEM,5,-18676
FITEM,5,-18676 FITEM,5,18719
FITEM,5,-18735
FITEM,5,18757 FITEM,5,-18764
FITEM,5,18807
FITEM,5,-18823 FITEM,5,18845
FITEM,5,-18852
FITEM,5,18895
FITEM,5,-18911 FITEM,5,18933
FITEM,5,-18940 FITEM,5,18983
FIIF M 5 - 18999
FITEM,5,19021 FITEM,5,-19028
FITEM,5,19071 FITEM,5,-19087
FITEM,5,-19087 FITEM,5,19109
FITEM,5,-19116
FITEM,5,19159 FITEM,5,-19175
FITEM 5 10107
FITEM,5,-19204 FITEM,5,19247
FITEM,5,-19263
FITEM,5,19285 FITEM,5,-19292
FITEM,5,19335
FITEM,5,-19351 FITEM,5,19373
FITEM,5,19373 FITEM,5,-19380 FITEM,5,19423
FITEM,5,19423 FITEM,5,-19439
FITEM,5,19461
FITEM,5,-19468 FITEM,5,19511
FITEM,5,-19527
FITEM,5,19549 FITEM,5,-19556
FITEM,5,19599
FITEM,5,-19615 FITEM,5,19637 FITEM,5,-19644
FITEM,5,-19644 FITEM,5,19687
FITEM,5,-19703
FITEM,5,19725 FITEM,5,-19732
FITEM,5,19775
FITEM,5,-19791

FITEM,5,19813 FITEM,5,-19820
FITEM.519820
FITEM,5,19863
FITEM,5,-19879
FITEM,5,19901
FITEM,5,-19908 FITEM,5,19951
FITEM 5 19951
FITEM,5,-19967
FITEM.5.19989
FITEM,5,19989 FITEM,5,-19996
FITEIVI,5,-19990
FITEM,5,20039
FITEM,5,-20055
FITEM,5,20077
FITEM.520084
FITEM,5,20127
FITEIVI, 5, 20127
FITEM,5,-20143
FITEM 5 20165
FITEM,5,20165 FITEM,5,-20172
FITEIM,5,-20172
FITEM,5,20215
FITEM 5 _20224
FITEM,5,-20231 FITEM,5,20253
FITEM,5,-20260
EITEN/ 5 20200
FITEM,5,20303
FITEM,5,-20319
FITEM,5,20341
TTEN,5,20541
FITEM,5,-20348
FITEM,5,20391
FITEM 5 -20407
FITEM,5,-20407 FITEM,5,20429
FITEIVI, 5, 20429
FITEM,5,-20436
FITEM,5,20479
FITEM,5,-20495
FITEIVI,5,-20495
FITEM,5,20517
FITEM,5,-20524
FITEM,5,20567
FITEM,5,-20583
FITEM,5,20605
FITEM,5,20605
FITEM,5,20605 FITEM,5,-20612
FITEM,5,20605 FITEM,5,-20612
FITEM,5,20605 FITEM,5,-20612 FITEM,5,20655 FITEM,5,-20671
FITEM,5,20605 FITEM,5,-20612 FITEM,5,20655 FITEM,5,-20671
FITEM,5,20605 FITEM,5,-20612 FITEM,5,20655 FITEM,5,-20671
FITEM,5,20605 FITEM,5,-20612 FITEM,5,20655 FITEM,5,-20671 FITEM,5,20693 FITEM,5,-20700
FITEM,5,20605 FITEM,5,-20612 FITEM,5,20655 FITEM,5,-20671 FITEM,5,20693 FITEM,5,-20700 FITEM,5,20743
FITEM,5,20605 FITEM,5,-20612 FITEM,5,20655 FITEM,5,-20671 FITEM,5,20693 FITEM,5,-20700 FITEM,5,20743
FITEM,5,20605 FITEM,5,-20612 FITEM,5,20655 FITEM,5,-20671 FITEM,5,20693 FITEM,5,-20700 FITEM,5,20743 FITEM,5,-20759
FITEM,5,20605 FITEM,5,-20612 FITEM,5,20655 FITEM,5,-20671 FITEM,5,20693 FITEM,5,-20700 FITEM,5,20743 FITEM,5,-20759 FITEM,5,20781
FITEM,5,20605 FITEM,5,-20612 FITEM,5,20655 FITEM,5,-20671 FITEM,5,20693 FITEM,5,-20700 FITEM,5,20743 FITEM,5,-20759 FITEM,5,20781
FITEM,5,20605 FITEM,5,-20612 FITEM,5,20655 FITEM,5,-20671 FITEM,5,20693 FITEM,5,-20700 FITEM,5,20743 FITEM,5,-20759 FITEM,5,20781
FITEM,5,20605 FITEM,5,-20612 FITEM,5,20655 FITEM,5,-20671 FITEM,5,20693 FITEM,5,20700 FITEM,5,20743 FITEM,5,20781 FITEM,5,20781 FITEM,5,20831
FITEM,5,20605 FITEM,5,-20612 FITEM,5,20655 FITEM,5,20693 FITEM,5,20700 FITEM,5,20743 FITEM,5,20781 FITEM,5,20781 FITEM,5,20831 FITEM,5,20847
FITEM,5,20605 FITEM,5,-20612 FITEM,5,20655 FITEM,5,-20671 FITEM,5,20693 FITEM,5,20700 FITEM,5,20743 FITEM,5,20781 FITEM,5,20781 FITEM,5,20831 FITEM,5,20847 FITEM,5,20869
FITEM,5,20605 FITEM,5,-20612 FITEM,5,20655 FITEM,5,-20671 FITEM,5,20693 FITEM,5,20700 FITEM,5,20743 FITEM,5,20781 FITEM,5,20781 FITEM,5,20831 FITEM,5,20847 FITEM,5,20869
FITEM,5,20605 FITEM,5,-20612 FITEM,5,20655 FITEM,5,-20671 FITEM,5,20693 FITEM,5,20700 FITEM,5,20743 FITEM,5,20781 FITEM,5,20781 FITEM,5,20831 FITEM,5,20847 FITEM,5,20869
FITEM,5,20605 FITEM,5,-20612 FITEM,5,20655 FITEM,5,-20671 FITEM,5,20693 FITEM,5,-20700 FITEM,5,20743 FITEM,5,20781 FITEM,5,20781 FITEM,5,20831 FITEM,5,20847 FITEM,5,20869 FITEM,5,-20876 FITEM,5,20919
FITEM,5,20605 FITEM,5,-20612 FITEM,5,20655 FITEM,5,-20671 FITEM,5,20693 FITEM,5,-20700 FITEM,5,20743 FITEM,5,20781 FITEM,5,20781 FITEM,5,20831 FITEM,5,20831 FITEM,5,20869 FITEM,5,20876 FITEM,5,20919 FITEM,5,-20935
FITEM,5,20605 FITEM,5,-20612 FITEM,5,20655 FITEM,5,20693 FITEM,5,20700 FITEM,5,20743 FITEM,5,20781 FITEM,5,20781 FITEM,5,20831 FITEM,5,20831 FITEM,5,20869 FITEM,5,20876 FITEM,5,20919 FITEM,5,20957
FITEM,5,20605 FITEM,5,-20612 FITEM,5,20655 FITEM,5,20693 FITEM,5,20700 FITEM,5,20743 FITEM,5,20781 FITEM,5,20781 FITEM,5,20831 FITEM,5,20831 FITEM,5,20869 FITEM,5,20869 FITEM,5,20919 FITEM,5,20935 FITEM,5,20957 FITEM,5,20964
FITEM,5,20605 FITEM,5,-20612 FITEM,5,20655 FITEM,5,20693 FITEM,5,20700 FITEM,5,20743 FITEM,5,20781 FITEM,5,20781 FITEM,5,20831 FITEM,5,20831 FITEM,5,20869 FITEM,5,20869 FITEM,5,20919 FITEM,5,20935 FITEM,5,20957 FITEM,5,20964
FITEM,5,20605 FITEM,5,-20612 FITEM,5,20655 FITEM,5,20693 FITEM,5,20700 FITEM,5,20743 FITEM,5,20781 FITEM,5,20781 FITEM,5,20831 FITEM,5,20831 FITEM,5,20869 FITEM,5,20869 FITEM,5,20919 FITEM,5,20957 FITEM,5,20957 FITEM,5,20964 FITEM,5,2007
FITEM,5,20605 FITEM,5,-20612 FITEM,5,20655 FITEM,5,20693 FITEM,5,20700 FITEM,5,20743 FITEM,5,20781 FITEM,5,20781 FITEM,5,20831 FITEM,5,20831 FITEM,5,20869 FITEM,5,20876 FITEM,5,20919 FITEM,5,20957 FITEM,5,20957 FITEM,5,20964 FITEM,5,21007 FITEM,5,21007 FITEM,5,21023
FITEM,5,20605 FITEM,5,-20612 FITEM,5,20655 FITEM,5,20693 FITEM,5,20700 FITEM,5,20743 FITEM,5,20781 FITEM,5,20781 FITEM,5,20831 FITEM,5,20831 FITEM,5,20869 FITEM,5,20876 FITEM,5,20919 FITEM,5,20957 FITEM,5,20957 FITEM,5,20964 FITEM,5,21007 FITEM,5,21007 FITEM,5,21023
FITEM,5,20605 FITEM,5,-20612 FITEM,5,20655 FITEM,5,20693 FITEM,5,20700 FITEM,5,20743 FITEM,5,20781 FITEM,5,20781 FITEM,5,20831 FITEM,5,20831 FITEM,5,20869 FITEM,5,20876 FITEM,5,20919 FITEM,5,20957 FITEM,5,20957 FITEM,5,20964 FITEM,5,21007 FITEM,5,21007 FITEM,5,21023
FITEM,5,20605 FITEM,5,-20612 FITEM,5,20655 FITEM,5,20693 FITEM,5,20700 FITEM,5,20743 FITEM,5,20781 FITEM,5,20781 FITEM,5,20781 FITEM,5,20831 FITEM,5,20831 FITEM,5,20847 FITEM,5,20847 FITEM,5,20919 FITEM,5,20957 FITEM,5,20957 FITEM,5,20957 FITEM,5,21007 FITEM,5,21045 FITEM,5,21052
FITEM,5,20605 FITEM,5,-20612 FITEM,5,20655 FITEM,5,20693 FITEM,5,20700 FITEM,5,20700 FITEM,5,20743 FITEM,5,20781 FITEM,5,20781 FITEM,5,20831 FITEM,5,20831 FITEM,5,20847 FITEM,5,20869 FITEM,5,20919 FITEM,5,20957 FITEM,5,20957 FITEM,5,21007 FITEM,5,21045 FITEM,5,21052 FITEM,5,21095
FITEM,5,20605 FITEM,5,-20612 FITEM,5,20655 FITEM,5,20693 FITEM,5,20700 FITEM,5,20700 FITEM,5,20743 FITEM,5,20781 FITEM,5,20781 FITEM,5,20831 FITEM,5,20831 FITEM,5,20847 FITEM,5,20869 FITEM,5,20919 FITEM,5,20957 FITEM,5,20957 FITEM,5,21007 FITEM,5,21045 FITEM,5,21052 FITEM,5,21095
FITEM,5,20605 FITEM,5,-20612 FITEM,5,20655 FITEM,5,20693 FITEM,5,20700 FITEM,5,20743 FITEM,5,20781 FITEM,5,20781 FITEM,5,20781 FITEM,5,20831 FITEM,5,20831 FITEM,5,20869 FITEM,5,20869 FITEM,5,20919 FITEM,5,20957 FITEM,5,20957 FITEM,5,21007 FITEM,5,21023 FITEM,5,21045 FITEM,5,21052 FITEM,5,21111 FITEM,5,21113
FITEM,5,20605 FITEM,5,-20612 FITEM,5,20655 FITEM,5,20693 FITEM,5,20700 FITEM,5,20743 FITEM,5,20781 FITEM,5,20781 FITEM,5,20781 FITEM,5,20831 FITEM,5,20831 FITEM,5,20869 FITEM,5,20869 FITEM,5,20919 FITEM,5,20957 FITEM,5,20957 FITEM,5,21007 FITEM,5,21023 FITEM,5,21045 FITEM,5,21052 FITEM,5,21111 FITEM,5,21113
FITEM,5,20605 FITEM,5,-20612 FITEM,5,20655 FITEM,5,20693 FITEM,5,20700 FITEM,5,20700 FITEM,5,20743 FITEM,5,20781 FITEM,5,20781 FITEM,5,20831 FITEM,5,20831 FITEM,5,20869 FITEM,5,20869 FITEM,5,20876 FITEM,5,20919 FITEM,5,20957 FITEM,5,20957 FITEM,5,21007 FITEM,5,21045 FITEM,5,21045 FITEM,5,21052 FITEM,5,21052 FITEM,5,21052 FITEM,5,21133 FITEM,5,21133 FITEM,5,21140
FITEM,5,20605 FITEM,5,-20612 FITEM,5,20655 FITEM,5,20693 FITEM,5,20700 FITEM,5,20700 FITEM,5,20743 FITEM,5,20781 FITEM,5,20781 FITEM,5,20831 FITEM,5,20831 FITEM,5,20869 FITEM,5,20869 FITEM,5,20876 FITEM,5,20919 FITEM,5,20957 FITEM,5,20957 FITEM,5,21007 FITEM,5,21045 FITEM,5,21045 FITEM,5,21052 FITEM,5,21052 FITEM,5,21052 FITEM,5,21133 FITEM,5,21133 FITEM,5,21140
FITEM,5,20605 FITEM,5,-20612 FITEM,5,20655 FITEM,5,20693 FITEM,5,20700 FITEM,5,20700 FITEM,5,20743 FITEM,5,20781 FITEM,5,20781 FITEM,5,20831 FITEM,5,20831 FITEM,5,20847 FITEM,5,20869 FITEM,5,20869 FITEM,5,20919 FITEM,5,20957 FITEM,5,20957 FITEM,5,21007 FITEM,5,21007 FITEM,5,21045 FITEM,5,21052 FITEM,5,21052 FITEM,5,21055 FITEM,5,21133 FITEM,5,21140 FITEM,5,21183
FITEM,5,20605 FITEM,5,-20612 FITEM,5,20655 FITEM,5,20693 FITEM,5,20700 FITEM,5,20700 FITEM,5,20743 FITEM,5,20781 FITEM,5,20781 FITEM,5,20831 FITEM,5,20831 FITEM,5,20847 FITEM,5,20869 FITEM,5,20869 FITEM,5,20919 FITEM,5,20957 FITEM,5,20957 FITEM,5,21007 FITEM,5,21007 FITEM,5,21005 FITEM,5,21052 FITEM,5,21052 FITEM,5,21133 FITEM,5,21140 FITEM,5,21183 FITEM,5,21199
FITEM,5,20605 FITEM,5,-20612 FITEM,5,20655 FITEM,5,20693 FITEM,5,20700 FITEM,5,20700 FITEM,5,20743 FITEM,5,20781 FITEM,5,20781 FITEM,5,20781 FITEM,5,20831 FITEM,5,20831 FITEM,5,20847 FITEM,5,20869 FITEM,5,20919 FITEM,5,20957 FITEM,5,20957 FITEM,5,21007 FITEM,5,21007 FITEM,5,21005 FITEM,5,21052 FITEM,5,21052 FITEM,5,21133 FITEM,5,21133 FITEM,5,21183 FITEM,5,21199 FITEM,5,21221
FITEM,5,20605 FITEM,5,-20612 FITEM,5,20655 FITEM,5,20693 FITEM,5,20700 FITEM,5,20700 FITEM,5,20743 FITEM,5,20781 FITEM,5,20781 FITEM,5,20831 FITEM,5,20831 FITEM,5,20847 FITEM,5,20869 FITEM,5,20869 FITEM,5,20919 FITEM,5,20957 FITEM,5,20957 FITEM,5,21007 FITEM,5,21007 FITEM,5,21005 FITEM,5,21052 FITEM,5,21052 FITEM,5,21133 FITEM,5,21140 FITEM,5,21183 FITEM,5,21199

FITEM,5,21271
FITEM,5,-21287
FITEM,5,41214
FITEM,5,-41219 FITEM,5,41352
FITEM,5,41352
FITEM,5,-41362
FITEM,5,41432
FITEM 5 -41442
FITEM,5,-41442 FITEM,5,41878
FITEIVI, 5, 410/0
FITEM,5,-41922
FITEM,5,41957
FITEM,5,42036
FITEM,5,-42080
FITEM,5,42115
FITEM,5,42115 FITEM,5,-42159
FITEM,5,42194
FITEM,5,-42238
EITEM 5 42230
FITEM,5,42273 FITEM,5,-42317
FITEN, 5, 40050
FITEM,5,42352
FITEM,5,-42396
FITEM,5,-42475
FITEM,5,42510
FITEM.542554
FITEM,5,-42554 FITEM,5,42589
FITEM,5,-42633
FITEM,5,42668
EITEM 5 42162
FITEM,5,-43162 FITEM,5,43542
FITEIVI, 0, 40042
FITEM,5,-43586
FITEM,5,43621
FITEM,5,-43665
FITEM,5,43700
FITEM,5,-43744
FITEM,5,43779 FITEM,5,-43823
FITEM,5,-43823
FITEM,5,43858
FITEM,5,-43902 FITEM,5,43937
FITEM,5,43937
FITEM,5,-43981
FITEM,5,44016
FITEM,5,-44060
FITEM,5,44095
FITEM,5,-44139
FITEM,5,44174
EITEM 5 44010
FITEM,5,-44218 FITEM,5,44253
FITEN,5,44255
FITEM,5,-44297
FITEM,5,44332 FITEM,5,-44826 FITEM,5,45206
FITEM,5,-44826
FITEM,5,45206
FITEM,5,-45250
FITEM,5,45285
FITEM,5,-45329
FITEM,5,45364
FITEM,5,-45408
FITEM 5 45443
FITEM,5,45443 FITEM,5,-45487
FITEM,5,45522
FITEM,5,-45566
FITEM,5,45601
FITEM,5,45601 FITEM,5,-45645
FITEM 5 45000
FITEM,5,45680
FITEM,5,-45724

FITEM	
	,5,45759
FITEM	,5,-45803
	F 45000
FILEIM	,5,45838
FITEM	,5,-45882
FILEM	,5,45917
	,5,-45961
FITEM	,5,-45961 ,5,45997
	5 40000
FILEM	,5,-46006
FITEM	,5,46008
	,0,40000
FITEM	,5,-46017
	F 40040
FITEM	,5,46019
FITEM	,5,-46028
	,0, 10020
FITEM	,5,46030
	,5,-46039
	,5,-40039
FITEM	,5,46041
FILEM	,5,-46050
	5 46052
	,5,40052
FITEM	,5,46052 ,5,-46061
	5,40000
FILEM	,5,46063
FITEM	,5,-46072 ,5,46074
	, , , , , , , , , , , , , , , , , , , ,
FITEM	,5,46074
FITEM	,5,-46083
	,0,-40083
FITEM	,5,46085
	,0,10000
FILEM	,5,-46094
	,5,46096
	,5,40030
FITEM	,5,-46105
	F 40407
FILEIM	,5,46107
FITEM	,5,-46116 ,5,46118
	,0, 40110
FILEM	,5,46118
	,5,-46127
	,5,-40127
FITEM	,5,46129
	,0,10120
FITEM	,5,-46138
	E 16110
	,5,46140
FITEM	.546149
FITEM	,5,-46149
FITEM	,5,-46149
FITEM	,5,-46149
FITEM FITEM FITEM	,5,-46149 ,5,46151 ,5,-46160
FITEM FITEM FITEM	,5,-46149 ,5,46151 ,5,-46160
FITEM FITEM FITEM	,5,-46149 ,5,46151 ,5,-46160 ,5,46162
FITEM FITEM FITEM FITEM	,5,-46149 ,5,46151 ,5,-46160 ,5,46162 ,5,-46171
FITEM FITEM FITEM FITEM	,5,-46149 ,5,46151 ,5,-46160 ,5,46162 ,5,-46171
FITEM FITEM FITEM FITEM	,5,-46149 ,5,46151 ,5,-46160 ,5,46162 ,5,-46171
FITEM FITEM FITEM FITEM FITEM FITEM	,5,-46149 ,5,46151 ,5,-46160 ,5,46162 ,5,-46171 ,5,46173 .5,-46182
FITEM FITEM FITEM FITEM FITEM FITEM FITEM	,5,-46149 ,5,46151 ,5,-46160 ,5,46162 ,5,-46171 ,5,46173 ,5,-46182 5,46184
FITEM FITEM FITEM FITEM FITEM FITEM FITEM	,5,-46149 ,5,46151 ,5,-46160 ,5,46162 ,5,-46171 ,5,46173 ,5,-46182 5,46184
FITEM FITEM FITEM FITEM FITEM FITEM FITEM	,5,-46149 ,5,46151 ,5,-46160 ,5,46162 ,5,-46171 ,5,46173 ,5,-46182 5,46184
FITEM FITEM FITEM FITEM FITEM FITEM FITEM	,5,-46149 ,5,46151 ,5,-46160 ,5,46162 ,5,-46171 ,5,46173 ,5,-46182 ,5,46184 ,5,-46193
FITEM FITEM FITEM FITEM FITEM FITEM FITEM FITEM	,5,-46149 ,5,46151 ,5,-46160 ,5,46162 ,5,-46171 ,5,46173 ,5,-46182 ,5,-46184 ,5,-46193 ,5,-46195
FITEM FITEM FITEM FITEM FITEM FITEM FITEM FITEM	,5,-46149 ,5,46151 ,5,-46160 ,5,46162 ,5,-46171 ,5,46173 ,5,-46182 ,5,-46184 ,5,-46193 ,5,-46195
FITEM FITEM FITEM FITEM FITEM FITEM FITEM FITEM FITEM	,5,-46149 ,5,46151 ,5,-46160 ,5,46162 ,5,-46171 ,5,46173 ,5,-46182 ,5,46184 ,5,-46193 ,5,46195 ,5,-46204
FITEM FITEM FITEM FITEM FITEM FITEM FITEM FITEM FITEM FITEM	,5,-46149 ,5,46151 ,5,-46160 ,5,46162 ,5,-46171 ,5,46173 ,5,-46182 ,5,46184 ,5,-46193 ,5,46195 ,5,-46204 ,5,46206
FITEM FITEM FITEM FITEM FITEM FITEM FITEM FITEM FITEM FITEM	,5,-46149 ,5,46151 ,5,-46160 ,5,46162 ,5,-46171 ,5,46173 ,5,-46182 ,5,46184 ,5,-46193 ,5,46195 ,5,-46204 ,5,46206
FITEM FITEM FITEM FITEM FITEM FITEM FITEM FITEM FITEM FITEM	,5,-46149 ,5,46151 ,5,-46160 ,5,46162 ,5,-46171 ,5,46173 ,5,-46182 ,5,-46183 ,5,-46193 ,5,-46193 ,5,-46204 ,5,-46206 ,5,-46215
FITEM FITEM FITEM FITEM FITEM FITEM FITEM FITEM FITEM FITEM FITEM	,5,-46149 ,5,46151 ,5,-46160 ,5,46162 ,5,-46171 ,5,46173 ,5,-46182 ,5,-46183 ,5,-46193 ,5,-46193 ,5,-46204 ,5,-46204 ,5,-46205 ,5,-46215 ,5,46217
FITEM FITEM FITEM FITEM FITEM FITEM FITEM FITEM FITEM FITEM FITEM	,5,-46149 ,5,46151 ,5,-46160 ,5,46162 ,5,-46171 ,5,46173 ,5,-46182 ,5,-46183 ,5,-46193 ,5,-46193 ,5,-46204 ,5,-46204 ,5,-46205 ,5,-46215 ,5,46217
FITEM FITEM FITEM FITEM FITEM FITEM FITEM FITEM FITEM FITEM FITEM FITEM	,5,-46149 ,5,46151 ,5,-46160 ,5,46162 ,5,-46171 ,5,46173 ,5,-46182 ,5,-46183 ,5,-46193 ,5,-46193 ,5,-46204 ,5,-46206 ,5,-46215 ,5,46217 ,5,-46226
FITEM FITEM FITEM FITEM FITEM FITEM FITEM FITEM FITEM FITEM FITEM FITEM	,5,-46149 ,5,46151 ,5,-46160 ,5,46162 ,5,-46171 ,5,46173 ,5,-46182 ,5,-46183 ,5,-46193 ,5,-46193 ,5,-46204 ,5,-46204 ,5,-46205 ,5,-46215 ,5,-46217 ,5,-46228
FITEM FITEM FITEM FITEM FITEM FITEM FITEM FITEM FITEM FITEM FITEM FITEM	,5,-46149 ,5,46151 ,5,-46160 ,5,46162 ,5,-46171 ,5,46173 ,5,-46182 ,5,-46183 ,5,-46193 ,5,-46193 ,5,-46204 ,5,-46204 ,5,-46205 ,5,-46215 ,5,-46217 ,5,-46228
FITEM FITEM FITEM FITEM FITEM FITEM FITEM FITEM FITEM FITEM FITEM FITEM	,5,-46149 ,5,46151 ,5,-46160 ,5,46162 ,5,-46171 ,5,46173 ,5,-46182 ,5,-46183 ,5,-46193 ,5,-46193 ,5,-46204 ,5,-46204 ,5,-46205 ,5,-46215 ,5,-46217 ,5,-46228
FITEM FITEM FITEM FITEM FITEM FITEM FITEM FITEM FITEM FITEM FITEM FITEM FITEM	,5,-46149 ,5,46151 ,5,-46160 ,5,46162 ,5,-46171 ,5,46173 ,5,-46182 ,5,-46183 ,5,-46193 ,5,-46193 ,5,-46204 ,5,-46205 ,5,-46205 ,5,-46215 ,5,-46226 ,5,-46228 ,5,-46237 ,5,-46239
FITEM FITEM FITEM FITEM FITEM FITEM FITEM FITEM FITEM FITEM FITEM FITEM FITEM	,5,-46149 ,5,46151 ,5,-46160 ,5,46162 ,5,-46171 ,5,46173 ,5,-46182 ,5,-46183 ,5,-46193 ,5,-46193 ,5,-46204 ,5,-46205 ,5,-46205 ,5,-46215 ,5,-46226 ,5,-46228 ,5,-46237 ,5,-46239
FITEM FITEM FITEM FITEM FITEM FITEM FITEM FITEM FITEM FITEM FITEM FITEM FITEM FITEM	,5,-46149 ,5,46151 ,5,-46160 ,5,46162 ,5,-46171 ,5,46173 ,5,-46182 ,5,-46183 ,5,-46193 ,5,-46193 ,5,-46204 ,5,-46205 ,5,-46205 ,5,-46217 ,5,-46228 ,5,-46228 ,5,-46237 ,5,-46239 ,5,-46248
FITEM FITEM FITEM FITEM FITEM FITEM FITEM FITEM FITEM FITEM FITEM FITEM FITEM FITEM	,5,-46149 ,5,46151 ,5,-46160 ,5,46162 ,5,-46171 ,5,46173 ,5,-46182 ,5,-46183 ,5,-46193 ,5,-46193 ,5,-46204 ,5,-46205 ,5,-46205 ,5,-46217 ,5,-46228 ,5,-46228 ,5,-46237 ,5,-46239 ,5,-46248
FITEM FITEM FITEM FITEM FITEM FITEM FITEM FITEM FITEM FITEM FITEM FITEM FITEM FITEM FITEM	,5,-46149 ,5,46151 ,5,-46160 ,5,46162 ,5,-46171 ,5,46173 ,5,-46182 ,5,-46183 ,5,-46193 ,5,-46193 ,5,-46204 ,5,-46205 ,5,-46215 ,5,-46217 ,5,-46226 ,5,-46228 ,5,-46237 ,5,-46239 ,5,-46248 ,5,-46250
FITEM FITEM FITEM FITEM FITEM FITEM FITEM FITEM FITEM FITEM FITEM FITEM FITEM FITEM FITEM	,5,-46149 ,5,46151 ,5,-46160 ,5,46162 ,5,-46171 ,5,46173 ,5,-46182 ,5,-46183 ,5,-46193 ,5,-46193 ,5,-46214 ,5,-46204 ,5,-46205 ,5,-46228 ,5,-46228 ,5,-46237 ,5,-46239 ,5,-46248 ,5,-46250 ,5,-46259
FITEM FITEM FITEM FITEM FITEM FITEM FITEM FITEM FITEM FITEM FITEM FITEM FITEM FITEM FITEM	,5,-46149 ,5,46151 ,5,-46160 ,5,46162 ,5,-46171 ,5,46173 ,5,-46182 ,5,-46183 ,5,-46193 ,5,-46193 ,5,-46214 ,5,-46204 ,5,-46205 ,5,-46228 ,5,-46228 ,5,-46237 ,5,-46239 ,5,-46248 ,5,-46250 ,5,-46259
FITEM FITEM FITEM FITEM FITEM FITEM FITEM FITEM FITEM FITEM FITEM FITEM FITEM FITEM FITEM FITEM FITEM	,5,-46149 ,5,46151 ,5,-46160 ,5,46162 ,5,-46171 ,5,46173 ,5,-46182 ,5,-46183 ,5,-46193 ,5,-46193 ,5,-46204 ,5,-46205 ,5,-46215 ,5,-46228 ,5,-46228 ,5,-46237 ,5,-46239 ,5,-46248 ,5,-46250 ,5,-46259 ,5,-46259 ,5,-46261
FITEM FITEM FITEM FITEM FITEM FITEM FITEM FITEM FITEM FITEM FITEM FITEM FITEM FITEM FITEM FITEM FITEM	,5,-46149 ,5,46151 ,5,-46160 ,5,46162 ,5,-46171 ,5,46173 ,5,-46182 ,5,-46183 ,5,-46193 ,5,-46193 ,5,-46204 ,5,-46205 ,5,-46215 ,5,-46228 ,5,-46228 ,5,-46237 ,5,-46239 ,5,-46248 ,5,-46250 ,5,-46259 ,5,-46259 ,5,-46261
FITEM FITEM FITEM FITEM FITEM FITEM FITEM FITEM FITEM FITEM FITEM FITEM FITEM FITEM FITEM FITEM FITEM FITEM	,5,-46149 ,5,46151 ,5,-46160 ,5,46162 ,5,-46171 ,5,46173 ,5,-46182 ,5,-46183 ,5,-46193 ,5,-46193 ,5,-46204 ,5,-46205 ,5,-46215 ,5,-46226 ,5,-46227 ,5,-46237 ,5,-46239 ,5,-46250 ,5,-46259 ,5,-46259 ,5,-46270
FITEM FITEM FITEM FITEM FITEM FITEM FITEM FITEM FITEM FITEM FITEM FITEM FITEM FITEM FITEM FITEM FITEM FITEM	,5,-46149 ,5,46151 ,5,-46160 ,5,46162 ,5,-46171 ,5,46173 ,5,-46182 ,5,-46183 ,5,-46193 ,5,-46193 ,5,-46204 ,5,-46205 ,5,-46215 ,5,-46226 ,5,-46227 ,5,-46237 ,5,-46239 ,5,-46250 ,5,-46259 ,5,-46259 ,5,-46270
FITEM FITEM FITEM FITEM FITEM FITEM FITEM FITEM FITEM FITEM FITEM FITEM FITEM FITEM FITEM FITEM FITEM FITEM	,5,-46149 ,5,46151 ,5,-46160 ,5,46162 ,5,-46171 ,5,46173 ,5,-46182 ,5,-46183 ,5,-46193 ,5,-46193 ,5,-46204 ,5,-46205 ,5,-46215 ,5,-46226 ,5,-46227 ,5,-46237 ,5,-46239 ,5,-46250 ,5,-46259 ,5,-46259 ,5,-46270
FITEM FITEM FITEM FITEM FITEM FITEM FITEM FITEM FITEM FITEM FITEM FITEM FITEM FITEM FITEM FITEM FITEM FITEM FITEM FITEM	,5,-46149 ,5,46151 ,5,-46160 ,5,46162 ,5,-46171 ,5,46173 ,5,-46182 ,5,-46184 ,5,-46193 ,5,-46193 ,5,-46204 ,5,-46205 ,5,-46205 ,5,-46217 ,5,-46228 ,5,-46237 ,5,-46239 ,5,-46248 ,5,-46250 ,5,-46259 ,5,-46259 ,5,-46270 ,5,-46272 ,5,-46281
FITEM FITEM FITEM FITEM FITEM FITEM FITEM FITEM FITEM FITEM FITEM FITEM FITEM FITEM FITEM FITEM FITEM FITEM FITEM FITEM	,5,-46149 ,5,46151 ,5,-46160 ,5,46162 ,5,-46171 ,5,46173 ,5,-46182 ,5,-46184 ,5,-46193 ,5,-46193 ,5,-46204 ,5,-46205 ,5,-46205 ,5,-46217 ,5,-46228 ,5,-46237 ,5,-46239 ,5,-46248 ,5,-46250 ,5,-46259 ,5,-46259 ,5,-46270 ,5,-46272 ,5,-46281
FITEM FITEM FITEM FITEM FITEM FITEM FITEM FITEM FITEM FITEM FITEM FITEM FITEM FITEM FITEM FITEM FITEM FITEM FITEM FITEM	,5,-46149 ,5,46151 ,5,-46160 ,5,46162 ,5,-46171 ,5,46173 ,5,-46182 ,5,-46184 ,5,-46193 ,5,-46193 ,5,-46204 ,5,-46205 ,5,-46205 ,5,-46215 ,5,-46228 ,5,-46237 ,5,-46239 ,5,-46248 ,5,-46259 ,5,-46259 ,5,-46259 ,5,-46270 ,5,-46270 ,5,-46271 ,5,-46281 ,5,-46283
FITEM FITEM FITEM FITEM FITEM FITEM FITEM FITEM FITEM FITEM FITEM FITEM FITEM FITEM FITEM FITEM FITEM FITEM FITEM FITEM	,5,-46149 ,5,46151 ,5,-46160 ,5,46162 ,5,-46171 ,5,46173 ,5,-46182 ,5,-46183 ,5,-46193 ,5,-46193 ,5,-46214 ,5,-46215 ,5,-46215 ,5,-46228 ,5,-46228 ,5,-46237 ,5,-46239 ,5,-46248 ,5,-46250 ,5,-46250 ,5,-46250 ,5,-46250 ,5,-46272 ,5,-46281 ,5,-46281 ,5,-46283 ,5,-46283
FITEM FITEM	,5,-46149 ,5,46151 ,5,-46160 ,5,46162 ,5,-46171 ,5,46173 ,5,-46182 ,5,-46183 ,5,-46193 ,5,-46193 ,5,-46193 ,5,-46204 ,5,-46205 ,5,-46215 ,5,-46228 ,5,-46237 ,5,-46239 ,5,-46248 ,5,-46250 ,5,-46250 ,5,-46250 ,5,-46250 ,5,-46272 ,5,-46283 ,5,-46283 ,5,-46283 ,5,-46292
FITEM FITEM	,5,-46149 ,5,46151 ,5,-46160 ,5,46162 ,5,-46171 ,5,46173 ,5,-46182 ,5,-46183 ,5,-46193 ,5,-46193 ,5,-46193 ,5,-46204 ,5,-46205 ,5,-46215 ,5,-46228 ,5,-46237 ,5,-46239 ,5,-46248 ,5,-46250 ,5,-46250 ,5,-46250 ,5,-46250 ,5,-46272 ,5,-46283 ,5,-46283 ,5,-46283 ,5,-46292
FITEM FITEM	,5,-46149 ,5,46151 ,5,-46160 ,5,46162 ,5,-46171 ,5,46173 ,5,-46182 ,5,-46184 ,5,-46193 ,5,-46193 ,5,-46193 ,5,-46204 ,5,-46204 ,5,-46205 ,5,-46215 ,5,-46228 ,5,-46237 ,5,-46239 ,5,-46248 ,5,-46259 ,5,-46259 ,5,-46270 ,5,-46281 ,5,-46281 ,5,-46283 ,5,-46292 ,5,-46294 ,5,-46303
FITEM FITEM	,5,-46149 ,5,46151 ,5,-46160 ,5,46162 ,5,-46171 ,5,46173 ,5,-46182 ,5,-46184 ,5,-46193 ,5,-46193 ,5,-46193 ,5,-46204 ,5,-46204 ,5,-46205 ,5,-46215 ,5,-46228 ,5,-46237 ,5,-46239 ,5,-46248 ,5,-46259 ,5,-46259 ,5,-46270 ,5,-46281 ,5,-46281 ,5,-46283 ,5,-46292 ,5,-46294 ,5,-46303
FITEM FITEM	,5,-46149 ,5,46151 ,5,-46160 ,5,46162 ,5,-46171 ,5,46173 ,5,-46182 ,5,-46184 ,5,-46193 ,5,-46193 ,5,-46204 ,5,-46205 ,5,-46205 ,5,-46215 ,5,-46226 ,5,-46227 ,5,-46237 ,5,-46239 ,5,-46239 ,5,-46259 ,5,-46259 ,5,-46270 ,5,-46270 ,5,-46271 ,5,-46270 ,5,-46272 ,5,-46281 ,5,-46283 ,5,-46292 ,5,-46294 ,5,-46303 ,5,-46305
FITEM FITEM	,5,-46149 ,5,46151 ,5,-46160 ,5,46162 ,5,-46171 ,5,46173 ,5,-46182 ,5,-46184 ,5,-46193 ,5,-46193 ,5,-46204 ,5,-46205 ,5,-46205 ,5,-46215 ,5,-46226 ,5,-46227 ,5,-46237 ,5,-46239 ,5,-46239 ,5,-46259 ,5,-46259 ,5,-46270 ,5,-46270 ,5,-46271 ,5,-46270 ,5,-46272 ,5,-46281 ,5,-46283 ,5,-46292 ,5,-46294 ,5,-46303 ,5,-46305
FITEM FITEM	,5,-46149 ,5,46151 ,5,-46160 ,5,46162 ,5,-46171 ,5,46173 ,5,-46182 ,5,-46184 ,5,-46193 ,5,-46193 ,5,-46204 ,5,-46205 ,5,-46205 ,5,-46215 ,5,-46228 ,5,-46228 ,5,-46237 ,5,-46239 ,5,-46239 ,5,-46259 ,5,-46259 ,5,-46270 ,5,-46270 ,5,-46271 ,5,-46281 ,5,-46281 ,5,-46283 ,5,-46292 ,5,-46294 ,5,-46303 ,5,-46305 ,5,-46314
FITEM FITEM	,5,-46149 ,5,46151 ,5,-46160 ,5,46162 ,5,-46171 ,5,46173 ,5,-46182 ,5,-46184 ,5,-46193 ,5,-46193 ,5,-46214 ,5,-46204 ,5,-46205 ,5,-46215 ,5,-46226 ,5,-46227 ,5,-46228 ,5,-46237 ,5,-46239 ,5,-46239 ,5,-46259 ,5,-46259 ,5,-46270 ,5,-46270 ,5,-46270 ,5,-46281 ,5,-46281 ,5,-46292 ,5,-46292 ,5,-46294 ,5,-46303 ,5,-46314 ,5,-46316
FITEM FITEM	,5,-46149 ,5,46151 ,5,-46160 ,5,46162 ,5,-46171 ,5,46173 ,5,-46182 ,5,-46184 ,5,-46193 ,5,-46193 ,5,-46204 ,5,-46205 ,5,-46205 ,5,-46215 ,5,-46228 ,5,-46228 ,5,-46237 ,5,-46239 ,5,-46239 ,5,-46259 ,5,-46259 ,5,-46270 ,5,-46270 ,5,-46271 ,5,-46281 ,5,-46281 ,5,-46283 ,5,-46292 ,5,-46294 ,5,-46303 ,5,-46305 ,5,-46314

FITEM,5,46327 FITEM,5,-46336 FITEM, 5, 46338 FITEM,5,-46347 FITEM,5,46349 FITEM,5,-46358 FITEM,5,46360 FITEM,5,-46369 FITEM,5,46371 FITEM,5,-46380 FITEM,5,46382 FITEM,5,-46391 FITEM,5,46393 FITEM,5,-46402 FITEM,5,46404 FITEM,5,-46413 FITEM,5,46415 FITEM,5,-46424 FITEM,5,46426 FITEM,5,-46435 FITEM, 5, 46437 FITEM,5,-46446 FITEM, 5, 46448 FITEM,5,-46457 FITEM,5,46459 FITEM,5,-46468 FITEM,5,46470 FITEM,5,-46479 FITEM,5,46481 FITEM,5,-46490 FITEM,5,46870 FITEM,5,-46914 FITEM,5,46949 FITEM,5,-46993 FITEM,5,47028 FITEM, 5, -47072 FITEM, 5, 47107 FITEM,5,-47151 FITEM,5,47186 FITEM, 5, -47230 FITEM, 5, 47344 FITEM,5,-47388 FITEM,5,47423 FITEM,5,-47467 FITEM,5,47502 FITEM, 5, -47546 FITEM,5,47581 FITEM,5,-47625 FITEM,5,47662 FITEM,5,-47670 FITEM,5,47673 FITEM,5,-47681 FITEM, 5, 47684 FITEM,5,-47692 FITEM,5,47695 FITEM,5,-47703 FITEM,5,47706 FITEM,5,-47714 FITEM,5,47717 FITEM,5,-47725 FITEM, 5, 47728 FITEM,5,-47736 FITEM,5,47739 FITEM,5,-47747 FITEM,5,47750 FITEM,5,-47758

FITEM	l,5,47761
FILEN	l,5,-47769
FITEM	15 47772
	l,5,-47780
FILEN	1,5,-47780
FITEM	l,5,47783
FILEN	1,5,-47791
FITEM	l,5,-47791 l,5,47794
	l,5,-47802
FITEM	l,5,47805
FILEN	1,5,-47813
FITEM	l,5,-47813 l,5,47816
FILEN	1,5,-47824
FITEM	l,5,47827
FITEM	l,5,-47835
FITEM	l,5,47838
FITEN	
FIIEN	l,5,-47846
FITEM	l,5,47849 l,5,-47857
FIIEN	1,5,-47857
FITEM	1,5,47860
	., 5, 17 000
FILEN	l,5,-47868
FITEM	1.5.47871
	l,5,47871 l,5,-47879
FILEN	1,၁,-4/8/9
FITEM	1,5,47882
FIIEN	1,5,-47890
FITEM	1,5,47893
	1,0,11000
FILEN	l,5,-47901
FITEM	l,5,47904
FILEN	l,5,-47912 l,5,47915
FITEM	.5.47915
FIIEN	l,5,-47923
FITEM	l,5,47926
	15-4/934
	.,0,001
FITEN	1.5.47937
FITEN	l,5,-47934 l,5,47937
FITEM	1,5,-47945
FITEM	1,5,-47945
FITEM	1,5,-47945
FITEN FITEN FITEN	l,5,-47945 l,5,47948 l.547956
FITEN FITEN FITEN	l,5,-47945 l,5,47948 l.547956
FITEN FITEN FITEN FITEN	l,5,-47945 l,5,47948 l,5,-47956 l,5,47959
FITEN FITEN FITEN FITEN FITEN	I,5,-47945 I,5,47948 I,5,-47956 I,5,47959 I,5,-47967
FITEN FITEN FITEN FITEN FITEN	I,5,-47945 I,5,47948 I,5,-47956 I,5,47959 I,5,-47967
FITEN FITEN FITEN FITEN FITEN	I,5,-47945 I,5,47948 I,5,-47956 I,5,47959 I,5,-47967
FITEN FITEN FITEN FITEN FITEN FITEN	I,5,-47945 I,5,47948 I,5,-47956 I,5,47959 I,5,-47967 I,5,47970 I,5,-47978
FITEN FITEN FITEN FITEN FITEN FITEN	I,5,-47945 I,5,47948 I,5,-47956 I,5,47959 I,5,-47967 I,5,47970 I,5,-47978
FITEN FITEN FITEN FITEN FITEN FITEN FITEN	I,5,-47945 I,5,47948 I,5,-47956 I,5,47959 I,5,-47967 I,5,47970 I,5,-47978 I,5,47981
FITEM FITEM FITEM FITEM FITEM FITEM FITEM	I,5,-47945 I,5,47948 I,5,-47956 I,5,47959 I,5,-47967 I,5,47970 I,5,-47978 I,5,47981 I,5,-47989
FITEM FITEM FITEM FITEM FITEM FITEM FITEM	I,5,-47945 I,5,47948 I,5,-47956 I,5,47959 I,5,-47967 I,5,47970 I,5,-47978 I,5,47981 I,5,-47989
FITEM FITEM FITEM FITEM FITEM FITEM FITEM	I,5,-47945 I,5,47948 I,5,-47956 I,5,47959 I,5,-47967 I,5,47970 I,5,-47978 I,5,47981 I,5,-47989
FITEM FITEM FITEM FITEM FITEM FITEM FITEM FITEM FITEM	I,5,-47945 I,5,47948 I,5,-47956 I,5,47959 I,5,-47967 I,5,47970 I,5,-47978 I,5,47981 I,5,-47989 I,5,47982 I,5,-48000
FITEM FITEM FITEM FITEM FITEM FITEM FITEM FITEM FITEM	I,5,-47945 I,5,47948 I,5,-47956 I,5,47959 I,5,-47967 I,5,47970 I,5,-47978 I,5,47981 I,5,-47989 I,5,47982 I,5,-48000
FITEM FITEM FITEM FITEM FITEM FITEM FITEM FITEM FITEM FITEM	I,5,-47945 I,5,47948 I,5,-47956 I,5,47959 I,5,-47967 I,5,47970 I,5,-47978 I,5,47981 I,5,-47989 I,5,47982 I,5,-48000 I,5,48003
FITEN FITEM FITEM FITEM FITEM FITEM FITEM FITEM FITEM FITEM FITEM	I,5,-47945 I,5,47948 I,5,-47956 I,5,47959 I,5,-47967 I,5,47970 I,5,-47978 I,5,47981 I,5,-47989 I,5,47982 I,5,-48000 I,5,48003 I,5,-48011
FITEN FITEN FITEN FITEN FITEN FITEN FITEN FITEN FITEN FITEN FITEN	I,5,-47945 I,5,47948 I,5,-47956 I,5,47959 I,5,-47967 I,5,47970 I,5,-47978 I,5,47981 I,5,-47989 I,5,47982 I,5,-48000 I,5,48003 I,5,-48011 I,5,48014
FITEN FITEN FITEN FITEN FITEN FITEN FITEN FITEN FITEN FITEN FITEN	I,5,-47945 I,5,47948 I,5,-47956 I,5,47959 I,5,-47967 I,5,47970 I,5,-47978 I,5,47981 I,5,-47989 I,5,47982 I,5,-48000 I,5,48003 I,5,-48011 I,5,48014
FITEN FITEN FITEN FITEN FITEN FITEN FITEN FITEN FITEN FITEN FITEN	I,5,-47945 I,5,47948 I,5,-47956 I,5,-47957 I,5,-47967 I,5,-47970 I,5,-47978 I,5,-47981 I,5,-47989 I,5,-47992 I,5,-48000 I,5,-48011 I,5,-48014 I,5,-48022
FITEN FITEN FITEN FITEN FITEN FITEN FITEN FITEN FITEN FITEN FITEN FITEN	I,5,-47945 I,5,47948 I,5,-47956 I,5,47959 I,5,-47967 I,5,47970 I,5,-47978 I,5,47981 I,5,-47989 I,5,47982 I,5,-48000 I,5,48003 I,5,-48011 I,5,48014 I,5,-48022 I,5,48025
FITEN FITEN FITEN FITEN FITEN FITEN FITEN FITEN FITEN FITEN FITEN FITEN	I,5,-47945 I,5,47948 I,5,-47956 I,5,47959 I,5,-47967 I,5,47970 I,5,-47978 I,5,47981 I,5,-47989 I,5,47982 I,5,-48000 I,5,48003 I,5,-48011 I,5,48014 I,5,-48022 I,5,48025
FITEN FITEN FITEN FITEN FITEN FITEN FITEN FITEN FITEN FITEN FITEN FITEN	I,5,-47945 I,5,47948 I,5,-47956 I,5,-47957 I,5,-47967 I,5,-47970 I,5,-47978 I,5,-47981 I,5,-47989 I,5,-47992 I,5,-48000 I,5,-48011 I,5,-48014 I,5,-48022 I,5,-48025 I,5,-48033
FITEN FITEN FITEN FITEN FITEN FITEN FITEN FITEN FITEN FITEM FITEM FITEM FITEM	I,5,-47945 I,5,47948 I,5,-47956 I,5,47959 I,5,-47967 I,5,47970 I,5,-47978 I,5,47981 I,5,-47989 I,5,47982 I,5,-48003 I,5,-48014 I,5,-48014 I,5,-48025 I,5,-48033 I,5,-48036
FITEN FITEN FITEN FITEN FITEN FITEN FITEN FITEN FITEN FITEM FITEM FITEM FITEM	I,5,-47945 I,5,47948 I,5,-47956 I,5,47959 I,5,-47967 I,5,47970 I,5,-47978 I,5,47981 I,5,-47989 I,5,47982 I,5,-48003 I,5,-48014 I,5,-48014 I,5,-48025 I,5,-48033 I,5,-48036
FITEN FITEN FITEN FITEN FITEN FITEN FITEN FITEN FITEN FITEN FITEN FITEN FITEN	I,5,-47945I,5,47948I,5,-47956I,5,47959I,5,-47967I,5,-47970I,5,-47978I,5,-47981I,5,-47989I,5,-47989I,5,-48000I,5,-48003I,5,-48014I,5,-48022I,5,-48025I,5,-48033I,5,-48036I,5,-48044
FITEN FITEN FITEN FITEN FITEN FITEN FITEN FITEN FITEN FITEN FITEN FITEN FITEN FITEN FITEN	I,5,-47945 I,5,47948 I,5,-47956 I,5,47959 I,5,-47967 I,5,47970 I,5,-47978 I,5,47981 I,5,-47989 I,5,47982 I,5,-48000 I,5,48003 I,5,-48014 I,5,-48022 I,5,-48025 I,5,-48033 I,5,-48036 I,5,-48044 I,5,48047
FITEN FITEN FITEN FITEN FITEN FITEN FITEN FITEN FITEN FITEN FITEN FITEN FITEN FITEN FITEN	I,5,-47945 I,5,47948 I,5,-47956 I,5,47959 I,5,-47967 I,5,47970 I,5,-47978 I,5,47981 I,5,-47989 I,5,47982 I,5,-48000 I,5,48003 I,5,-48014 I,5,-48022 I,5,-48025 I,5,-48033 I,5,-48036 I,5,-48044 I,5,48047
FITEN FITEN FITEN FITEN FITEN FITEN FITEN FITEN FITEN FITEN FITEN FITEN FITEN FITEN FITEN	I,5,-47945 I,5,47948 I,5,-47956 I,5,47959 I,5,-47967 I,5,47970 I,5,-47978 I,5,47981 I,5,-47989 I,5,47982 I,5,-48000 I,5,48003 I,5,-48014 I,5,-48022 I,5,-48025 I,5,-48033 I,5,-48036 I,5,-48044 I,5,48047
FITEN FITEN FITEN FITEN FITEN FITEN FITEN FITEN FITEN FITEN FITEN FITEN FITEN FITEN FITEN FITEN FITEN	I,5,-47945 I,5,47948 I,5,-47956 I,5,-47957 I,5,-47967 I,5,-47970 I,5,-47978 I,5,-47981 I,5,-47989 I,5,-47989 I,5,-48000 I,5,-48003 I,5,-48011 I,5,-48022 I,5,-48033 I,5,-48036 I,5,-48044 I,5,-48047 I,5,-48055 I,5,48058
FITEN FITEN FITEN FITEN FITEN FITEN FITEN FITEN FITEN FITEN FITEN FITEN FITEN FITEN FITEN FITEN FITEN	I,5,-47945 I,5,47948 I,5,-47956 I,5,-47957 I,5,-47967 I,5,-47970 I,5,-47978 I,5,-47981 I,5,-47989 I,5,-47989 I,5,-48000 I,5,-48003 I,5,-48011 I,5,-48022 I,5,-48033 I,5,-48036 I,5,-48044 I,5,-48047 I,5,-48055 I,5,48058
FITEN FITEN FITEN FITEN FITEN FITEN FITEN FITEN FITEN FITEN FITEN FITEN FITEN FITEN FITEN FITEN FITEN FITEN	I,5,-47945 I,5,47948 I,5,-47956 I,5,-47957 I,5,-47970 I,5,-47970 I,5,-47978 I,5,-47981 I,5,-47989 I,5,-47989 I,5,-47989 I,5,-48000 I,5,-48011 I,5,-48014 I,5,-48025 I,5,-48033 I,5,-48036 I,5,-48044 I,5,-48055 I,5,48058 I,5,-48066
FITEN FITEN FITEN FITEN FITEN FITEN FITEN FITEN FITEN FITEN FITEN FITEN FITEN FITEN FITEN FITEN FITEN FITEN	I,5,-47945 I,5,47948 I,5,-47956 I,5,-47957 I,5,-47970 I,5,-47970 I,5,-47978 I,5,-47981 I,5,-47989 I,5,-47989 I,5,-47989 I,5,-48000 I,5,-48011 I,5,-48014 I,5,-48025 I,5,-48033 I,5,-48036 I,5,-48044 I,5,-48055 I,5,48058 I,5,-48066
FITEN FITEN FITEN FITEN FITEN FITEN FITEN FITEN FITEN FITEN FITEN FITEN FITEN FITEN FITEN FITEN FITEN FITEN	I,5,-47945 I,5,47948 I,5,-47956 I,5,-47957 I,5,-47970 I,5,-47970 I,5,-47978 I,5,-47981 I,5,-47989 I,5,-47989 I,5,-48000 I,5,-48003 I,5,-48011 I,5,-48022 I,5,-48033 I,5,-48036 I,5,-48044 I,5,-48055 I,5,-48055 I,5,-48058 I,5,-48066 I,5,-48069
FITEN FITEN FITEN FITEN FITEN FITEN FITEN FITEN FITEN FITEN FITEN FITEN FITEN FITEN FITEN FITEN FITEN FITEN FITEN	I,5,-47945 I,5,47948 I,5,-47956 I,5,-47957 I,5,-47970 I,5,-47970 I,5,-47978 I,5,-47981 I,5,-47989 I,5,-47989 I,5,-48000 I,5,-48003 I,5,-48011 I,5,-48022 I,5,-48025 I,5,-48033 I,5,-48036 I,5,-48044 I,5,-48055 I,5,48058 I,5,-48066 I,5,48069 I,5,-48077
FITEN FITEN FITEN FITEN FITEN FITEN FITEN FITEN FITEN FITEN FITEN FITEN FITEN FITEN FITEN FITEN FITEN FITEN FITEN	I,5,-47945 I,5,47948 I,5,-47956 I,5,-47957 I,5,-47970 I,5,-47970 I,5,-47978 I,5,-47981 I,5,-47989 I,5,-47989 I,5,-48000 I,5,-48003 I,5,-48011 I,5,-48022 I,5,-48025 I,5,-48033 I,5,-48036 I,5,-48044 I,5,-48055 I,5,48058 I,5,-48066 I,5,48069 I,5,-48077
FITEN FITEN FITEN FITEN FITEN FITEN FITEN FITEN FITEN FITEN FITEN FITEN FITEN FITEN FITEN FITEN FITEN FITEN FITEN FITEN	I,5,-47945 I,5,47948 I,5,-47956 I,5,-47957 I,5,-47970 I,5,-47970 I,5,-47978 I,5,-47981 I,5,-47989 I,5,-47989 I,5,-48000 I,5,-48003 I,5,-48011 I,5,-48022 I,5,-48025 I,5,-48033 I,5,-48036 I,5,-48044 I,5,-48055 I,5,-48058 I,5,-48066 I,5,-48077 I,5,-48077 I,5,-48077 I,5,-48080
FITEN FITEN	I,5,-47945 I,5,47948 I,5,-47956 I,5,-47957 I,5,-47970 I,5,-47970 I,5,-47978 I,5,-47981 I,5,-47989 I,5,-47989 I,5,-47989 I,5,-48000 I,5,-48003 I,5,-48011 I,5,-48022 I,5,-48033 I,5,-48033 I,5,-48035 I,5,-48044 I,5,-48055 I,5,-48055 I,5,-48066 I,5,-48066 I,5,-48077 I,5,-48080 I,5,-48080
FITEN FITEN	I,5,-47945 I,5,47948 I,5,-47956 I,5,-47957 I,5,-47970 I,5,-47970 I,5,-47978 I,5,-47981 I,5,-47989 I,5,-47989 I,5,-47989 I,5,-48000 I,5,-48003 I,5,-48011 I,5,-48022 I,5,-48033 I,5,-48033 I,5,-48035 I,5,-48044 I,5,-48055 I,5,-48055 I,5,-48066 I,5,-48066 I,5,-48077 I,5,-48080 I,5,-48080
FITEN FITEN	I,5,-47945 I,5,47948 I,5,-47956 I,5,-47957 I,5,-47970 I,5,-47970 I,5,-47978 I,5,-47981 I,5,-47989 I,5,-47989 I,5,-47989 I,5,-48000 I,5,-48003 I,5,-48011 I,5,-48022 I,5,-48033 I,5,-48033 I,5,-48035 I,5,-48044 I,5,-48055 I,5,-48055 I,5,-48066 I,5,-48066 I,5,-48077 I,5,-48080 I,5,-48080
FITEN FITEN	I,5,-47945 I,5,47948 I,5,-47956 I,5,-47957 I,5,-47970 I,5,-47970 I,5,-47978 I,5,-47989 I,5,-47989 I,5,-47989 I,5,-47989 I,5,-48000 I,5,-48003 I,5,-48014 I,5,-48022 I,5,-48033 I,5,-48036 I,5,-48047 I,5,-48055 I,5,48058 I,5,-48066 I,5,48069 I,5,-48080 I,5,-48080 I,5,-48080 I,5,-48080 I,5,-48080 I,5,-48080 I,5,-48080 I,5,-48080 I,5,-48091 I,5,-48091
FITEN FITEN	I,5,-47945I,5,47948I,5,47956I,5,47959I,5,-47967I,5,47970I,5,-47978I,5,47981I,5,-47989I,5,-47989I,5,-47989I,5,-48003I,5,-48003I,5,-48014I,5,-48014I,5,-48025I,5,-48033I,5,-48036I,5,-48036I,5,-48044I,5,-48055I,5,-48055I,5,-48056I,5,-48066I,5,-48066I,5,-48088I,5,-48080I,5,-48080I,5,-48091I,5,-48091I,5,-48091I,5,-48091I,5,-48091I,5,-48091
FITEN FITEN	I,5,-47945I,5,47948I,5,47956I,5,47959I,5,-47967I,5,47970I,5,-47978I,5,47981I,5,-47989I,5,-47989I,5,-47989I,5,-48003I,5,-48003I,5,-48014I,5,-48014I,5,-48025I,5,-48033I,5,-48036I,5,-48036I,5,-48044I,5,-48055I,5,-48055I,5,-48056I,5,-48066I,5,-48066I,5,-48088I,5,-48080I,5,-48080I,5,-48091I,5,-48091I,5,-48091I,5,-48091I,5,-48091I,5,-48091
FITEN FITEN	I,5,-47945I,5,47948I,5,47956I,5,47959I,5,-47967I,5,47970I,5,-47978I,5,47981I,5,-47989I,5,-47989I,5,-47989I,5,-48003I,5,-48003I,5,-48014I,5,-48014I,5,-48025I,5,-48033I,5,-48036I,5,-48044I,5,-48055I,5,-48055I,5,-48055I,5,-48066I,5,-48066I,5,-48088I,5,-48080I,5,-48080I,5,-48091I,5,-48091I,5,-48102I,5,-48110
FITEN FITEN	I,5,-47945I,5,47948I,5,47956I,5,47959I,5,-47967I,5,47970I,5,-47978I,5,47981I,5,-47989I,5,-47989I,5,-47989I,5,-48003I,5,-48003I,5,-48014I,5,-48025I,5,-48033I,5,-48036I,5,-48035I,5,-48044I,5,-48055I,5,-48055I,5,-48056I,5,-48066I,5,-48066I,5,-48088I,5,-48080I,5,-48080I,5,-48091I,5,-48091I,5,-48102I,5,-48110I,5,48110I,5,48113
FITEN FITEN	I,5,-47945I,5,47948I,5,47956I,5,47959I,5,-47967I,5,47970I,5,-47978I,5,47981I,5,-47989I,5,-47989I,5,-47989I,5,-48003I,5,-48003I,5,-48014I,5,-48014I,5,-48025I,5,-48033I,5,-48036I,5,-48044I,5,-48055I,5,-48055I,5,-48055I,5,-48066I,5,-48066I,5,-48088I,5,-48080I,5,-48080I,5,-48091I,5,-48091I,5,-48102I,5,-48110

FITEM,5,48124 FITEM,5,-48132 FITEM, 5, 48135 FITEM, 5, -48143 FITEM,5,48146 FITEM,5,-48154 FITEM,5,48613 FITEM, 5, -48657 FITEM,5,48692 FITEM,5,-48736 FITEM, 5, 48771 FITEM,5,-48815 FITEM,5,48850 FITEM, 5, -48894 FITEM,5,49008 FITEM,5,-49052 FITEM,5,49087 FITEM,5,-49131 FITEM,5,49166 FITEM,5,-49210 FITEM, 5, 49245 FITEM,5,-49289 FITEM, 5, 49327 FITEM, 5, -49334 FITEM,5,49338 FITEM,5,-49345 FITEM,5,49349 FITEM,5,-49356 FITEM,5,49360 FITEM,5,-49367 FITEM, 5, 49371 FITEM,5,-49378 FITEM,5,49382 FITEM, 5, -49389 FITEM,5,49393 FITEM, 5, -49400 FITEM, 5, 49404 FITEM,5,-49411 FITEM,5,49415 FITEM,5,-49422 FITEM, 5, 49426 FITEM,5,-49433 FITEM,5,49437 FITEM,5,-49444 FITEM,5,49448 FITEM,5,-49455 FITEM,5,49459 FITEM,5,-49466 FITEM,5,49470 FITEM, 5, -49477 FITEM,5,49481 FITEM,5,-49488 FITEM, 5, 49492 FITEM,5,-49499 FITEM, 5, 49503 FITEM,5,-49510 FITEM,5,49514 FITEM,5,-49521 FITEM,5,49525 FITEM,5,-49532 FITEM,5,49536 FITEM,5,-49543 FITEM,5,49547 FITEM,5,-49554 FITEM,5,49558 FITEM,5,-49565

FITEM	
	5 49569
	, ,
FILEIVI	,5,-49576
FITEM	5 49580
	,5,-49587
	,5,-49567
FITEM	,5,49591
	, , , , , , , , , , , , , , , , , , ,
FILEIVI	,5,-49598 ,5,49602
FITEM	5 49602
	,0,10002
FILEM	,5,-49609
FITEM	,5,49613
	,0,10010
FILEM	,5,-49620 ,5,49624
FITEM	5 49624
	,0,-002-
FILEM	,5,-49631
FITEM	,5,49635
	,5,49055
FILEM	5 -49642
FITEM	,5,49646
	,3,43040
FITEM	,5,-49653
	5 40657
	,5,49057
FITEM	,5,49657 ,5,-49664
	,5,49668
	,5,49000
FITEM	,5,-49675
	E 10670
	,5,49679 ,5,-49686
FITEM	549686
	E 40000
LIFIN	,5,49690
FITEM	,5,-49697
	, 0, 10001
FITEM	,5,49701
FITEM	,5,-49708
	F 40740
FILEIVI	,5,49712
FITEM	,5,-49719 ,5,49723
	F 10700
	,5,49723
FITEM	,5,-49730
FILEIVI	,5,49734
FITEM	,5,-49741 ,5,49745
	, 0, 101 TI
FILEIM	,5,49745
FITEM	,5,-49752
	,5,49756
FILEM	,5,49756
FITEM	,5,-49763
	F 40707
FITEM	,5,49767
FITEM FITEM	,5,49767 .549774
FITEM	,5,-49774
FITEM	,5,-49774
FITEM	,5,-49774
FITEM FITEM FITEM	,5,-49774 ,5,49778 ,5,-49785
FITEM FITEM FITEM	,5,-49774 ,5,49778 ,5,-49785 ,5,49789
FITEM FITEM FITEM	,5,-49774 ,5,49778 ,5,-49785 ,5,49789
FITEM FITEM FITEM FITEM	,5,-49774 ,5,49778 ,5,-49785 ,5,49789 ,5,-49796
FITEM FITEM FITEM FITEM	,5,-49774 ,5,49778 ,5,-49785 ,5,49789 ,5,-49796
FITEM FITEM FITEM FITEM FITEM FITEM	,5,-49774 ,5,49778 ,5,-49785 ,5,49789 ,5,-49796 ,5,49800 ,5,-49807
FITEM FITEM FITEM FITEM FITEM FITEM	,5,-49774 ,5,49778 ,5,-49785 ,5,49789 ,5,-49796 ,5,49800 ,5,-49807
FITEM FITEM FITEM FITEM FITEM FITEM FITEM	,5,-49774 ,5,49778 ,5,-49785 ,5,49789 ,5,-49796 ,5,49800 ,5,-49807 ,5,49811
FITEM FITEM FITEM FITEM FITEM FITEM FITEM	,5,-49774 ,5,49778 ,5,-49785 ,5,49789 ,5,-49796 ,5,49800 ,5,-49807 ,5,49811
FITEM FITEM FITEM FITEM FITEM FITEM FITEM	,5,-49774 ,5,49778 ,5,-49785 ,5,49789 ,5,-49796 ,5,49800 ,5,-49807 ,5,49811 ,5,-49818
FITEM FITEM FITEM FITEM FITEM FITEM FITEM FITEM	,5,-49774 ,5,49778 ,5,-49785 ,5,49789 ,5,-49796 ,5,49800 ,5,-49807 ,5,49811 ,5,-49818 ,5,50356
FITEM FITEM FITEM FITEM FITEM FITEM FITEM FITEM	,5,-49774 ,5,49778 ,5,-49785 ,5,49789 ,5,-49796 ,5,49800 ,5,-49807 ,5,49811 ,5,-49818 ,5,50356
FITEM FITEM FITEM FITEM FITEM FITEM FITEM FITEM FITEM	,5,-49774 ,5,49778 ,5,-49785 ,5,49789 ,5,-49786 ,5,49800 ,5,-49807 ,5,49811 ,5,-49818 ,5,50356 ,5,-50400
FITEM FITEM FITEM FITEM FITEM FITEM FITEM FITEM FITEM FITEM	,5,-49774 ,5,49778 ,5,-49785 ,5,49789 ,5,-49786 ,5,49800 ,5,-49807 ,5,49811 ,5,-49818 ,5,50356 ,5,-50400 ,5,50435
FITEM FITEM FITEM FITEM FITEM FITEM FITEM FITEM FITEM FITEM	,5,-49774 ,5,49778 ,5,-49785 ,5,49789 ,5,-49786 ,5,49800 ,5,-49807 ,5,49811 ,5,-49818 ,5,50356 ,5,-50400 ,5,50435
FITEM FITEM FITEM FITEM FITEM FITEM FITEM FITEM FITEM FITEM	,5,-49774 ,5,49778 ,5,-49785 ,5,49789 ,5,-49786 ,5,49800 ,5,-49807 ,5,49811 ,5,-49818 ,5,50356 ,5,-50400 ,5,50435
FITEM FITEM FITEM FITEM FITEM FITEM FITEM FITEM FITEM FITEM FITEM	5,-49774 5,49778 5,-49785 5,49789 5,-49796 5,49800 5,-49807 5,49811 5,-49818 5,50356 5,-50400 5,50435 5,-50479 5,50514
FITEM FITEM FITEM FITEM FITEM FITEM FITEM FITEM FITEM FITEM FITEM	5,-49774 5,49778 5,-49785 5,49789 5,-49796 5,49800 5,-49807 5,49811 5,-49818 5,50356 5,-50400 5,50435 5,-50479 5,50514
FITEM FITEM FITEM FITEM FITEM FITEM FITEM FITEM FITEM FITEM FITEM FITEM	5,-49774 5,49778 5,-49785 5,49789 5,-49786 5,49800 5,-49807 5,49811 5,-49818 5,50356 5,-50400 5,50435 5,-50479 5,50514 5,-50558 5,50558
FITEM FITEM FITEM FITEM FITEM FITEM FITEM FITEM FITEM FITEM FITEM FITEM	5,-49774 5,49778 5,-49785 5,49789 5,-49786 5,49800 5,-49807 5,49811 5,-49818 5,50356 5,-50400 5,50435 5,-50479 5,50514 5,-50558 5,50558
FITEM FITEM FITEM FITEM FITEM FITEM FITEM FITEM FITEM FITEM FITEM FITEM	5,-49774 5,49778 5,-49785 5,49789 5,-49786 5,49800 5,-49807 5,49811 5,-49818 5,50356 5,-50400 5,50435 5,-50479 5,50514 5,-50558 5,50751 5,-50795
FITEM FITEM FITEM FITEM FITEM FITEM FITEM FITEM FITEM FITEM FITEM FITEM	5,-49774 5,49778 5,-49785 5,49789 5,-49786 5,49800 5,-49807 5,49811 5,-49818 5,50356 5,-50400 5,50435 5,-50479 5,50514 5,-50558 5,50751 5,-50795
FITEM FITEM FITEM FITEM FITEM FITEM FITEM FITEM FITEM FITEM FITEM FITEM FITEM FITEM	,5,-49774 ,5,49778 ,5,-49785 ,5,49789 ,5,-49786 ,5,49800 ,5,-49807 ,5,49811 ,5,-49818 ,5,50356 ,5,-50400 ,5,50435 ,5,-50479 ,5,50514 ,5,-50558 ,5,50751 ,5,-50795 ,5,50830
FITEM FITEM FITEM FITEM FITEM FITEM FITEM FITEM FITEM FITEM FITEM FITEM FITEM FITEM	5,-49774 5,49778 5,-49785 5,49789 5,-49786 5,49800 5,-49807 5,49811 5,-49818 5,50356 5,-50400 5,50435 5,-50479 5,50514 5,-50558 5,50751 5,-50795
FITEM FITEM FITEM FITEM FITEM FITEM FITEM FITEM FITEM FITEM FITEM FITEM FITEM FITEM FITEM	,5,-49774 ,5,49778 ,5,-49785 ,5,49789 ,5,-49796 ,5,49800 ,5,-49807 ,5,49811 ,5,-49818 ,5,50356 ,5,-50400 ,5,50435 ,5,-50479 ,5,50514 ,5,-50558 ,5,50751 ,5,-50795 ,5,50830 ,5,-50874
FITEM FITEM FITEM FITEM FITEM FITEM FITEM FITEM FITEM FITEM FITEM FITEM FITEM FITEM FITEM FITEM	,5,-49774 ,5,49778 ,5,-49785 ,5,49789 ,5,-49786 ,5,49800 ,5,-49807 ,5,49811 ,5,-49818 ,5,50356 ,5,-50400 ,5,50435 ,5,-50479 ,5,50514 ,5,-50558 ,5,50751 ,5,-50755 ,5,50830 ,5,-50874 ,5,50909
FITEM FITEM FITEM FITEM FITEM FITEM FITEM FITEM FITEM FITEM FITEM FITEM FITEM FITEM FITEM FITEM	5,-49774 5,49778 5,-49785 5,49789 5,-49786 5,49800 5,-49807 5,49811 5,-49818 5,50356 5,-50400 5,50435 5,-50479 5,50514 5,-50558 5,50751 5,-50755 5,50830 5,-50874 5,50909 5,-50953
FITEM FITEM FITEM FITEM FITEM FITEM FITEM FITEM FITEM FITEM FITEM FITEM FITEM FITEM FITEM FITEM	5,-49774 5,49778 5,-49785 5,49789 5,-49786 5,49800 5,-49807 5,49811 5,-49818 5,50356 5,-50400 5,50435 5,-50479 5,50514 5,-50558 5,50751 5,-50755 5,50830 5,-50874 5,50909 5,-50953
FITEM FITEM FITEM FITEM FITEM FITEM FITEM FITEM FITEM FITEM FITEM FITEM FITEM FITEM FITEM FITEM FITEM	,5,-49774 ,5,49778 ,5,-49785 ,5,49789 ,5,-49786 ,5,49800 ,5,-49807 ,5,49811 ,5,-49818 ,5,50356 ,5,-50400 ,5,50435 ,5,-50479 ,5,50514 ,5,-50558 ,5,50751 ,5,-50755 ,5,50830 ,5,-50874 ,5,50909 ,5,-50953 ,5,50993
FITEM FITEM FITEM FITEM FITEM FITEM FITEM FITEM FITEM FITEM FITEM FITEM FITEM FITEM FITEM FITEM FITEM FITEM	,5,-49774 ,5,49778 ,5,-49785 ,5,49789 ,5,-49786 ,5,49800 ,5,-49807 ,5,49811 ,5,-49818 ,5,50356 ,5,-50400 ,5,50435 ,5,-50479 ,5,50514 ,5,-50558 ,5,50751 ,5,-50795 ,5,50874 ,5,50909 ,5,-50993 ,5,-50998
FITEM FITEM FITEM FITEM FITEM FITEM FITEM FITEM FITEM FITEM FITEM FITEM FITEM FITEM FITEM FITEM FITEM FITEM	,5,-49774 ,5,49778 ,5,-49785 ,5,49789 ,5,-49786 ,5,49800 ,5,-49807 ,5,49811 ,5,-49818 ,5,50356 ,5,-50400 ,5,50435 ,5,-50479 ,5,50514 ,5,-50558 ,5,50751 ,5,-50795 ,5,50874 ,5,50909 ,5,-50993 ,5,-50998
FITEM FITEM FITEM FITEM FITEM FITEM FITEM FITEM FITEM FITEM FITEM FITEM FITEM FITEM FITEM FITEM FITEM FITEM	,5,-49774 ,5,49778 ,5,-49785 ,5,49789 ,5,-49786 ,5,49800 ,5,-49807 ,5,49811 ,5,-49818 ,5,50356 ,5,-50400 ,5,50435 ,5,-50479 ,5,50514 ,5,-50558 ,5,50751 ,5,-50795 ,5,50874 ,5,50909 ,5,-50993 ,5,-50998
FITEM FITEM FITEM FITEM FITEM FITEM FITEM FITEM FITEM FITEM FITEM FITEM FITEM FITEM FITEM FITEM FITEM FITEM	5,-49774 5,49778 5,-49785 5,49789 5,-49780 5,-49800 5,-49807 5,49811 5,-49818 5,50356 5,-50400 5,50435 5,-50479 5,50514 5,-50558 5,50751 5,-50795 5,50830 5,-50874 5,50909 5,-50993 5,50993 5,50998 5,51004 5,-51009
FITEM FITEM FITEM FITEM FITEM FITEM FITEM FITEM FITEM FITEM FITEM FITEM FITEM FITEM FITEM FITEM FITEM FITEM	5,-49774 5,49778 5,-49785 5,49789 5,-49780 5,-49800 5,-49807 5,49811 5,-49818 5,50356 5,-50400 5,50435 5,-50479 5,50514 5,-50558 5,50751 5,-50795 5,50830 5,-50874 5,50909 5,-50993 5,50993 5,50998 5,51004 5,-51009
FITEM FITEM	,5,-49774 ,5,49778 ,5,-49785 ,5,49789 ,5,-49786 ,5,49800 ,5,-49807 ,5,49811 ,5,-49818 ,5,50356 ,5,-50400 ,5,50435 ,5,-50479 ,5,50514 ,5,-50558 ,5,50751 ,5,-50795 ,5,50874 ,5,50909 ,5,-50993 ,5,-50998 ,5,51004 ,5,-51009 ,5,51005
FITEM FITEM FITEM FITEM FITEM FITEM FITEM FITEM FITEM FITEM FITEM FITEM FITEM FITEM FITEM FITEM FITEM FITEM FITEM FITEM	,5,-49774 ,5,49778 ,5,-49785 ,5,49789 ,5,-49786 ,5,49800 ,5,-49807 ,5,49811 ,5,-49818 ,5,50356 ,5,-50400 ,5,50435 ,5,-50479 ,5,50514 ,5,-50558 ,5,50751 ,5,-50795 ,5,50830 ,5,-50874 ,5,50993 ,5,-50993 ,5,-50998 ,5,51004 ,5,-51020
FITEM FITEM FITEM FITEM FITEM FITEM FITEM FITEM FITEM FITEM FITEM FITEM FITEM FITEM FITEM FITEM FITEM FITEM FITEM FITEM	5,-49774 5,49778 5,-49785 5,49789 5,-49789 5,-49800 5,-49807 5,49811 5,-49818 5,50356 5,-50400 5,50435 5,50435 5,50514 5,50514 5,50558 5,50751 5,50751 5,50755 5,50830 5,50993 5,550993 5,550998 5,51004 5,51020 5,51026
FITEM FITEM FITEM FITEM FITEM FITEM FITEM FITEM FITEM FITEM FITEM FITEM FITEM FITEM FITEM FITEM FITEM FITEM FITEM FITEM	5,-49774 5,49778 5,-49785 5,49789 5,-49789 5,-49800 5,-49807 5,49811 5,-49818 5,50356 5,-50400 5,50435 5,50435 5,50514 5,50514 5,50558 5,50751 5,50751 5,50755 5,50830 5,50993 5,550993 5,550998 5,51004 5,51020 5,51026
FITEM FITEM FITEM FITEM FITEM FITEM FITEM FITEM FITEM FITEM FITEM FITEM FITEM FITEM FITEM FITEM FITEM FITEM FITEM FITEM	,5,-49774 ,5,49778 ,5,-49785 ,5,49789 ,5,-49786 ,5,49800 ,5,-49807 ,5,49811 ,5,-49818 ,5,50356 ,5,-50400 ,5,50435 ,5,-50479 ,5,50514 ,5,-50558 ,5,50751 ,5,-50795 ,5,50830 ,5,-50874 ,5,50993 ,5,-50993 ,5,-50998 ,5,51004 ,5,-51020

FITEM,5,51037
FITEM,5,-51042
FITEM,5,51048
FITEM,5,-51053 FITEM,5,51059
FITEM,5,51059
FITEM,5,-51064
FITEIN, 5, 51070
FITEM,5,51070 FITEM,5,-51075
FITEM,5,51081
FITEM,5,-51086
FITEM,5,51092
FITEM,5,-51097
FITEIN, 5,-51097
FITEM, 5, 51103
FITEM,5,-51108
FITEM,5,51114 FITEM,5,-51119
FITEM,5,-51119
FITEM,5,51125
FITEM,5,-51130
FILEM 5 51136
FITEM,5,-51141
FITEM,5,51147
FITEM,5,-51152
FITEM,5,51158
FITEIVI, 5, 51156
FITEM,5,-51163
FITEM,5,51169
FITEM,5,-51174 FITEM,5,51180
FITEM,5,51180
FITEM 5 -51185
EITEM 5 51101
FITEM,5,51191
EITEN/15 -51106
FITEM,5,51202
FITEM,5,-51207
FITEIVI, 5, -51207
FITEM,5,51213 FITEM,5,-51218
FITEM.551218
FITEM,5,51224
FITEIVI, 3, 31224
FITEM,5,-51229
FITEM,5,51235 FITEM,5,-51240
FITEM 5 -512/0
FITEM,5,51246
FITEM,5,-51251
FITEM, 5, 51257
FITEM,5,-51262
FITEM,5,-51262
FITEM,5,-51262 FITEM,5,51268
FITEM,5,-51262 FITEM,5,51268 FITEM,5,-51273
FITEM,5,-51262 FITEM,5,51268 FITEM,5,-51273 FITEM,5,51279
FITEM,5,-51262 FITEM,5,51268 FITEM,5,-51273 FITEM,5,51279 FITEM 5 -51284
FITEM,5,-51262 FITEM,5,51268 FITEM,5,-51273 FITEM,5,51279 FITEM,5,-51284 FITEM,5,51290 FITEM,5,-51295 FITEM,5,51301
FITEM,5,-51262 FITEM,5,51268 FITEM,5,-51273 FITEM,5,51279 FITEM,5,-51284 FITEM,5,51290 FITEM,5,-51295 FITEM,5,51301
FITEM,5,-51262 FITEM,5,51268 FITEM,5,-51273 FITEM,5,-51279 FITEM,5,-51284 FITEM,5,51290 FITEM,5,-51295 FITEM,5,51301 FITEM,5,-51306
FITEM,5,-51262 FITEM,5,51268 FITEM,5,-51273 FITEM,5,-51279 FITEM,5,-51284 FITEM,5,51290 FITEM,5,-51295 FITEM,5,51301 FITEM,5,-51306 FITEM,5,51312
FITEM,5,-51262 FITEM,5,51268 FITEM,5,-51273 FITEM,5,51279 FITEM,5,-51284 FITEM,5,51290 FITEM,5,-51295 FITEM,5,51301 FITEM,5,-51306 FITEM,5,51312 FITEM,5,-51317
FITEM,5,-51262 FITEM,5,51268 FITEM,5,-51273 FITEM,5,51279 FITEM,5,-51284 FITEM,5,51290 FITEM,5,-51295 FITEM,5,51301 FITEM,5,-51306 FITEM,5,51312 FITEM,5,-51317
FITEM,5,-51262 FITEM,5,51268 FITEM,5,-51273 FITEM,5,-51279 FITEM,5,-51284 FITEM,5,51290 FITEM,5,-51295 FITEM,5,-51300 FITEM,5,-51306 FITEM,5,-51317 FITEM,5,-51323
FITEM,5,-51262 FITEM,5,51268 FITEM,5,-51273 FITEM,5,-51279 FITEM,5,-51284 FITEM,5,-51290 FITEM,5,-51295 FITEM,5,-51300 FITEM,5,-51312 FITEM,5,-51317 FITEM,5,-51323 FITEM,5,-51328
FITEM,5,-51262 FITEM,5,51268 FITEM,5,-51273 FITEM,5,-51279 FITEM,5,-51284 FITEM,5,-51290 FITEM,5,-51300 FITEM,5,-51300 FITEM,5,-51312 FITEM,5,-51323 FITEM,5,-51328 FITEM,5,-51334
FITEM,5,-51262 FITEM,5,51268 FITEM,5,-51273 FITEM,5,51279 FITEM,5,-51284 FITEM,5,51290 FITEM,5,-51300 FITEM,5,-51306 FITEM,5,-51312 FITEM,5,-51323 FITEM,5,-51328 FITEM,5,-51334 FITEM,5,-51334
FITEM,5,-51262 FITEM,5,51268 FITEM,5,-51273 FITEM,5,51279 FITEM,5,-51284 FITEM,5,51290 FITEM,5,-51300 FITEM,5,-51306 FITEM,5,-51312 FITEM,5,-51323 FITEM,5,-51328 FITEM,5,-51334 FITEM,5,-51334
FITEM,5,-51262 FITEM,5,51268 FITEM,5,-51273 FITEM,5,-51279 FITEM,5,-51284 FITEM,5,-51290 FITEM,5,-51300 FITEM,5,-51306 FITEM,5,-51317 FITEM,5,-51328 FITEM,5,-51328 FITEM,5,-51339 FITEM,5,-51339 FITEM,5,-51345
FITEM,5,-51262 FITEM,5,51268 FITEM,5,-51273 FITEM,5,51279 FITEM,5,-51284 FITEM,5,51290 FITEM,5,-51300 FITEM,5,-51306 FITEM,5,-51317 FITEM,5,-51323 FITEM,5,-51328 FITEM,5,51334 FITEM,5,-51339 FITEM,5,51345 FITEM,5,51345
FITEM,5,-51262 FITEM,5,51268 FITEM,5,-51273 FITEM,5,51279 FITEM,5,-51284 FITEM,5,51290 FITEM,5,-51300 FITEM,5,-51306 FITEM,5,-51317 FITEM,5,-51328 FITEM,5,-51328 FITEM,5,-51334 FITEM,5,-51339 FITEM,5,51345 FITEM,5,-51350 FITEM,5,-51350
FITEM,5,-51262 FITEM,5,51268 FITEM,5,-51273 FITEM,5,51279 FITEM,5,-51284 FITEM,5,51290 FITEM,5,-51300 FITEM,5,-51306 FITEM,5,-51317 FITEM,5,-51328 FITEM,5,-51328 FITEM,5,-51334 FITEM,5,-51339 FITEM,5,51345 FITEM,5,-51350 FITEM,5,-51350
FITEM,5,-51262 FITEM,5,51268 FITEM,5,-51273 FITEM,5,-51279 FITEM,5,-51284 FITEM,5,-51290 FITEM,5,-51300 FITEM,5,-51306 FITEM,5,-51317 FITEM,5,-51328 FITEM,5,-51328 FITEM,5,-51334 FITEM,5,-51339 FITEM,5,-51350 FITEM,5,-51350 FITEM,5,-51361
FITEM,5,-51262 FITEM,5,51268 FITEM,5,-51273 FITEM,5,-51279 FITEM,5,-51284 FITEM,5,-51290 FITEM,5,-51295 FITEM,5,-51300 FITEM,5,-51306 FITEM,5,-51317 FITEM,5,-51328 FITEM,5,-51328 FITEM,5,-51334 FITEM,5,-51330 FITEM,5,-51350 FITEM,5,-51361 FITEM,5,-51361
FITEM,5,-51262 FITEM,5,51268 FITEM,5,-51273 FITEM,5,-51279 FITEM,5,-51284 FITEM,5,-51290 FITEM,5,-51300 FITEM,5,-51300 FITEM,5,-51317 FITEM,5,-51328 FITEM,5,-51334 FITEM,5,-51334 FITEM,5,-51330 FITEM,5,-51350 FITEM,5,-51361 FITEM,5,-51367 FITEM,5,-51372
FITEM,5,-51262 FITEM,5,51268 FITEM,5,-51273 FITEM,5,-51279 FITEM,5,-51284 FITEM,5,-51290 FITEM,5,-51300 FITEM,5,-51300 FITEM,5,-51317 FITEM,5,-51328 FITEM,5,-51334 FITEM,5,-51334 FITEM,5,-51330 FITEM,5,-51350 FITEM,5,-51361 FITEM,5,-51367 FITEM,5,-51372
FITEM,5,-51262 FITEM,5,51268 FITEM,5,-51273 FITEM,5,-51279 FITEM,5,-51284 FITEM,5,-51290 FITEM,5,-51300 FITEM,5,-51306 FITEM,5,-51317 FITEM,5,-51328 FITEM,5,-51334 FITEM,5,-51334 FITEM,5,-513350 FITEM,5,-51350 FITEM,5,-51361 FITEM,5,-51367 FITEM,5,-51372 FITEM,5,-51378
FITEM,5,-51262 FITEM,5,51268 FITEM,5,-51273 FITEM,5,-51279 FITEM,5,-51284 FITEM,5,-51290 FITEM,5,-51295 FITEM,5,-51300 FITEM,5,-51306 FITEM,5,-51317 FITEM,5,-51328 FITEM,5,-51334 FITEM,5,-513350 FITEM,5,-51350 FITEM,5,-51361 FITEM,5,-51372 FITEM,5,-51378 FITEM,5,-51383
FITEM,5,-51262 FITEM,5,51268 FITEM,5,-51273 FITEM,5,-51279 FITEM,5,-51284 FITEM,5,-51290 FITEM,5,-51295 FITEM,5,-51300 FITEM,5,-51306 FITEM,5,-51317 FITEM,5,-51328 FITEM,5,-51334 FITEM,5,-513350 FITEM,5,-51350 FITEM,5,-51361 FITEM,5,-51372 FITEM,5,-51378 FITEM,5,-51383 FITEM,5,-51389
FITEM,5,-51262 FITEM,5,51268 FITEM,5,-51273 FITEM,5,-51279 FITEM,5,-51284 FITEM,5,-51290 FITEM,5,-51295 FITEM,5,-51300 FITEM,5,-51306 FITEM,5,-51317 FITEM,5,-51328 FITEM,5,-51334 FITEM,5,-513350 FITEM,5,-51350 FITEM,5,-51361 FITEM,5,-51372 FITEM,5,-51378 FITEM,5,-51383

FITEM,5,51400
FITEM,5,-51405
FITEM.5.51411
FITEM,5,-51416
FITEM,5,51422
FITEM,5,-51427 FITEM,5,51433
FITEM.5.51433
FITEM,5,-51438
FITEM,5,51444 FITEM,5,-51449
FITEM,5,-51449
FITEM,5,-51449 FITEM,5,51455
FITEM,5,-51460
FITEIN, 5, -51400
FITEM,5,51466 FITEM,5,-51471
FITEM,5,-51471
FITEM,5,51477
EITEM 5 51402
FITEM,5,-51482
FITEM,5,52099 FITEM,5,-52143
FITEM,5,-52143
FITEM,5,52178
EITEME EDDD
FITEM,5,-52222 FITEM,5,52494
F∏EM,5,52494
FITEM,5,-52538
FITEM,5,52573
EITENAE EDEAT
FITEM,5,-52617
FITEM,5,52659
FITEM,5,-52662
FITEM,5,52670
EITEM 5 52672
FITEM,5,-52673 FITEM,5,52681
FITEM,5,52681
FITEM,5,-52684
FITEM, 5, 52692
FITEM,5,-52695
FITEM,5,52703
FITEM,5,52703
FITEM,5,-52706
FITEM.5.52714
FITEM,5,52714 FITEM,5,-52717
FITEM,5,52725
FITEM,5,-52728
FITEM,5,52736 FITEM,5,-52739
EITEM 5 52720
FITEIN, 5, -527 59
FITEM,5,52747
FITEM,5,-52750
FITEM 5 52758
FITEM,5,-52761
FITEIVI, 5, -52701
FITEM,5,52769
FITEM,5,-52772
FITEM,5,52780
FITEM,5,-52783
FITEM E 50704
FITEM,5,52791
FITEM,5,-52794 FITEM,5,52802
FITEM,5,52802
FITEM,5,-52805
FITEM,5,52813
FITEM,5,-52816
FITEM,5,52824
FITEM,5,-52827
EITEM 6 50005
FITEM,5,52835 FITEM,5,-52838
F∏EM,5,-52838
FITEM,5,52846
FITEM,5,-52849
FITEM,5,52857
FITEM,5,-52860
FITEM,5,52868
FITEM,5,52868
FITEM,5,52868 FITEM,5,-52871
FITEM,5,52868 FITEM,5,-52871 FITEM,5,52879
FITEM,5,52868 FITEM,5,-52871

FITEM.5.52890 FITEM,5,-52893 FITEM,5,52901 FITEM,5,-52904 FITEM,5,52912 FITEM,5,-52915 FITEM,5,52923 FITEM,5,-52926 FITEM,5,52934 FITEM,5,-52937 FITEM, 5, 52945 FITEM,5,-52948 FITEM,5,52956 FITEM,5,-52959 FITEM, 5, 52967 FITEM,5,-52970 FITEM,5,52978 FITEM, 5, -52981 FITEM,5,52989 FITEM,5,-52992 FITEM,5,53000 FITEM,5,-53003 FITEM,5,53011 FITEM,5,-53014 FITEM,5,53022 FITEM,5,-53025 FITEM,5,53033 FITEM,5,-53036 FITEM,5,53044 FITEM,5,-53047 FITEM,5,53055 FITEM,5,-53058 FITEM,5,53066 FITEM,5,-53069 FITEM,5,53077 FITEM,5,-53080 FITEM, 5, 53088 FITEM,5,-53091 FITEM,5,53099 FITEM,5,-53102 FITEM, 5, 53110 FITEM,5,-53113 FITEM,5,53121 FITEM,5,-53124 FITEM,5,53132 FITEM,5,-53135 FITEM,5,53143 FITEM,5,-53146 FITEM,5,53842 FITEM,5,-53886 FITEM,5,54237 FITEM,5,-54281 FITEM,5,54325 FITEM,5,-54326 FITEM,5,54336 FITEM, 5, -54337 FITEM,5,54347 FITEM,5,-54348 FITEM,5,54358 FITEM,5,-54359 FITEM, 5, 54369 FITEM,5,-54370 FITEM,5,54380 FITEM,5,-54381 FITEM,5,54391 FITEM,5,-54392

FITEM,5,	54402
	54402 54402
FITEM,5,	-04403
FITEM,5,	54413
FITEM,5,	-54414
FITEM,5,	54424
FITEM 5	-5//25
FITEM,5, FITEM,5,	-J442J
FITEIVI,5,	54435
FITEM,5,	-54436
FITEM,5,	54446
FITEM,5, FITEM,5,	-54447
FITEM,5, FITEM,5,	51157
	54457
FITEM,5,	-54458
FITEM,5,	54468
FITEM,5,	-54469
FITEM,5,	54479
	E 4 4 0 0
FITEM,5,	-54460
FITEM,5, FITEM,5,	54490
FITEM,5,	-54491
FITEM,5,	54501
FITEM 5	-54502
FITEM,5, FITEM,5,	5450Z
	04012
FITEM,5,	-54513
FITEM,5,	54523
FITEM,5,	-54524
FITEM,5,	54534
FITEM,5,	E 4 E 2 E
	-54535
FITEM,5,	54545
FITEM,5,	-54546
FITEM,5, FITEM,5,	54556
FITEM,5,	-54557
	54567
FITEM,5,	54567
FITEM,5,	-54568
FITEM,5,	54578
FITEM,5,	-54579
FITEM,5,	-54579
FITEM,5,	-54579 54589
FITEM,5, FITEM,5,	-54579 54589 -54590
FITEM,5, FITEM,5, FITEM,5,	-54579 54589 -54590 54600
FITEM,5, FITEM,5, FITEM,5, FITEM,5,	-54579 54589 -54590 54600 -54601
FITEM,5, FITEM,5, FITEM,5, FITEM,5,	-54579 54589 -54590 54600 -54601
FITEM,5, FITEM,5, FITEM,5, FITEM,5,	-54579 54589 -54590 54600 -54601
FITEM,5, FITEM,5, FITEM,5, FITEM,5, FITEM,5,	-54579 54589 -54590 54600 -54601 54611 -54612
FITEM,5, FITEM,5, FITEM,5, FITEM,5, FITEM,5, FITEM,5, FITEM,5,	-54579 54589 -54590 54600 -54601 54611 -54612 54622
FITEM,5, FITEM,5, FITEM,5, FITEM,5, FITEM,5, FITEM,5, FITEM,5, FITEM,5,	-54579 54589 -54590 54600 -54601 54611 54612 54622 -54623
FITEM,5, FITEM,5, FITEM,5, FITEM,5, FITEM,5, FITEM,5, FITEM,5, FITEM,5, FITEM,5,	-54579 54589 -54590 54600 -54601 54611 -54612 54622 -54623 54633
FITEM,5, FITEM,5, FITEM,5, FITEM,5, FITEM,5, FITEM,5, FITEM,5, FITEM,5, FITEM,5,	-54579 54589 -54590 54600 -54601 54611 -54612 54622 -54623 54633
FITEM,5, FITEM,5, FITEM,5, FITEM,5, FITEM,5, FITEM,5, FITEM,5, FITEM,5, FITEM,5, FITEM,5,	-54579 54589 -54590 54600 -54601 54611 -54612 54622 -54623 54633 -54634
FITEM,5, FITEM,5, FITEM,5, FITEM,5, FITEM,5, FITEM,5, FITEM,5, FITEM,5, FITEM,5, FITEM,5, FITEM,5,	-54579 54589 -54590 54600 -54601 54611 -54612 54622 -54623 54633 -54634 54644
FITEM,5, FITEM,5, FITEM,5, FITEM,5, FITEM,5, FITEM,5, FITEM,5, FITEM,5, FITEM,5, FITEM,5, FITEM,5,	-54579 54589 -54590 54600 -54601 54611 -54612 54622 -54623 54633 -54634 54644 -54645
FITEM,5, FITEM,5, FITEM,5, FITEM,5, FITEM,5, FITEM,5, FITEM,5, FITEM,5, FITEM,5, FITEM,5, FITEM,5, FITEM,5, FITEM,5,	-54579 54589 -54590 54600 -54601 54611 -54612 54622 -54623 54633 -54634 54644 -54645 54655
FITEM,5, FITEM,5, FITEM,5, FITEM,5, FITEM,5, FITEM,5, FITEM,5, FITEM,5, FITEM,5, FITEM,5, FITEM,5, FITEM,5, FITEM,5, FITEM,5,	-54579 54589 -54590 54600 -54601 54611 -54612 54622 -54623 54633 -54634 54644 -54645 54655 -54656
FITEM,5, FITEM,5, FITEM,5, FITEM,5, FITEM,5, FITEM,5, FITEM,5, FITEM,5, FITEM,5, FITEM,5, FITEM,5, FITEM,5, FITEM,5, FITEM,5,	-54579 54589 -54590 54600 -54601 54611 -54612 54622 -54623 54633 -54634 54644 -54645 54655 -54656
FITEM,5, FITEM,5, FITEM,5, FITEM,5, FITEM,5, FITEM,5, FITEM,5, FITEM,5, FITEM,5, FITEM,5, FITEM,5, FITEM,5, FITEM,5, FITEM,5,	-54579 54589 -54590 54600 -54601 54611 -54612 54622 -54623 54633 -54634 54644 -54645 54655 -54656 54666
FITEM,5, FITEM,5, FITEM,5, FITEM,5, FITEM,5, FITEM,5, FITEM,5, FITEM,5, FITEM,5, FITEM,5, FITEM,5, FITEM,5, FITEM,5, FITEM,5,	-54579 54589 -54590 54600 -54601 54611 -54612 54622 -54623 54633 -54634 54644 -54645 54655 -54656 54666
FITEM,5, FITEM,5, FITEM,5, FITEM,5, FITEM,5, FITEM,5, FITEM,5, FITEM,5, FITEM,5, FITEM,5, FITEM,5, FITEM,5, FITEM,5, FITEM,5, FITEM,5,	-54579 54589 -54590 54600 -54601 54611 -54612 54622 -54623 54633 -54634 54644 -54645 54655 -54656 54666 -54667 54677
FITEM,5, FITEM,5, FITEM,5, FITEM,5, FITEM,5, FITEM,5, FITEM,5, FITEM,5, FITEM,5, FITEM,5, FITEM,5, FITEM,5, FITEM,5, FITEM,5, FITEM,5, FITEM,5, FITEM,5,	-54579 54589 -54590 54600 -54601 54611 -54612 54622 -54623 54633 -54634 54644 -54645 54655 -54656 54666 -54667 54677 -54678
FITEM,5, FITEM,5, FITEM,5, FITEM,5, FITEM,5, FITEM,5, FITEM,5, FITEM,5, FITEM,5, FITEM,5, FITEM,5, FITEM,5, FITEM,5, FITEM,5, FITEM,5, FITEM,5, FITEM,5, FITEM,5, FITEM,5,	-54579 54589 -54590 54600 -54601 54611 -54612 54622 -54623 54633 -54634 54644 -54645 54655 -54656 54666 -54667 54677 -54678 54688
FITEM,5, FITEM,5, FITEM,5, FITEM,5, FITEM,5, FITEM,5, FITEM,5, FITEM,5, FITEM,5, FITEM,5, FITEM,5, FITEM,5, FITEM,5, FITEM,5, FITEM,5, FITEM,5, FITEM,5, FITEM,5, FITEM,5,	-54579 54589 -54590 54600 -54601 54611 -54612 54622 -54623 54633 -54634 54644 -54645 54655 -54656 54666 -54667 54677 -54678 54688 -54689
FITEM,5, FITEM,5, FITEM,5, FITEM,5, FITEM,5, FITEM,5, FITEM,5, FITEM,5, FITEM,5, FITEM,5, FITEM,5, FITEM,5, FITEM,5, FITEM,5, FITEM,5, FITEM,5, FITEM,5, FITEM,5, FITEM,5,	-54579 54589 -54590 54600 -54601 54611 -54612 54622 -54623 54633 -54634 54644 -54645 54655 -54656 54666 -54667 54677 -54678 54688 -54689
FITEM,5, FITEM,5,	-54579 54589 -54590 54600 -54601 54611 -54612 54622 -54623 54633 -54634 54644 -54645 54655 -54656 54666 -54667 54677 -54678 54688 -54689 54699
FITEM,5, FIT	-54579 54589 -54590 54600 -54601 54611 -54612 54622 -54623 54633 -54634 54644 -54645 54655 -54656 54666 -54667 54677 -54678 54688 -54689 54699 -54700
FITEM,5, FIT	-54579 54589 -54590 54600 -54601 54611 -54612 54622 -54623 54633 -54634 54644 -54645 54655 -54656 54666 -54667 54677 -54678 54688 -54689 54699 -54700 54710
FITEM,5, FIT	-54579 54589 -54590 54600 -54601 54611 -54612 54622 -54623 54633 -54634 54644 -54645 54655 -54656 54666 -54667 54677 -54678 54688 -54689 54699 -54700 54710 -54711
FITEM,5, FIT	-54579 54589 -54590 54600 -54601 54611 -54612 54622 -54623 54633 -54634 54644 -54645 54655 -54656 54666 -54667 54677 -54678 54688 -54689 54699 -54700 54710 -54711
FITEM,5, FIT	-54579 54589 -54590 54600 -54601 54611 -54612 54622 -54623 54633 -54634 54644 -54645 54655 -54656 54666 -54667 54677 -54678 54688 -54689 54699 -54700 54710 -54711 54721
FITEM,5, FIT	-54579 54589 -54590 54600 -54601 54611 -54612 54622 -54623 54633 -54634 54644 -54645 54655 -54656 54666 -54667 54677 -54678 54688 -54689 54699 -54700 54710 -54711 54721 -54722 54722 54722
FITEM,5, FIT	-54579 54589 -54590 54600 -54601 54611 -54612 54622 -54623 54633 -54634 54644 -54645 54655 -54656 54666 -54667 54677 -54678 54688 -54689 54699 -54700 54710 -54711 54721 -54722 54722 54722
FITEM,5, FIT	-54579 54589 -54590 54600 -54601 54611 -54612 54622 -54623 54633 -54634 54644 -54645 54655 -54656 54666 -54667 54677 -54678 54688 -54689 54699 -54700 54710 -54711 54721 -54722 54732 -54733
FITEM,5, FIT	-54579 54589 -54590 54600 -54601 54611 -54612 54622 -54623 54633 -54634 54644 -54645 54655 -54656 54666 -54667 54677 -54678 54688 -54689 54699 -54700 54710 -54711 54721 -54722 54733 54733 54743
FITEM,5, FIT	-54579 54589 -54590 54600 -54601 54611 -54612 54622 -54623 54633 -54634 54644 -54645 54655 -54656 54666 -54667 54677 -54678 54688 -54689 54699 -54700 54710 -54711 54721 -54722 54732 -54733 54743 -54744
FITEM,5, FIT	-54579 54589 -54590 54600 -54601 54611 -54612 54622 -54623 54633 -54634 54644 -54645 54655 -54656 54666 -54667 54677 -54678 54688 -54689 54699 -54700 54710 -54711 54721 -54722 54732 -54733 54743 -54744
FITEM,5, FIT	-54579 54589 -54590 54600 -54601 54611 -54612 54622 -54623 54633 -54634 54644 -54645 54655 -54656 54656 -54657 54677 -54678 54688 -54689 54699 -54700 54710 -54711 54721 -54722 54733 54743 -54744 54754

FITEM.5.54765 FITEM,5,-54766 FITEM,5,54776 FITEM,5,-54777 FITEM,5,54787 FITEM,5,-54788 FITEM,5,54798 FITEM,5,-54799 FITEM,5,54809 FITEM,5,-54810 NSEL,R, , ,P51X CM,contact,NODE CMSEL,A,contact /MREP,EPLOT ALLSEL,ALL VPLOT

! comments: creating contact pair

/COM, CONTACT PAIR CREATION - START CM,_NODECM,NODE CM,_ELEMCM,ELEM CM,_KPCM,KP CM,_LINECM,LINE CM,_AREACM,AREA CM,_VOLUCM,VOLU /GSAV,cwz,gsav,,temp MP,MU,1,0.2 ! coefficient of friction MAT,1 MP,EMIS,1,7.88860905221e-031 R,3 REAL,3 ET,4,170 ET,5,175 R,3,,,1.0,0.1,0, RMORE,,,1.0E20,0.0,1.0, RMORE,0.0,0,1.0,,1.0,0.5 RMORE,0,1.0,1.0,0.0,,1.0 RMORE,10.0 KEYOPT,5,4,0 KEYOPT, 5, 5, 3 KEYOPT,5,7,0 KEYOPT,5,8,0 KEYOPT,5,9,1 KEYOPT,5,10,2 KEYOPT, 5, 11, 0 KEYOPT, 5, 12, 0 KEYOPT,5,2,0 KEYOPT,4,5,0 ! Generate the target surface NSEL,S,,,TARGET CM,_TARGET,NODE TYPE,4 ESLN,S,0 **ESURF** CMSEL,S,_ELEMCM ! Generate the contact surface NSEL,S,,,CONTACT CM,_CONTACT,NODE TYPE,5 ESLN,S,0 **ESURF** ALLSEL ESEL,ALL ESEL,S,TYPE,,4 ESEL,A,TYPE,,5

ESEL,R,REAL,,3 /PSYMB,ESYS,1 /PNUM,TYPE,1 /NUM,1 EPLOT ESEL,ALL ESEL,S,TYPE,,4 ESEL,A,TYPE,,5 ESEL,R,REAL,,3 CMSEL,A,_NODECM CMDEL,_NODECM CMSEL, A, _ELEMCM CMDEL,_ELEMCM CMSEL,S,_KPCM CMDEL,_KPCM CMSEL,S,_LINECM CMDEL,_LINECM CMSEL,S,_AREACM CMDEL,_AREACM CMSEL,S,_VOLUCM CMDEL,_VOLUCM /GRES,cwz,gsav CMDEL,_TARGET CMDEL,_CONTACT /COM, CONTACT PAIR CREATION - END /MREP,EPLOT ALLSEL, ALL /REPLOT VPLOT

! comments: defining major volumes and area for viewing results

CM,indenter,VOLU CMSEL,A,indenter CMDELE, indenter VSEL,R, , , 10 CM,indenter,VOLU CMSEL,A,indenter VSEL,R, , , 2 CM,keyvolume,VOLU CMSEL, A, keyvolume ASEL,R, , , 5 CM, extarea, AREA CMSEL,A,extarea ASEL,R, , , 7 CM, intarea, AREA CMSEL,A,intarea /MREP,EPLOT ALLSEL,ALL VPLOT FINISH CMDELE, INTAREA CMDELE, KEYVOLUME VSEL,R, , , 2 CM,keyvolume,VOLU CMSEL,A,keyvolume ASEL,R, , , 7 CM,intarea,AREA CMSEL,A,intarea /MREP,EPLOT ALLSEL,ALL VPLOT /MREP,EPLOT ALLSEL,ALL VPLOT

! comments: Applying boundary conditions and loading

/SOLU FLST,2,10,5,ORDE,10 FITEM,2,1 FITEM,2,-2 FITEM,2,4 FITEM,2,9 FITEM,2,14 FITEM,2,19 **FITEM,2,24** FITEM,2,29 FITEM,2,33 FITEM,2,42 DA, P51X, SYMM FLST,2,3,4,ORDE,3 FITEM,2,36 FITEM,2,44 FITEM,2,52 !* /GO DL,P51X, ,UY,0 /VIEW, 1, -0.413493917123 , 0.194139313190E-01, -0.910299884529 /ANG, 1, -4.24338859683 /REPLO FLST,2,2,5,ORDE,2 **FITEM,2,13** FITEM,2,35 !* /GO DA,P51X,UZ,0 FLST,2,1,5,ORDE,1 FITEM,2,44 1* /GO DA,P51X,UX,0 FLST,2,1,5,ORDE,1 FITEM,2,44 !* /GO DA,P51X,UZ,0 FLST,2,1,5,ORDE,1 FITEM,2,44 1* /GO DA, P51X, UY, -9 ! initial dent depth before removal of indenter LSWRITE,1, ! Defining load steps FLST,2,1,5,ORDE,1 FITEM,2,44 1* /GO DA,P51X,ALL,0 ! removing indenter LSWRITE,2, FLST,2,6,5,ORDE,6 FITEM,2,7 **FITEM,2,12** FITEM,2,17 FITEM,2,23 FITEM,2,30 FITEM,2,37 /GO !* SFA, P51X, 1, PRES, 27.6 ! applying pressure LSWRITE,3, FLST,2,6,5,ORDE,6 FITEM,2,7

FITEM.2.12 FITEM,2,17 FITEM,2,23 **FITEM,2,30** FITEM,2,37 /GO !* SFA, P51X, 1, PRES, 34.6 LSWRITE,4, FLST,2,6,5,ORDE,6 FITEM,2,7 FITEM,2,12 FITEM,2,17 FITEM,2,23 FITEM,2,30 FITEM,2,37 /GO !* SFA,P51X,1,PRES,24.1 LSWRITE,5, FLST,2,6,5,ORDE,6 FITEM,2,7 FITEM,2,12 **FITEM,2,17** FITEM,2,23 FITEM,2,30 FITEM,2,37 /GO !* SFA,P51X,1,PRES,0 LSWRITE,6, FLST,2,6,5,ORDE,6 FITEM,2,7 FITEM,2,12 **FITEM,2,17** FITEM,2,23 **FITEM,2,30** FITEM,2,37 /GO !* SFA, P51X, 1, PRES, 24.1 LSWRITE,7, FLST,2,6,5,ORDE,6 FITEM,2,7 FITEM,2,12 **FITEM,2,17** FITEM,2,23 FITEM,2,30 FITEM,2,37 /GO !* SFA, P51X, 1, PRES, 34.6 LSWRITE,8, FLST,2,6,5,ORDE,6 FITEM,2,7 **FITEM,2,12 FITEM,2,17** FITEM,2,23 FITEM,2,30 FITEM,2,37 /GO !* SFA,P51X,1,PRES,0 LSWRITE,9, FLST,2,6,5,ORDE,6 FITEM,2,7

FITEM,2,12 FITEM,2,17 FITEM,2,23 **FITEM,2,30 FITEM,2,37** /GO 1* SFA, P51X, 1, PRES, 24.1 LSWRITE,10, FLST,2,6,5,ORDE,6 FITEM,2,7 FITEM,2,12 FITEM,2,17 FITEM,2,23 FITEM,2,30 FITEM,2,37 /GO !* SFA, P51X, 1, PRES, 34.6 LSWRITE,11, FLST,2,6,5,ORDE,6 FITEM,2,7 FITEM,2,12 **FITEM,2,17** FITEM,2,23 FITEM,2,30 **FITEM,2,37** /GO 1* SFA,P51X,1,PRES,0 ! removing pressure LSWRITE,12, !* ! comments: defining non-linear settings ANTYPE.0 NLGEOM,1 NSUBST,100,1000,10 ! defining sub-steps OUTRES, ERASE OUTRES, ALL, 1 AUTOTS,1 LNSRCH,1 TIME,1 /nerr,10000,10000,off ! comments: Solving by load steps LSSOLVE,1,12,1, FINISH ! comments: post processing phase /POST1 /SHOW,WIN32C SET, FIRST /PLOPTS,INFO,3 /CONTOUR,ALL,18 /PNUM,MAT,1 /NUMBER,1 /REPLOT,RESIZE SET,,,,,15 PLESOL,S,1 SET,,,,,,30 PLESOL,S,1 SET,,,,,,180 PLESOL,S,1

SET,,,,,,165 PLESOL,S,1 SET,,,,,150 PLESOL,S,1 PLNSOL,S,1 SET,,,,165 PLNSOL,S,1 !/UIS,ABORT,1 /SHOW,WIN32 /REPLOT,RESIZE FINISH !/EXIT,ALL

E.2 Apdl file for a bar dent

! comments: setting preferences- the below codes helps select static structural analysis by disabling every other analysis settings, static structural is set as 1 and all other analysis set as 0 as shown by the red highlights

/NOPR KEYW, PR_SET, 1 KEYW, PR_STRUC, 1 KEYW, PR_THERM, 0 KEYW, PR_FLUID, 0 KEYW, PR_ELMAG, 0 KEYW, MAGNOD, 0 KEYW, MAGEDG, 0 KEYW, MAGHFE, 0 KEYW, MAGELC, 0 KEYW, PR_MULTI, 0 /GO !* /COM, /COM,Preferences for GUI filtering have been set to display: /COM, Structural 1*

! comments: Selecting elements; This is the section where elements are selected

```
/PREP7

!*

ET,1,SOLID186

!*

ET,2,TARGE170

!*

ET,3,CONTA174

!*
```

! comments: defining real constant; for older version of ansys, the real constants of element needs to be defined, however, some of the new elements do not require real constants

R,1, , , !* R,2,,,, ,, RMORE,,,, ,, RMORE,,,, ,, RMORE,,,,,, RMORE,,,,,, !*

! comments: defining material properties; here the material model and properties are defined

MPTEMP,,,,,,, MPTEMP,1,0 MPDATA, EX, 1,, 210000 ! Young's modulus MPDATA, PRXY, 1,,0.3 ! Poisson ratio /CWD,'D:\ansys' 1* TB,KINH,1,1,8,0 TBTEMP,0 TBPT,,0.0015,315 ! stress-strain data TBPT,,0.003,337 TBPT,,0.012,374 TBPT,,0.02,386 TBPT,,0.05,418 TBPT,,0.07,430 TBPT,,0.09,437 TBPT,,0.135,443

! comments: defining key points; this is the point where the geometry creation starts, four key points are created with the first key point starting from the origin as indicated as 0,0,0. The second key point shows the thickness of the pipe. The 3rd and 4th key point completes the guarter symmetry of the pipe

K,1,0,0,0, K,2,0,17.399,0, K,3,0,306.221,0, K,4,0,323.62,0, KPLOT

! comments: key points 5,6 and 7 defines the radius of the outer and inner wall of the pipe. These points are created in order to be able to create arcs joining the points

K,5,161.81,161.81,0, K,6,144.411,161.81,0, K,7,0,161.81,0,

! comments: Creating lines between key points

LSTR, 1, 2 LSTR, 3, 4 !*

! comments: creating arcs between key points

LARC,4,5,7,161.81, ! radius of outer wall 1* LARC,1,5,7,161.81, LARC, 3, 6, 7, 144.411, ! radius of inner wall 1* LARC, 6, 2, 7, 144.411, LSTR, 6, 5 LPLOT /PNUM,KP,0 /PNUM,LINE,1 /PNUM,AREA,0 /PNUM,VOLU,0 /PNUM,NODE,0 /PNUM,TABN,0 /PNUM,SVAL,0 /NUMBER,0 !* /PNUM,ELEM,0 /REPLOT !*

! comments :creating areas between lines

al,2,3,5,7 al,1,4,6,7

! comments: Extruding areas; the areas are extruded 3 times to create the 3 different volumes. Both the upper and lower half needs to be extruded

VOFFST,1,328.605, ,

VOFFST, 3, 200, ,

VOFFST,8,721.395, , / VOFFST,2,328.605, ,

VOFFST,18,200, ,

VOFFST,23,721.395, ,

! comments: Creating key point to draw bar indenter

K,100,0,323.62,, K,101,0,374.42,, K,102,90,374.42,, K,103,90,323.62,, ! start of the key point which is at the top of the pipe in order to simulate contact

! comments: creating lines between key points

LSTR, 100, 101 LSTR, 101, 102 LSTR, 102, 103 LPLOT LSTR, 100, 103 LFILLT,57,58,15, ,

!* LFILLT,59,58,15, ,

! comments: creating area between lines

al,56,57,60,58,61,59 !*

! comments: extruding area to give length of indenter

VOFFST,33,304.8, , ! length of indenter VPLOT VPLOT vadd,3,6 vadd,2,5 vadd,1,4 LPLOT

! comments: defining element size for indenter

ESIZE,10,0, *! element size* CM,_Y,VOLU VSEL, , , , 7 CM,_Y1,VOLU CHKMSH,'VOLU' CMSEL,S,_Y !*

! comments: meshing the indenter

VSWEEP,_Y1

```
!*
CMDELE,_Y
CMDELE,_Y1
CMDELE,_Y2
!*
VPLOT
LPLOT
FLST,5,4,4,ORDE,4
FITEM,5,12
FITEM, 5, -13
FITEM,5,36
FITEM,5,-37
CM,_Y,LINE
LSEL, , , ,P51X
CM,_Y1,LINE
CMSEL,,_Y
!*
```

! comments: line sizing; this is the point where the lines are divided to create the number of elements

LESIZE,_Y1, , ,<mark>90, , , , ,1</mark> ! 90 is the number of division !* FLST,5,4,4,ORDE,4 FITEM,5,3 FITEM,5,5 FITEM,5,9 FITEM, 5, 11 CM,_Y,LINE LSEL, , , , ,P51X CM,_Y1,LINE CMSEL,,_Y 1* LESIZE,_Y1, , ,<mark>30, , , , ,1</mark> 1* FLST,5,4,4,ORDE,4 FITEM,5,4 FITEM,5,6 FITEM,5,49 FITEM,5,-50 CM,_Y,LINE LSEL, , , , ,P51X CM,_Y1,LINE CMSEL,,_Y 1* LESIZE,_Y1, , ,20, , , , ,1 1* FLST,5,4,4,ORDE,4 FITEM,5,1 FITEM,5,-2 FITEM,5,8 FITEM,5,32 CM,_Y,LINE LSEL, , , ,P51X CM,_Y1,LINE CMSEL,,_Y !* LESIZE,_Y1, , ,<mark>6, , , , ,1</mark> !* CM,_Y,VOLU 2 !* VSEL, , , , CM,_Y1,VOLU CHKMSH,'VOLU' CMSEL,S,_Y !*

! comments: meshing the main volume of the pipe

VSWEEP,_Y1 !* CMDELE,_Y CMDELE,_Y1 CMDELE,_Y2 !* VPLOT

! comment: defining element size for the other volumes

ESIZE,45,0, ! element size FLST,5,2,6,ORDE,2 FITEM,5,3 FITEM,5,8 CM,_Y,VOLU VSEL, , , ,P51X CM,_Y1,VOLU CHKMSH,'VOLU' CMSEL,S,_Y !*

! comments: meshing other volumes

VSWEEP,_Y1 !* CMDELE,_Y CMDELE,_Y1 CMDELE,_Y2 !* FLST,5,2,5,ORDE,2 FITEM,5,39 FITEM,5,-40

! comments: selecting the target area

ASEL,S, , ,P51X APLOT NSLA,S,1 NPLOT

! comments: selecting target nodes from the area

FLST,5,1203,1,ORDE,15 FITEM,5,335 FITEM,5,-346 FITEM,5,366 FITEM,5,857 FITEM,5,-887 FITEM,5,2083 FITEM,5,-3124 FITEM,5,3142 FITEM,5,-3150 FITEM,5,3154 FITEM,5,-3156 FITEM,5,3177 FITEM,5,-3219 FITEM,5,3313 FITEM,5,-3374 NSEL,R, , ,P51X CM,target,NODE CMSEL,A,target /MREP,EPLOT ALLSEL,ALL VPLOT

! comments: selecting contact nodes

NSEL,S,LOC,X,0,161.81! location on the x axisNPLOTNSEL,R,LOC,Y,306.221,323! location on the y axisNPLOTNSEL,R,LOC,Z,0,-304! location on the Z axisNPLOTNPLOT! location on the Z axis

! comments: automatically selected nodes based on the location selected(no need to copy and paste as it automatically generated using the above commands)

FLST,5,13155,1,ORDE,1486 FITEM,5,11385 FITEM,5,-11466 FITEM,5,11480 FITEM,5,-11643 FITEM,5,11650 FITEM, 5, -11731 FITEM, 5, 11745 FITEM,5,-11908 FITEM,5,11915 FITEM, 5, -11996 FITEM,5,12010 FITEM,5,-12173 FITEM,5,12180 FITEM,5,-12261 FITEM,5,12275 FITEM,5,-12438 FITEM, 5, 12445 FITEM,5,-12526 FITEM,5,12540 FITEM,5,-12703 FITEM,5,12710 FITEM, 5, -12879 FITEM, 5, 12976 FITEM,5,-12981 FITEM,5,13364 FITEM,5,-13371 FITEM,5,13415 FITEM,5,-13430 FITEM,5,13453 FITEM,5,-13459 FITEM,5,13505 FITEM,5,-13518 FITEM,5,13542 FITEM,5,-13547 FITEM,5,13595 FITEM,5,-13606 FITEM,5,13631 FITEM,5,-13635 FITEM, 5, 13685 FITEM,5,-13694 FITEM,5,13720 FITEM,5,-13723 FITEM,5,13776 FITEM,5,-13782 FITEM,5,13810 FITEM,5,-13811 FITEM,5,13844 FITEM,5,-13857 FITEM,5,14425 FITEM,5,-14431 FITEM,5,14475 FITEM,5,-14488

FITEM,5,14513	
FITEM,5,-14519	
FITEM,5,14563	
FITEM, 5, 14000	
FITEM,5,-14576	
FITEM,5,14601	
FITEM,5,-14607 FITEM,5,14651	
FITEM 5 1/651	
111210,0,14001	
FITEM,5,-14664	
FITEM 5 1/689	
FITEM,5,14689	
FITEM,5,-14695	
FITEM,5,14739	
FITEIVI, 5, 147 59	
FITEM,5,-14752	
FITEM,5,14777 FITEM,5,-14783	
FITEM 5 -14783	
FITEM,5,14827	
FITEM,5,-14840	
FITEM,5,14865	
FITEM,5,14865 FITEM,5,-14871	
FITEM,5,14915	
FITEM,5,-14928 FITEM,5,14953	
111 - 14 - 14 - 520	
FITEM,5,14953	
EITEM 5 14050	
FITEM,5,14953 FITEM,5,-14959	
FITEM,5,15003	
FITEIN, 5, -15010	
FITEM,5,-15016 FITEM,5,15041	
FITEM,5,-15047	
FITEM,5,15091	
FITEM 5 -15104	
FITEM,5,-15104 FITEM,5,15129	
FITEM,5,15129	
FITEM,5,-15135	
FITEIVI,5,-15155	
FITEM,5,15179	
EITEM 5 15100	
FITEM 5 -15102	
FITEM 5 -15102	
FITEM,5,-15192 FITEM,5,15217	
FITEM,5,-15192 FITEM,5,15217 FITEM,5,-15223	
FITEM,5,-15192 FITEM,5,15217 FITEM,5,-15223	
FITEM,5,-15192 FITEM,5,15217 FITEM,5,-15223	
FITEM,5,-15192 FITEM,5,15217 FITEM,5,-15223 FITEM,5,15267 FITEM,5,-15280	
FITEM,5,-15192 FITEM,5,15217 FITEM,5,-15223 FITEM,5,15267 FITEM,5,-15280	
FITEM,5,-15192 FITEM,5,15217 FITEM,5,-15223 FITEM,5,15267 FITEM,5,-15280 FITEM,5,15305	
FITEM,5,-15192 FITEM,5,15217 FITEM,5,-15223 FITEM,5,15267 FITEM,5,-15280 FITEM,5,15305 FITEM,5,-15311	
FITEM,5,-15192 FITEM,5,15217 FITEM,5,-15223 FITEM,5,15267 FITEM,5,-15280 FITEM,5,15305 FITEM,5,-15311	
FITEM,5,-15192 FITEM,5,15217 FITEM,5,-15223 FITEM,5,15267 FITEM,5,-15280 FITEM,5,15305 FITEM,5,-15311	
FITEM,5,-15192 FITEM,5,15217 FITEM,5,-15223 FITEM,5,15267 FITEM,5,-15280 FITEM,5,15305 FITEM,5,15311 FITEM,5,15355 FITEM,5,-15368	
FITEM,5,-15192 FITEM,5,15217 FITEM,5,-15223 FITEM,5,15267 FITEM,5,-15280 FITEM,5,15305 FITEM,5,15311 FITEM,5,15355 FITEM,5,-15368	
FITEM,5,-15192 FITEM,5,15217 FITEM,5,-15223 FITEM,5,15267 FITEM,5,-15280 FITEM,5,15305 FITEM,5,-15311 FITEM,5,15355 FITEM,5,-15368 FITEM,5,15393	
FITEM,5,-15192 FITEM,5,15217 FITEM,5,-15223 FITEM,5,15267 FITEM,5,-15280 FITEM,5,15305 FITEM,5,-15311 FITEM,5,15355 FITEM,5,-15368 FITEM,5,15393 FITEM,5,-15399	
FITEM,5,-15192 FITEM,5,15217 FITEM,5,-15223 FITEM,5,15267 FITEM,5,-15280 FITEM,5,15305 FITEM,5,-15311 FITEM,5,15355 FITEM,5,-15393 FITEM,5,-15399 FITEM,5,-15399	
FITEM,5,-15192 FITEM,5,15217 FITEM,5,-15223 FITEM,5,15267 FITEM,5,-15280 FITEM,5,15305 FITEM,5,-15311 FITEM,5,15355 FITEM,5,-15393 FITEM,5,-15399 FITEM,5,-15399	
FITEM,5,-15192 FITEM,5,15217 FITEM,5,-15223 FITEM,5,15267 FITEM,5,-15280 FITEM,5,15305 FITEM,5,-15311 FITEM,5,15355 FITEM,5,-15393 FITEM,5,-15399 FITEM,5,15443 FITEM,5,-15446	
FITEM,5,-15192 FITEM,5,15217 FITEM,5,-15223 FITEM,5,15267 FITEM,5,-15280 FITEM,5,15305 FITEM,5,-15311 FITEM,5,15355 FITEM,5,-15393 FITEM,5,-15399 FITEM,5,15443 FITEM,5,-15446	
FITEM,5,-15192 FITEM,5,15217 FITEM,5,-15223 FITEM,5,15267 FITEM,5,-15280 FITEM,5,15305 FITEM,5,-15311 FITEM,5,15355 FITEM,5,-15393 FITEM,5,15393 FITEM,5,15443 FITEM,5,15443 FITEM,5,15481	
FITEM,5,-15192 FITEM,5,15217 FITEM,5,-15223 FITEM,5,15267 FITEM,5,-15280 FITEM,5,15305 FITEM,5,-15311 FITEM,5,15355 FITEM,5,-15393 FITEM,5,15393 FITEM,5,15443 FITEM,5,15443 FITEM,5,15481 FITEM,5,15487	
FITEM,5,-15192 FITEM,5,15217 FITEM,5,-15223 FITEM,5,15267 FITEM,5,-15280 FITEM,5,15305 FITEM,5,-15311 FITEM,5,15355 FITEM,5,-15393 FITEM,5,15393 FITEM,5,15443 FITEM,5,15443 FITEM,5,15481 FITEM,5,15487	
FITEM,5,-15192 FITEM,5,15217 FITEM,5,15223 FITEM,5,15267 FITEM,5,-15280 FITEM,5,15305 FITEM,5,-15311 FITEM,5,15355 FITEM,5,-15368 FITEM,5,15393 FITEM,5,15443 FITEM,5,15443 FITEM,5,15481 FITEM,5,15481 FITEM,5,15487 FITEM,5,15531	
FITEM,5,-15192 FITEM,5,15217 FITEM,5,15223 FITEM,5,15267 FITEM,5,-15280 FITEM,5,15305 FITEM,5,-15311 FITEM,5,15355 FITEM,5,-15368 FITEM,5,15393 FITEM,5,15443 FITEM,5,15443 FITEM,5,15481 FITEM,5,15481 FITEM,5,15531 FITEM,5,15544	
FITEM,5,-15192 FITEM,5,15217 FITEM,5,-15223 FITEM,5,-15267 FITEM,5,-15280 FITEM,5,-15305 FITEM,5,-15311 FITEM,5,-15355 FITEM,5,-15393 FITEM,5,-15393 FITEM,5,-15443 FITEM,5,-15481 FITEM,5,-15487 FITEM,5,-15544 FITEM,5,-15544 FITEM,5,-15544	
FITEM,5,-15192 FITEM,5,15217 FITEM,5,-15223 FITEM,5,-15267 FITEM,5,-15280 FITEM,5,-15305 FITEM,5,-15311 FITEM,5,-15355 FITEM,5,-15393 FITEM,5,-15393 FITEM,5,-15443 FITEM,5,-15481 FITEM,5,-15487 FITEM,5,-15544 FITEM,5,-15544 FITEM,5,-15544	
FITEM,5,-15192 FITEM,5,15217 FITEM,5,-15223 FITEM,5,-15267 FITEM,5,-15280 FITEM,5,-15305 FITEM,5,-15311 FITEM,5,-15355 FITEM,5,-15393 FITEM,5,-15393 FITEM,5,-15443 FITEM,5,-15481 FITEM,5,-15487 FITEM,5,-15544 FITEM,5,-15544 FITEM,5,-15544	
FITEM,5,-15192 FITEM,5,15217 FITEM,5,15223 FITEM,5,15267 FITEM,5,15280 FITEM,5,15305 FITEM,5,15305 FITEM,5,15355 FITEM,5,15393 FITEM,5,15393 FITEM,5,15443 FITEM,5,15443 FITEM,5,15481 FITEM,5,15544 FITEM,5,15544 FITEM,5,15569 FITEM,5,15575 FITEM,5,15619	
FITEM,5,-15192 FITEM,5,15217 FITEM,5,15223 FITEM,5,15267 FITEM,5,15280 FITEM,5,15305 FITEM,5,15305 FITEM,5,15355 FITEM,5,15393 FITEM,5,15393 FITEM,5,15443 FITEM,5,15443 FITEM,5,15481 FITEM,5,15544 FITEM,5,15544 FITEM,5,15569 FITEM,5,15575 FITEM,5,15619	
FITEM,5,-15192 FITEM,5,15217 FITEM,5,15223 FITEM,5,15267 FITEM,5,-15280 FITEM,5,15305 FITEM,5,-15311 FITEM,5,15355 FITEM,5,-15393 FITEM,5,15393 FITEM,5,15443 FITEM,5,15443 FITEM,5,15481 FITEM,5,15481 FITEM,5,15531 FITEM,5,15544 FITEM,5,15569 FITEM,5,15575 FITEM,5,15619 FITEM,5,-15632	
FITEM,5,-15192 FITEM,5,15217 FITEM,5,15223 FITEM,5,15267 FITEM,5,-15280 FITEM,5,15305 FITEM,5,-15311 FITEM,5,15355 FITEM,5,-15393 FITEM,5,15393 FITEM,5,15443 FITEM,5,15443 FITEM,5,15481 FITEM,5,15481 FITEM,5,15531 FITEM,5,15544 FITEM,5,15569 FITEM,5,15575 FITEM,5,15619 FITEM,5,-15632	
FITEM,5,-15192 FITEM,5,15217 FITEM,5,15223 FITEM,5,15267 FITEM,5,15267 FITEM,5,15305 FITEM,5,15305 FITEM,5,15355 FITEM,5,15393 FITEM,5,15393 FITEM,5,15443 FITEM,5,15443 FITEM,5,15481 FITEM,5,15481 FITEM,5,15531 FITEM,5,15569 FITEM,5,15575 FITEM,5,15619 FITEM,5,15632 FITEM,5,15632 FITEM,5,15657	
FITEM,5,-15192 FITEM,5,15217 FITEM,5,15223 FITEM,5,15267 FITEM,5,15267 FITEM,5,15305 FITEM,5,15305 FITEM,5,15355 FITEM,5,15393 FITEM,5,15393 FITEM,5,15443 FITEM,5,15443 FITEM,5,15443 FITEM,5,15481 FITEM,5,15544 FITEM,5,15569 FITEM,5,15575 FITEM,5,15619 FITEM,5,15632 FITEM,5,15657 FITEM,5,15663	
FITEM,5,-15192 FITEM,5,15217 FITEM,5,15223 FITEM,5,15267 FITEM,5,15267 FITEM,5,15305 FITEM,5,15305 FITEM,5,15355 FITEM,5,15393 FITEM,5,15393 FITEM,5,15443 FITEM,5,15443 FITEM,5,15443 FITEM,5,15481 FITEM,5,15544 FITEM,5,15569 FITEM,5,15575 FITEM,5,15619 FITEM,5,15632 FITEM,5,15657 FITEM,5,15663	
FITEM,5,-15192 FITEM,5,15217 FITEM,5,15223 FITEM,5,15267 FITEM,5,15267 FITEM,5,15305 FITEM,5,15305 FITEM,5,15355 FITEM,5,15393 FITEM,5,15393 FITEM,5,15443 FITEM,5,15443 FITEM,5,15443 FITEM,5,15481 FITEM,5,15531 FITEM,5,15544 FITEM,5,15569 FITEM,5,15575 FITEM,5,15619 FITEM,5,15657 FITEM,5,15657 FITEM,5,15657 FITEM,5,156633 FITEM,5,156633 FITEM,5,156707	
FITEM,5,-15192 FITEM,5,15217 FITEM,5,15223 FITEM,5,15267 FITEM,5,15267 FITEM,5,15305 FITEM,5,15305 FITEM,5,15355 FITEM,5,15393 FITEM,5,15393 FITEM,5,15443 FITEM,5,15443 FITEM,5,15443 FITEM,5,15481 FITEM,5,15481 FITEM,5,15531 FITEM,5,15569 FITEM,5,15575 FITEM,5,15619 FITEM,5,15657 FITEM,5,15657 FITEM,5,15657 FITEM,5,156633 FITEM,5,156633 FITEM,5,15707 FITEM,5,15707 FITEM,5,15700	
FITEM,5,-15192 FITEM,5,15217 FITEM,5,15223 FITEM,5,15267 FITEM,5,15267 FITEM,5,15305 FITEM,5,15305 FITEM,5,15355 FITEM,5,15393 FITEM,5,15393 FITEM,5,15443 FITEM,5,15443 FITEM,5,15443 FITEM,5,15481 FITEM,5,15481 FITEM,5,15531 FITEM,5,15569 FITEM,5,15575 FITEM,5,15619 FITEM,5,15657 FITEM,5,15657 FITEM,5,15657 FITEM,5,156633 FITEM,5,156633 FITEM,5,15707 FITEM,5,15707 FITEM,5,15700	
FITEM,5,-15192 FITEM,5,15217 FITEM,5,15223 FITEM,5,15267 FITEM,5,15267 FITEM,5,15305 FITEM,5,15305 FITEM,5,15355 FITEM,5,15393 FITEM,5,15393 FITEM,5,15443 FITEM,5,15443 FITEM,5,15443 FITEM,5,15481 FITEM,5,15481 FITEM,5,15531 FITEM,5,15569 FITEM,5,15575 FITEM,5,15619 FITEM,5,15657 FITEM,5,15657 FITEM,5,15657 FITEM,5,156633 FITEM,5,156633 FITEM,5,15707 FITEM,5,15707 FITEM,5,15700	
FITEM,5,-15192 FITEM,5,15217 FITEM,5,15223 FITEM,5,15267 FITEM,5,15267 FITEM,5,15305 FITEM,5,15305 FITEM,5,15355 FITEM,5,15393 FITEM,5,15393 FITEM,5,15443 FITEM,5,15443 FITEM,5,15443 FITEM,5,15443 FITEM,5,15531 FITEM,5,15544 FITEM,5,15569 FITEM,5,15575 FITEM,5,15657 FITEM,5,156632 FITEM,5,156633 FITEM,5,15707 FITEM,5,15707 FITEM,5,15707 FITEM,5,15745 FITEM,5,15751	
FITEM,5,-15192 FITEM,5,15217 FITEM,5,15223 FITEM,5,15267 FITEM,5,15267 FITEM,5,15305 FITEM,5,15305 FITEM,5,15355 FITEM,5,15393 FITEM,5,15393 FITEM,5,15443 FITEM,5,15443 FITEM,5,15443 FITEM,5,15481 FITEM,5,15481 FITEM,5,15531 FITEM,5,15569 FITEM,5,15575 FITEM,5,15619 FITEM,5,15657 FITEM,5,15657 FITEM,5,15657 FITEM,5,156633 FITEM,5,156633 FITEM,5,15707 FITEM,5,15707 FITEM,5,15700	
FITEM,5,-15192 FITEM,5,15217 FITEM,5,15223 FITEM,5,15267 FITEM,5,15267 FITEM,5,15305 FITEM,5,15305 FITEM,5,15355 FITEM,5,15393 FITEM,5,15393 FITEM,5,15443 FITEM,5,15443 FITEM,5,15443 FITEM,5,15443 FITEM,5,15531 FITEM,5,15544 FITEM,5,15569 FITEM,5,15575 FITEM,5,15657 FITEM,5,15663 FITEM,5,15663 FITEM,5,15707 FITEM,5,15707 FITEM,5,15745 FITEM,5,15745 FITEM,5,15751 FITEM,5,15751 FITEM,5,15795	
FITEM,5,-15192 FITEM,5,15217 FITEM,5,15223 FITEM,5,15267 FITEM,5,15267 FITEM,5,15305 FITEM,5,15305 FITEM,5,15355 FITEM,5,15393 FITEM,5,15393 FITEM,5,15443 FITEM,5,15443 FITEM,5,15443 FITEM,5,15444 FITEM,5,15531 FITEM,5,15544 FITEM,5,15569 FITEM,5,15569 FITEM,5,156632 FITEM,5,156632 FITEM,5,15707 FITEM,5,15707 FITEM,5,15707 FITEM,5,15745 FITEM,5,15795 FITEM,5,15795 FITEM,5,15795 FITEM,5,15795 FITEM,5,15795 FITEM,5,15795 FITEM,5,15795	
FITEM,5,-15192 FITEM,5,15217 FITEM,5,15223 FITEM,5,15267 FITEM,5,15267 FITEM,5,15305 FITEM,5,15305 FITEM,5,15355 FITEM,5,15393 FITEM,5,15393 FITEM,5,15393 FITEM,5,15443 FITEM,5,15443 FITEM,5,15443 FITEM,5,15481 FITEM,5,15487 FITEM,5,15569 FITEM,5,15575 FITEM,5,15679 FITEM,5,15677 FITEM,5,15707 FITEM,5,15745 FITEM,5,15745 FITEM,5,15745 FITEM,5,15795 FITEM,5,15795 FITEM,5,15795 FITEM,5,15808 FITEM,5,15803	
FITEM,5,-15192 FITEM,5,15217 FITEM,5,15223 FITEM,5,15267 FITEM,5,15267 FITEM,5,15305 FITEM,5,15305 FITEM,5,15355 FITEM,5,15393 FITEM,5,15393 FITEM,5,15393 FITEM,5,15443 FITEM,5,15443 FITEM,5,15443 FITEM,5,15481 FITEM,5,15487 FITEM,5,15569 FITEM,5,15575 FITEM,5,15679 FITEM,5,15677 FITEM,5,15707 FITEM,5,15745 FITEM,5,15745 FITEM,5,15745 FITEM,5,15795 FITEM,5,15795 FITEM,5,15795 FITEM,5,15808 FITEM,5,15803	
FITEM,5,-15192 FITEM,5,15217 FITEM,5,15223 FITEM,5,15267 FITEM,5,15267 FITEM,5,15305 FITEM,5,15305 FITEM,5,15355 FITEM,5,15393 FITEM,5,15393 FITEM,5,15443 FITEM,5,15443 FITEM,5,15443 FITEM,5,15443 FITEM,5,15444 FITEM,5,15531 FITEM,5,15569 FITEM,5,15575 FITEM,5,15619 FITEM,5,156632 FITEM,5,156633 FITEM,5,15707 FITEM,5,15707 FITEM,5,15707 FITEM,5,15707 FITEM,5,15705 FITEM,5,15795 FITEM,5,15795 FITEM,5,15795 FITEM,5,15808 FITEM,5,15833 FITEM,5,15833 FITEM,5,15833	
FITEM,5,-15192 FITEM,5,15217 FITEM,5,15223 FITEM,5,15267 FITEM,5,15267 FITEM,5,15305 FITEM,5,15305 FITEM,5,15355 FITEM,5,15393 FITEM,5,15393 FITEM,5,15443 FITEM,5,15443 FITEM,5,15443 FITEM,5,15443 FITEM,5,15443 FITEM,5,15444 FITEM,5,15531 FITEM,5,15544 FITEM,5,15569 FITEM,5,15663 FITEM,5,15663 FITEM,5,15663 FITEM,5,15707 FITEM,5,15707 FITEM,5,15707 FITEM,5,15705 FITEM,5,15795 FITEM,5,15795 FITEM,5,157833 FITEM,5,15833 FITEM,5,15833 FITEM,5,15833 FITEM,5,15833	
FITEM,5,-15192 FITEM,5,15217 FITEM,5,15223 FITEM,5,15267 FITEM,5,15267 FITEM,5,15305 FITEM,5,15305 FITEM,5,15355 FITEM,5,15393 FITEM,5,15393 FITEM,5,15443 FITEM,5,15443 FITEM,5,15443 FITEM,5,15443 FITEM,5,15443 FITEM,5,15444 FITEM,5,15531 FITEM,5,15544 FITEM,5,15569 FITEM,5,15663 FITEM,5,15663 FITEM,5,15663 FITEM,5,15707 FITEM,5,15707 FITEM,5,15707 FITEM,5,15705 FITEM,5,15795 FITEM,5,15795 FITEM,5,157833 FITEM,5,15833 FITEM,5,15833 FITEM,5,15833 FITEM,5,15833	
FITEM,5,-15192 FITEM,5,15217 FITEM,5,15223 FITEM,5,15267 FITEM,5,15267 FITEM,5,15305 FITEM,5,15305 FITEM,5,15355 FITEM,5,15393 FITEM,5,15393 FITEM,5,15443 FITEM,5,15443 FITEM,5,15443 FITEM,5,15443 FITEM,5,15443 FITEM,5,15444 FITEM,5,15531 FITEM,5,15569 FITEM,5,15663 FITEM,5,15663 FITEM,5,15663 FITEM,5,15707 FITEM,5,15707 FITEM,5,15707 FITEM,5,15707 FITEM,5,15705 FITEM,5,15705 FITEM,5,15705 FITEM,5,15705 FITEM,5,15705 FITEM,5,15783 FITEM,5,15833 FITEM,5,15833 FITEM,5,15883 FITEM,5,15883 FITEM,5,15883	
FITEM,5,-15192 FITEM,5,15217 FITEM,5,15223 FITEM,5,15267 FITEM,5,15267 FITEM,5,15305 FITEM,5,15305 FITEM,5,15355 FITEM,5,15393 FITEM,5,15393 FITEM,5,15443 FITEM,5,15443 FITEM,5,15443 FITEM,5,15443 FITEM,5,15444 FITEM,5,15531 FITEM,5,15569 FITEM,5,15569 FITEM,5,156632 FITEM,5,156633 FITEM,5,156633 FITEM,5,15707 FITEM,5,15707 FITEM,5,15707 FITEM,5,15707 FITEM,5,15707 FITEM,5,15705 FITEM,5,15705 FITEM,5,15795 FITEM,5,15795 FITEM,5,15808 FITEM,5,15833 FITEM,5,15833 FITEM,5,15896 FITEM,5,158921	
FITEM,5,-15192 FITEM,5,15217 FITEM,5,15223 FITEM,5,15267 FITEM,5,15267 FITEM,5,15305 FITEM,5,15305 FITEM,5,15355 FITEM,5,15393 FITEM,5,15393 FITEM,5,15443 FITEM,5,15443 FITEM,5,15443 FITEM,5,15443 FITEM,5,15443 FITEM,5,15444 FITEM,5,15531 FITEM,5,15569 FITEM,5,15663 FITEM,5,15663 FITEM,5,15663 FITEM,5,15707 FITEM,5,15707 FITEM,5,15707 FITEM,5,15707 FITEM,5,15705 FITEM,5,15705 FITEM,5,15705 FITEM,5,15705 FITEM,5,15705 FITEM,5,15783 FITEM,5,15833 FITEM,5,15833 FITEM,5,15883 FITEM,5,15883 FITEM,5,15883	

FITEM,5,15971
FITEM,5,-15984
FITEM,5,16009
FITEM,5,-16015 FITEM,5,16059
FITEM,5,-16072
FITEM,5,16097
FITEM,5,-16103 FITEM,5,16147
FITEM 5 -16160
FITEM,5,16185 FITEM,5,-16191
FITEM,5,16235
FITEM,5,-16248
FITEM,5,16273 FITEM,5,-16279
FITEM,5,16323
FITEM,5,-16336
FITEM,5,16361 FITEM,5,-16367
FITEM.5.16411
FITEM,5,-16424 FITEM,5,16449
FITEM,5,16449 FITEM,5,-16455
FITEM,5,16499
FITEM,5,-16512 FITEM,5,16537
FITEM,5,16537 FITEM,5,-16543
FITEM,5,16587
FITEM,5,-16600 FITEM,5,16625
FITEM,5,-16631
FITEM,5,16675
FITEM,5,-16688 FITEM,5,16713
FITEM,5,-16719
FITEM,5,16763 FITEM,5,-16776
FITEM,5,-16776 FITEM,5,16801
FITEM,5,-16807
FITEM,5,-16807 FITEM,5,16851 FITEM,5,-16864
FITEM,5,-16864 FITEM,5,16889
FITEM,5,-16895
FITEM.5.16939
FITEM,5,-16952 FITEM,5,16977
FITEM,5,-16983 FITEM,5,17027
FITEM,5,17027
FITEM,5,-17040 FITEM,5,17065
FITEM,5,17065 FITEM,5,-17071 FITEM,5,17115
FITEM,5,17115
FITEM,5,-17128 FITEM,5,17153
FITEM,5,-17159
FITEM,5,17203
FITEM,5,-17216 FITEM,5,17241
FITEM,5,17241 FITEM,5,-17247
FITEM,5,17291 FITEM,5,-17304
FITEM,5,17329 FITEM,5,-17335
FITEM,5,-17335
FITEM,5,17379 FITEM,5,-17392
, -,

FITEM,5,17417
FITEM,5,-17423
FITEM 5 17467
FITEM,5,-17480
FITEM,5,17505
FITEM,5,-17511 FITEM,5,17555
FITEM,5,17555
FITEM,5,-17568
LITEW 5 47500
FITEM,5,17593
FITEM,5,-17599 FITEM,5,17643
FITEM.5.17643
FITEM,5,-17656
FITEM,5,17681
FITEM,5,-17687
FITEM,5,17731
FITEM,5,-17744
FITEM,5,17769 FITEM,5,-17775
FITEM,5,-17775
FITEM,5,17819
FITEM,5,-17832
FITEM,5,17857 FITEM,5,-17863
FITEM,5,-17863
FITEM,5,17907
EITEM 5 -17020
FITEM,5,-17920 FITEM,5,17945
FITEIN,5,17945
FITEM,5,-17951
FITEM,5,17995
EITEM 5 -18008
FITEM,5,-18008 FITEM,5,18033
FITEM,5,18033
FITEM,5,-18039
FITEM, 5, 18083
FITEM,5,-18096 FITEM,5,18121
FITEM,5,18121
FITEM,5,-18127
FITEM.5.18171
FITEM,5,18171
FITEM,5,18171 FITEM,5,-18184
FITEM,5,18209
FITEM,5,18209 FITEM,5,-18215
FITEM,5,18209 FITEM,5,-18215
FITEM,5,18209 FITEM,5,-18215
FITEM,5,18209 FITEM,5,-18215 FITEM,5,18259 FITEM,5,-18272
FITEM,5,18209 FITEM,5,-18215 FITEM,5,18259 FITEM,5,-18272 FITEM,5,18297
FITEM,5,18209 FITEM,5,-18215 FITEM,5,18259 FITEM,5,-18272 FITEM,5,18297 FITEM,5,-18303
FITEM,5,18209 FITEM,5,-18215 FITEM,5,18259 FITEM,5,-18272 FITEM,5,18297 FITEM,5,-18303
FITEM,5,18209 FITEM,5,-18215 FITEM,5,18259 FITEM,5,-18272 FITEM,5,18297 FITEM,5,-18303
FITEM,5,18209 FITEM,5,-18215 FITEM,5,18259 FITEM,5,-18272 FITEM,5,18297 FITEM,5,-18303 FITEM,5,18347 FITEM,5,-18360
FITEM,5,18209 FITEM,5,-18215 FITEM,5,18259 FITEM,5,-18272 FITEM,5,18297 FITEM,5,-18303 FITEM,5,18347 FITEM,5,-18360 FITEM,5,18385
FITEM,5,18209 FITEM,5,-18215 FITEM,5,18259 FITEM,5,-18272 FITEM,5,18297 FITEM,5,-18303 FITEM,5,18347 FITEM,5,-18360 FITEM,5,18385
FITEM,5,18209 FITEM,5,-18215 FITEM,5,18259 FITEM,5,-18272 FITEM,5,18297 FITEM,5,-18303 FITEM,5,18347 FITEM,5,-18360 FITEM,5,18385 FITEM,5,-18391
FITEM,5,18209 FITEM,5,-18215 FITEM,5,18259 FITEM,5,-18272 FITEM,5,18297 FITEM,5,-18303 FITEM,5,18347 FITEM,5,-18360 FITEM,5,18385 FITEM,5,-18391 FITEM,5,18435
FITEM,5,18209 FITEM,5,-18215 FITEM,5,18259 FITEM,5,-18272 FITEM,5,18297 FITEM,5,-18303 FITEM,5,-18360 FITEM,5,-18360 FITEM,5,-18391 FITEM,5,-18435 FITEM,5,-18448
FITEM,5,18209 FITEM,5,-18215 FITEM,5,18259 FITEM,5,-18272 FITEM,5,18297 FITEM,5,-18303 FITEM,5,18347 FITEM,5,-18360 FITEM,5,18385 FITEM,5,-18391 FITEM,5,18435 FITEM,5,-18448 FITEM,5,18473
FITEM,5,18209 FITEM,5,-18215 FITEM,5,-18272 FITEM,5,-18272 FITEM,5,-18303 FITEM,5,-18303 FITEM,5,-18360 FITEM,5,-18360 FITEM,5,-18391 FITEM,5,-18473 FITEM,5,-18473 FITEM,5,-18479
FITEM,5,18209 FITEM,5,-18215 FITEM,5,18259 FITEM,5,18272 FITEM,5,18297 FITEM,5,18303 FITEM,5,18347 FITEM,5,18385 FITEM,5,18385 FITEM,5,18435 FITEM,5,18443 FITEM,5,18473 FITEM,5,18479 FITEM,5,18523
FITEM,5,18209 FITEM,5,-18215 FITEM,5,18259 FITEM,5,18272 FITEM,5,18297 FITEM,5,18303 FITEM,5,18347 FITEM,5,18385 FITEM,5,18385 FITEM,5,18435 FITEM,5,18443 FITEM,5,18473 FITEM,5,18479 FITEM,5,18523
FITEM,5,18209 FITEM,5,-18215 FITEM,5,-18272 FITEM,5,-18272 FITEM,5,-18303 FITEM,5,-18303 FITEM,5,-18360 FITEM,5,-18360 FITEM,5,-18391 FITEM,5,-18473 FITEM,5,-18473 FITEM,5,-18479 FITEM,5,-18523 FITEM,5,-18536
FITEM,5,18209 FITEM,5,-18215 FITEM,5,-18259 FITEM,5,-18272 FITEM,5,-18207 FITEM,5,-18303 FITEM,5,-18303 FITEM,5,-18345 FITEM,5,-18435 FITEM,5,-18448 FITEM,5,-18473 FITEM,5,-18479 FITEM,5,-18523 FITEM,5,-18536 FITEM,5,-18561
FITEM,5,18209 FITEM,5,-18215 FITEM,5,18259 FITEM,5,18297 FITEM,5,18297 FITEM,5,18303 FITEM,5,18347 FITEM,5,18385 FITEM,5,18385 FITEM,5,18435 FITEM,5,18473 FITEM,5,18473 FITEM,5,18473 FITEM,5,18523 FITEM,5,18561 FITEM,5,18561 FITEM,5,18561 FITEM,5,18567
FITEM,5,18209 FITEM,5,-18215 FITEM,5,18259 FITEM,5,18297 FITEM,5,18297 FITEM,5,18303 FITEM,5,18347 FITEM,5,18385 FITEM,5,18385 FITEM,5,18435 FITEM,5,18473 FITEM,5,18473 FITEM,5,18473 FITEM,5,18523 FITEM,5,18561 FITEM,5,18561 FITEM,5,18561 FITEM,5,18567
FITEM,5,18209 FITEM,5,-18215 FITEM,5,-18259 FITEM,5,-18272 FITEM,5,-18303 FITEM,5,-18303 FITEM,5,-18360 FITEM,5,-18360 FITEM,5,-18391 FITEM,5,-18473 FITEM,5,-18473 FITEM,5,-18473 FITEM,5,-18523 FITEM,5,-18561 FITEM,5,-18567 FITEM,5,-18567 FITEM,5,-18561
FITEM,5,18209 FITEM,5,-18215 FITEM,5,-18259 FITEM,5,-18272 FITEM,5,-18297 FITEM,5,-18303 FITEM,5,-18303 FITEM,5,-18360 FITEM,5,-18391 FITEM,5,-18473 FITEM,5,-18473 FITEM,5,-18473 FITEM,5,-18523 FITEM,5,-18561 FITEM,5,-18561 FITEM,5,-18561 FITEM,5,-18561 FITEM,5,-18561 FITEM,5,-18561 FITEM,5,-18561 FITEM,5,-18561 FITEM,5,-18561 FITEM,5,-18561 FITEM,5,-18624
FITEM,5,18209 FITEM,5,-18215 FITEM,5,-18259 FITEM,5,-18272 FITEM,5,-18297 FITEM,5,-18303 FITEM,5,-18303 FITEM,5,-18360 FITEM,5,-18391 FITEM,5,-18435 FITEM,5,-18473 FITEM,5,-18473 FITEM,5,-18523 FITEM,5,-18561 FITEM,5,-18561 FITEM,5,-18561 FITEM,5,-18664 FITEM,5,-18624 FITEM,5,-18649
FITEM,5,18209 FITEM,5,-18215 FITEM,5,-18259 FITEM,5,-18272 FITEM,5,-18297 FITEM,5,-18303 FITEM,5,-18303 FITEM,5,-18360 FITEM,5,-18385 FITEM,5,-18391 FITEM,5,-18473 FITEM,5,-18473 FITEM,5,-18473 FITEM,5,-18503 FITEM,5,-18507 FITEM,5,-18604 FITEM,5,-18649 FITEM,5,-18655
FITEM,5,18209 FITEM,5,-18215 FITEM,5,-18272 FITEM,5,-18272 FITEM,5,-18297 FITEM,5,-18303 FITEM,5,-18303 FITEM,5,-18360 FITEM,5,-18385 FITEM,5,-18391 FITEM,5,-18473 FITEM,5,-18473 FITEM,5,-18473 FITEM,5,-18503 FITEM,5,-18561 FITEM,5,-18561 FITEM,5,-18661 FITEM,5,-18624 FITEM,5,-18649 FITEM,5,-18655 FITEM,5,-18699
FITEM,5,18209 FITEM,5,-18215 FITEM,5,-18272 FITEM,5,-18272 FITEM,5,-18297 FITEM,5,-18303 FITEM,5,-18303 FITEM,5,-18360 FITEM,5,-18385 FITEM,5,-18391 FITEM,5,-18473 FITEM,5,-18473 FITEM,5,-18473 FITEM,5,-18503 FITEM,5,-18561 FITEM,5,-18561 FITEM,5,-18661 FITEM,5,-18624 FITEM,5,-18649 FITEM,5,-18655 FITEM,5,-18699
FITEM,5,18209 FITEM,5,-18215 FITEM,5,-18272 FITEM,5,-18272 FITEM,5,-18303 FITEM,5,-18303 FITEM,5,-18360 FITEM,5,-18360 FITEM,5,-18391 FITEM,5,-18391 FITEM,5,-18473 FITEM,5,-18473 FITEM,5,-18523 FITEM,5,-18561 FITEM,5,-18561 FITEM,5,-18567 FITEM,5,-18661 FITEM,5,-18624 FITEM,5,-18655 FITEM,5,-18659 FITEM,5,-18712
FITEM,5,18209 FITEM,5,-18215 FITEM,5,-18272 FITEM,5,-18277 FITEM,5,-18297 FITEM,5,-18303 FITEM,5,-18303 FITEM,5,-18360 FITEM,5,-18385 FITEM,5,-18391 FITEM,5,-18473 FITEM,5,-18473 FITEM,5,-18473 FITEM,5,-18561 FITEM,5,-18561 FITEM,5,-18567 FITEM,5,-18611 FITEM,5,-18624 FITEM,5,-18624 FITEM,5,-18655 FITEM,5,-18655 FITEM,5,-18737
FITEM,5,18209 FITEM,5,-18215 FITEM,5,-18272 FITEM,5,-18277 FITEM,5,-18303 FITEM,5,-18303 FITEM,5,-18306 FITEM,5,-18385 FITEM,5,-18391 FITEM,5,-18473 FITEM,5,-18473 FITEM,5,-18473 FITEM,5,-18523 FITEM,5,-18561 FITEM,5,-18561 FITEM,5,-18567 FITEM,5,-18664 FITEM,5,-18624 FITEM,5,-18655 FITEM,5,-18655 FITEM,5,-18737 FITEM,5,-18737 FITEM,5,-18743
FITEM,5,18209 FITEM,5,-18215 FITEM,5,-18272 FITEM,5,-18277 FITEM,5,-18303 FITEM,5,-18303 FITEM,5,-18306 FITEM,5,-18385 FITEM,5,-18391 FITEM,5,-18473 FITEM,5,-18473 FITEM,5,-18473 FITEM,5,-18523 FITEM,5,-18561 FITEM,5,-18561 FITEM,5,-18567 FITEM,5,-18664 FITEM,5,-18624 FITEM,5,-18655 FITEM,5,-18655 FITEM,5,-18737 FITEM,5,-18737 FITEM,5,-18743
FITEM,5,18209 FITEM,5,-18215 FITEM,5,-18259 FITEM,5,-18272 FITEM,5,-18303 FITEM,5,-18303 FITEM,5,-18360 FITEM,5,-18360 FITEM,5,-18391 FITEM,5,-18391 FITEM,5,-18473 FITEM,5,-18473 FITEM,5,-18563 FITEM,5,-18561 FITEM,5,-18561 FITEM,5,-18567 FITEM,5,-18567 FITEM,5,-18654 FITEM,5,-18655 FITEM,5,-18655 FITEM,5,-18699 FITEM,5,-18737 FITEM,5,-18737 FITEM,5,-18743 FITEM,5,-18743 FITEM,5,-18743
FITEM,5,18209 FITEM,5,-18215 FITEM,5,-18272 FITEM,5,-18272 FITEM,5,-18303 FITEM,5,-18303 FITEM,5,-18360 FITEM,5,-18360 FITEM,5,-18385 FITEM,5,-18391 FITEM,5,-18473 FITEM,5,-18473 FITEM,5,-18473 FITEM,5,-18561 FITEM,5,-18561 FITEM,5,-18561 FITEM,5,-18561 FITEM,5,-18664 FITEM,5,-18664 FITEM,5,-18665 FITEM,5,-18669 FITEM,5,-18712 FITEM,5,-18737 FITEM,5,-18743 FITEM,5,-18787 FITEM,5,-18800
FITEM,5,18209 FITEM,5,-18215 FITEM,5,-18259 FITEM,5,-18272 FITEM,5,-18297 FITEM,5,-18303 FITEM,5,-18303 FITEM,5,-18347 FITEM,5,-18345 FITEM,5,-18443 FITEM,5,-18443 FITEM,5,-18473 FITEM,5,-18523 FITEM,5,-18561 FITEM,5,-18561 FITEM,5,-18561 FITEM,5,-18624 FITEM,5,-18624 FITEM,5,-18649 FITEM,5,-18649 FITEM,5,-18649 FITEM,5,-18649 FITEM,5,-18649 FITEM,5,-18649 FITEM,5,-18743 FITEM,5,-18743 FITEM,5,-18743 FITEM,5,-18743 FITEM,5,-18800 FITEM,5,-18800 FITEM,5,-18800 FITEM,5,-18800 FITEM,5,-18800 FITEM,5,-18800 FITEM,5,-18800 FITEM,5,-18800 FITEM,5,-18800 FITEM,5,-18800 FITEM,5,-18800 FITEM,5,-18800 FITEM,5,-18800 FITEM,5,-18800 FITEM,5,-18800
FITEM,5,18209 FITEM,5,-18215 FITEM,5,-18272 FITEM,5,-18272 FITEM,5,-18303 FITEM,5,-18303 FITEM,5,-18360 FITEM,5,-18360 FITEM,5,-18385 FITEM,5,-18391 FITEM,5,-18473 FITEM,5,-18473 FITEM,5,-18473 FITEM,5,-18561 FITEM,5,-18561 FITEM,5,-18561 FITEM,5,-18561 FITEM,5,-18664 FITEM,5,-18664 FITEM,5,-18665 FITEM,5,-18669 FITEM,5,-18712 FITEM,5,-18737 FITEM,5,-18743 FITEM,5,-18787 FITEM,5,-18800

FITEM,5,18875	
FITEM,5,-18888	
FITEM,5,18913	
FITEM,5,-18919 FITEM,5,18963	
FITEM 5 18963	
FITEM,5,-18976	
FITEM,5,19001	
FITEM,5,-19007 FITEM,5,19051	
FITEM 5 19051	
FITEM,5,-19064	
FITEM,5,19004	
FITEM,5,19139	
111210,0,10100	
FITEM,5,-19152	
FITEM 5 19177	
FITEM,5,19177 FITEM,5,-19183	
FIIEM,5,-19183	
FITEM,5,19227	
FITEM,5,-19240	
FITEM 5 19265	
FITEM,5,19265 FITEM,5,-19271	
FITEM,5,-19271	
FITEM,5,19315	
FITEM,5,-19328	
FITEM,5,-19328	
FILENIS 19353	
FITEM,5,-19359	
FITEM,5,-19359	
FITEM,5,19403	
FITEM,5,-19416 FITEM,5,19441	
FITEM 5 19441	
FITEM,5,-19447	
FITEM,5,19491	
FITEM,5,-19504 FITEM,5,19529	
FITEM.5.19529	
FITEM,5,-19535	
FITEM,5,19579	
FITEM,5,-19592	
FITEM,5,19617	
FITEM,5,-19623	
FITEM,5,19667 FITEM,5,-19680	
EITEM 5 10690	
FITEINI,5,-19060	
FITEM 5 10705	
FITEM,5,19705	
FITEM,5,-19711	
FITEM,5,-19711 FITEM,5,19755	
FITEM,5,-19703 FITEM,5,-19711 FITEM,5,19755 FITEM 5 -19768	
FITEM,5,-19711 FITEM,5,19755 FITEM.519768	
FITEM,5,-19711 FITEM,5,19755 FITEM.519768	
FITEM,5,-19711 FITEM,5,19755 FITEM,5,-19768 FITEM,5,19793	
FITEM,5,-19711 FITEM,5,19755 FITEM,5,-19768 FITEM,5,19793 FITEM,5,-19799	
FITEM,5,-19711 FITEM,5,19755 FITEM,5,-19768 FITEM,5,19793 FITEM,5,-19799 FITEM,5,19843	
FITEM,5,-19711 FITEM,5,19755 FITEM,5,-19768 FITEM,5,19793 FITEM,5,-19799 FITEM,5,19843	
FITEM,5,-19711 FITEM,5,19755 FITEM,5,-19768 FITEM,5,19793 FITEM,5,-19799 FITEM,5,19843 FITEM,5,-19856	
FITEM,5,-19711 FITEM,5,19755 FITEM,5,-19768 FITEM,5,19793 FITEM,5,-19799 FITEM,5,19843 FITEM,5,-19856 FITEM,5,19881	
FITEM,5,-19711 FITEM,5,19755 FITEM,5,-19768 FITEM,5,19793 FITEM,5,-19799 FITEM,5,19843 FITEM,5,-19856 FITEM,5,19881	
FITEM,5,-19711 FITEM,5,19755 FITEM,5,-19768 FITEM,5,19793 FITEM,5,-19799 FITEM,5,19843 FITEM,5,-19856 FITEM,5,19881	
FITEM,5,-19711 FITEM,5,19755 FITEM,5,-19768 FITEM,5,19793 FITEM,5,-19799 FITEM,5,19843 FITEM,5,-19856 FITEM,5,19881 FITEM,5,-19887 FITEM,5,-19931	
FITEM,5,-19711 FITEM,5,19755 FITEM,5,-19768 FITEM,5,19793 FITEM,5,-19799 FITEM,5,19843 FITEM,5,-19856 FITEM,5,19881 FITEM,5,-19887 FITEM,5,-19931	
FITEM,5,-19711 FITEM,5,19755 FITEM,5,-19768 FITEM,5,19793 FITEM,5,-19799 FITEM,5,19843 FITEM,5,-19856 FITEM,5,19881 FITEM,5,-19887 FITEM,5,19931 FITEM,5,-19944	
FITEM,5,-19711 FITEM,5,19755 FITEM,5,-19768 FITEM,5,-19793 FITEM,5,-19799 FITEM,5,19843 FITEM,5,-19856 FITEM,5,19881 FITEM,5,-19887 FITEM,5,-19931 FITEM,5,-19944 FITEM,5,19969	
FITEM,5,-19711 FITEM,5,19755 FITEM,5,-19768 FITEM,5,-19793 FITEM,5,-19799 FITEM,5,19843 FITEM,5,-19856 FITEM,5,19881 FITEM,5,-19887 FITEM,5,-19931 FITEM,5,-19944 FITEM,5,19969	
FITEM,5,-19711 FITEM,5,19755 FITEM,5,-19768 FITEM,5,-19793 FITEM,5,-19799 FITEM,5,19843 FITEM,5,-19856 FITEM,5,19881 FITEM,5,-19887 FITEM,5,-19931 FITEM,5,-19944 FITEM,5,19969	
FITEM,5,-19711 FITEM,5,19755 FITEM,5,-19768 FITEM,5,19793 FITEM,5,-19799 FITEM,5,19843 FITEM,5,-19886 FITEM,5,19881 FITEM,5,-19887 FITEM,5,-19944 FITEM,5,-19944 FITEM,5,-19975 FITEM,5,20019	
FITEM,5,-19711 FITEM,5,19755 FITEM,5,-19768 FITEM,5,19793 FITEM,5,-19799 FITEM,5,19843 FITEM,5,-19886 FITEM,5,19881 FITEM,5,-19887 FITEM,5,-19944 FITEM,5,-19944 FITEM,5,-19975 FITEM,5,20019	
FITEM,5,-19711 FITEM,5,19755 FITEM,5,-19768 FITEM,5,-19793 FITEM,5,-19799 FITEM,5,-19843 FITEM,5,-19881 FITEM,5,-19887 FITEM,5,-19931 FITEM,5,-19944 FITEM,5,-19975 FITEM,5,-20032	
FITEM,5,-19711 FITEM,5,19755 FITEM,5,-19768 FITEM,5,19793 FITEM,5,-19799 FITEM,5,19843 FITEM,5,-19886 FITEM,5,-19887 FITEM,5,-19887 FITEM,5,-19944 FITEM,5,-19975 FITEM,5,-20032 FITEM,5,-20032 FITEM,5,20057	
FITEM,5,-19711 FITEM,5,19755 FITEM,5,-19768 FITEM,5,19793 FITEM,5,-19799 FITEM,5,19843 FITEM,5,-19886 FITEM,5,-19887 FITEM,5,-19887 FITEM,5,-19944 FITEM,5,-19975 FITEM,5,-20032 FITEM,5,-20057 FITEM,5,-20063	
FITEM,5,-19711 FITEM,5,19755 FITEM,5,-19768 FITEM,5,19793 FITEM,5,-19799 FITEM,5,19843 FITEM,5,-19886 FITEM,5,-19887 FITEM,5,-19887 FITEM,5,-19944 FITEM,5,-19975 FITEM,5,-20032 FITEM,5,-20057 FITEM,5,-20063	
FITEM,5,-19711 FITEM,5,19755 FITEM,5,-19768 FITEM,5,-19793 FITEM,5,-19799 FITEM,5,19843 FITEM,5,-19886 FITEM,5,-19887 FITEM,5,-19887 FITEM,5,-19944 FITEM,5,-19975 FITEM,5,-20032 FITEM,5,-20057 FITEM,5,-20107	
FITEM,5,-19711 FITEM,5,19755 FITEM,5,-19768 FITEM,5,-19793 FITEM,5,-19799 FITEM,5,19843 FITEM,5,-19886 FITEM,5,-19887 FITEM,5,-19887 FITEM,5,-19944 FITEM,5,-19975 FITEM,5,-20032 FITEM,5,-20057 FITEM,5,-20107	
FITEM,5,-19711 FITEM,5,19755 FITEM,5,-19768 FITEM,5,-19793 FITEM,5,-19799 FITEM,5,19843 FITEM,5,-19886 FITEM,5,-19887 FITEM,5,-19887 FITEM,5,-19944 FITEM,5,-19975 FITEM,5,-20032 FITEM,5,-20057 FITEM,5,-20163 FITEM,5,-20120	
FITEM,5,-19711 FITEM,5,19755 FITEM,5,-19768 FITEM,5,-19793 FITEM,5,-19799 FITEM,5,19843 FITEM,5,-19886 FITEM,5,-19887 FITEM,5,-19887 FITEM,5,-19944 FITEM,5,-19975 FITEM,5,-20032 FITEM,5,-20057 FITEM,5,-20163 FITEM,5,-20120	
FITEM,5,-19711 FITEM,5,19755 FITEM,5,-19768 FITEM,5,19793 FITEM,5,19793 FITEM,5,19843 FITEM,5,19843 FITEM,5,19881 FITEM,5,19881 FITEM,5,19931 FITEM,5,19931 FITEM,5,19944 FITEM,5,19969 FITEM,5,20019 FITEM,5,20019 FITEM,5,20057 FITEM,5,20107 FITEM,5,20107 FITEM,5,20145 FITEM,5,20145	
FITEM,5,-19711 FITEM,5,19755 FITEM,5,-19768 FITEM,5,19793 FITEM,5,19793 FITEM,5,19843 FITEM,5,19843 FITEM,5,19881 FITEM,5,19881 FITEM,5,19931 FITEM,5,19931 FITEM,5,19944 FITEM,5,19969 FITEM,5,20019 FITEM,5,20019 FITEM,5,20057 FITEM,5,20107 FITEM,5,20107 FITEM,5,20145 FITEM,5,20145	
FITEM,5,-19711 FITEM,5,19755 FITEM,5,-19768 FITEM,5,19793 FITEM,5,19793 FITEM,5,19843 FITEM,5,-19886 FITEM,5,-19887 FITEM,5,-19887 FITEM,5,-19931 FITEM,5,-19944 FITEM,5,-19975 FITEM,5,-20032 FITEM,5,-20032 FITEM,5,-20057 FITEM,5,-20107 FITEM,5,-20120 FITEM,5,-20145 FITEM,5,-20151 FITEM,5,-20151 FITEM,5,-20195	
FITEM,5,-19711 FITEM,5,19755 FITEM,5,-19768 FITEM,5,-19793 FITEM,5,-19799 FITEM,5,19843 FITEM,5,-19886 FITEM,5,-19887 FITEM,5,-19887 FITEM,5,-19931 FITEM,5,-19944 FITEM,5,-19975 FITEM,5,-20032 FITEM,5,-20032 FITEM,5,-20163 FITEM,5,-20120 FITEM,5,-20145 FITEM,5,-20151 FITEM,5,-20195 FITEM,5,-20208	
FITEM,5,-19711 FITEM,5,19755 FITEM,5,-19768 FITEM,5,-19793 FITEM,5,-19799 FITEM,5,19843 FITEM,5,-19886 FITEM,5,-19887 FITEM,5,-19887 FITEM,5,-19931 FITEM,5,-19944 FITEM,5,-19975 FITEM,5,-20032 FITEM,5,-20032 FITEM,5,-20163 FITEM,5,-20120 FITEM,5,-20145 FITEM,5,-20151 FITEM,5,-20195 FITEM,5,-20208	
FITEM,5,-19711 FITEM,5,19755 FITEM,5,-19768 FITEM,5,-19793 FITEM,5,-19799 FITEM,5,19843 FITEM,5,-19886 FITEM,5,-19887 FITEM,5,-19887 FITEM,5,-19931 FITEM,5,-19944 FITEM,5,-19975 FITEM,5,-20032 FITEM,5,-20032 FITEM,5,-20163 FITEM,5,-20120 FITEM,5,-20145 FITEM,5,-20151 FITEM,5,-20195 FITEM,5,-20208	
FITEM,5,-19711 FITEM,5,19755 FITEM,5,-19768 FITEM,5,-19793 FITEM,5,-19799 FITEM,5,19843 FITEM,5,-19886 FITEM,5,-19887 FITEM,5,-19887 FITEM,5,-19931 FITEM,5,-19944 FITEM,5,-19975 FITEM,5,-20032 FITEM,5,-20032 FITEM,5,-20120 FITEM,5,-20120 FITEM,5,-20145 FITEM,5,-20151 FITEM,5,-20208 FITEM,5,-20208 FITEM,5,-20233 FITEM,5,-20239	
FITEM,5,-19711 FITEM,5,19755 FITEM,5,-19768 FITEM,5,-19793 FITEM,5,-19799 FITEM,5,19843 FITEM,5,-19886 FITEM,5,-19887 FITEM,5,-19887 FITEM,5,-19931 FITEM,5,-19944 FITEM,5,-19975 FITEM,5,-20032 FITEM,5,-20032 FITEM,5,-20120 FITEM,5,-20120 FITEM,5,-20145 FITEM,5,-20151 FITEM,5,-20208 FITEM,5,-20208 FITEM,5,-20233 FITEM,5,-20239	
FITEM,5,-19711 FITEM,5,19755 FITEM,5,-19768 FITEM,5,-19793 FITEM,5,-19799 FITEM,5,19843 FITEM,5,-19881 FITEM,5,-19887 FITEM,5,-19887 FITEM,5,-19944 FITEM,5,-19944 FITEM,5,-20032 FITEM,5,-20032 FITEM,5,-20032 FITEM,5,-20120 FITEM,5,-20120 FITEM,5,-20120 FITEM,5,-20135 FITEM,5,-20208 FITEM,5,-20208 FITEM,5,-20233 FITEM,5,-20239 FITEM,5,-20239 FITEM,5,-20283	
FITEM,5,-19711 FITEM,5,19755 FITEM,5,-19768 FITEM,5,-19793 FITEM,5,-19799 FITEM,5,19843 FITEM,5,-19886 FITEM,5,-19887 FITEM,5,-19887 FITEM,5,-19931 FITEM,5,-19944 FITEM,5,-19975 FITEM,5,-20032 FITEM,5,-20032 FITEM,5,-20120 FITEM,5,-20120 FITEM,5,-20145 FITEM,5,-20151 FITEM,5,-20208 FITEM,5,-20208 FITEM,5,-20233 FITEM,5,-20239	

FITEM,5,20321 FITEM,5,-20327
FITEM,5,-20327
111 LIVI, 5, -20021
FITEM,5,20371
FITEM,5,-20384
FITEM,5,20409
FITEIVI, 5, 20409
FITEM,5,-20415
FITEM,5,20459
FITEM, 5, 20400
FITEM,5,-20472
FITEM,5,20497
FITEM,5,-20503 FITEM,5,20547
FITEM,5,20547
FITEM,5,-20560
TTEN,5,-20500
FITEM,5,20585
FITEM 5 -20591
FITEM,5,20635
FITEIVI,5,20635
FITEM,5,-20648
FITEM 5 20673
FITEM,5,20673 FITEM,5,-20679
FITEM,5,-20679
FITEM,5,20723
LITEM 5 20726
FITEM,5,-20736
FITEM,5,20761 FITEM,5,-20767
FITEM 5 -20767
FITEM,5,20811
FITEM,5,-20824
FITEM,5,20849
FITEIVI, 5, 20049
FITEM,5,-20855
FITEM,5,20899
FITEM 5 -20012
FITEM,5,-20912 FITEM,5,20937
FITEM,5,20937
FITEM,5,-20943
FITEM,5,20987
FITEM,5,-21000 FITEM,5,21025
FITEM,5,21025
FITEM,5,-21031
FITEM,5,21075
111 LIVI, 5, 21075
FILEN.521088
FILEN.521088
FITEM,5,-21088 FITEM,5,21113
FITEM,5,-21088 FITEM,5,21113 FITEM,5,-21119
FITEM,5,-21088 FITEM,5,21113 FITEM,5,-21119
FITEM,5,-21088 FITEM,5,21113 FITEM,5,-21119 FITEM,5,21163 FITEM,5,-21176
FITEM,5,-21088 FITEM,5,21113 FITEM,5,-21119 FITEM,5,21163 FITEM,5,-21176 FITEM,5,21201
FITEM,5,-21088 FITEM,5,21113 FITEM,5,-21119 FITEM,5,21163 FITEM,5,-21176 FITEM,5,21201
FITEM,5,-21088 FITEM,5,21113 FITEM,5,-21119 FITEM,5,21163 FITEM,5,-21176 FITEM,5,21201 FITEM,5,-21207
FITEM,5,-21088 FITEM,5,21113 FITEM,5,-21119 FITEM,5,21163 FITEM,5,-21176 FITEM,5,21201 FITEM,5,-21207
FITEM,5,-21088 FITEM,5,21113 FITEM,5,-21119 FITEM,5,21163 FITEM,5,-21176 FITEM,5,21201 FITEM,5,-21207
FITEM, 5,-21088 FITEM, 5,21113 FITEM, 5,-21119 FITEM, 5,21163 FITEM, 5,-21176 FITEM, 5,21201 FITEM, 5,-21207 FITEM, 5,21251 FITEM, 5,-21264
FITEM, 5,-21088 FITEM, 5,21113 FITEM, 5,-21119 FITEM, 5,-21163 FITEM, 5,-21176 FITEM, 5,-21201 FITEM, 5,-21207 FITEM, 5,-21264 FITEM, 5,-21289
FITEM, 5,-21088 FITEM, 5,21113 FITEM, 5,-21119 FITEM, 5,-21176 FITEM, 5,-21201 FITEM, 5,-21207 FITEM, 5,-21207 FITEM, 5,-21264 FITEM, 5,-21289 FITEM, 5,-21295
FITEM, 5,-21088 FITEM, 5,21113 FITEM, 5,-21119 FITEM, 5,-21176 FITEM, 5,-21201 FITEM, 5,-21207 FITEM, 5,-21207 FITEM, 5,-21264 FITEM, 5,-21289 FITEM, 5,-21295 FITEM, 5,-21339
FITEM, 5,-21088 FITEM, 5,21113 FITEM, 5,-21119 FITEM, 5,-21176 FITEM, 5,-21201 FITEM, 5,-21207 FITEM, 5,-21207 FITEM, 5,-21264 FITEM, 5,-21289 FITEM, 5,-21295 FITEM, 5,-21339
FITEM, 5,-21088 FITEM, 5,21113 FITEM, 5,-21119 FITEM, 5,-21176 FITEM, 5,-21201 FITEM, 5,-21207 FITEM, 5,-21207 FITEM, 5,-21264 FITEM, 5,-21289 FITEM, 5,-21295 FITEM, 5,-21339 FITEM, 5,-21352
FITEM, 5, -21088 FITEM, 5, 21113 FITEM, 5, -21119 FITEM, 5, -21176 FITEM, 5, -21207 FITEM, 5, -21207 FITEM, 5, -21207 FITEM, 5, -21264 FITEM, 5, -21295 FITEM, 5, -21399 FITEM, 5, -21352 FITEM, 5, -21377
FITEM, 5, -21088 FITEM, 5, 21113 FITEM, 5, -21119 FITEM, 5, -21176 FITEM, 5, -21207 FITEM, 5, -21207 FITEM, 5, -21207 FITEM, 5, -21264 FITEM, 5, -21295 FITEM, 5, -21399 FITEM, 5, -21352 FITEM, 5, -21377
FITEM, 5, -21088 FITEM, 5, 21113 FITEM, 5, -21119 FITEM, 5, -21176 FITEM, 5, -21207 FITEM, 5, -21207 FITEM, 5, -21207 FITEM, 5, -21264 FITEM, 5, -21295 FITEM, 5, -21399 FITEM, 5, -21352 FITEM, 5, -21377
FITEM, 5,-21088 FITEM, 5,21113 FITEM, 5,-21119 FITEM, 5,-21176 FITEM, 5,-21201 FITEM, 5,-21207 FITEM, 5,-21207 FITEM, 5,-21264 FITEM, 5,-21289 FITEM, 5,-21295 FITEM, 5,-21399 FITEM, 5,-21352 FITEM, 5,-21383 FITEM, 5,-21383 FITEM, 5,-21383
FITEM, 5,-21088 FITEM, 5,21113 FITEM, 5,-21119 FITEM, 5,-21176 FITEM, 5,-21201 FITEM, 5,-21207 FITEM, 5,-21207 FITEM, 5,-21264 FITEM, 5,-21289 FITEM, 5,-21295 FITEM, 5,-21389 FITEM, 5,-21377 FITEM, 5,-21383 FITEM, 5,-21440
FITEM, 5, -21088 FITEM, 5, 21113 FITEM, 5, -21119 FITEM, 5, -21176 FITEM, 5, -21207 FITEM, 5, -21207 FITEM, 5, -21207 FITEM, 5, -21264 FITEM, 5, -21289 FITEM, 5, -21295 FITEM, 5, -21389 FITEM, 5, -21383 FITEM, 5, -21383 FITEM, 5, -21383 FITEM, 5, -21440 FITEM, 5, -21440 FITEM, 5, -21465
FITEM, 5,-21088 FITEM, 5,21113 FITEM, 5,-21119 FITEM, 5,-21176 FITEM, 5,-21176 FITEM, 5,-21207 FITEM, 5,-21207 FITEM, 5,-21207 FITEM, 5,-21207 FITEM, 5,-21207 FITEM, 5,-21209 FITEM, 5,-21209 FITEM, 5,-21352 FITEM, 5,-21352 FITEM, 5,-21383 FITEM, 5,-21427 FITEM, 5,-21440 FITEM, 5,-21465 FITEM, 5,-21471
FITEM, 5,-21088 FITEM, 5,21113 FITEM, 5,-21119 FITEM, 5,-21176 FITEM, 5,-21176 FITEM, 5,-21207 FITEM, 5,-21207 FITEM, 5,-21207 FITEM, 5,-21207 FITEM, 5,-21207 FITEM, 5,-21209 FITEM, 5,-21209 FITEM, 5,-21352 FITEM, 5,-21352 FITEM, 5,-21383 FITEM, 5,-21427 FITEM, 5,-21440 FITEM, 5,-21465 FITEM, 5,-21471
FITEM, 5, -21088 FITEM, 5, 21113 FITEM, 5, -21119 FITEM, 5, -21176 FITEM, 5, -21176 FITEM, 5, -21207 FITEM, 5, -21207 FITEM, 5, -21264 FITEM, 5, -21289 FITEM, 5, -21295 FITEM, 5, -21399 FITEM, 5, -21352 FITEM, 5, -21383 FITEM, 5, -21383 FITEM, 5, -21440 FITEM, 5, -21440 FITEM, 5, -21471 FITEM, 5, -21471 FITEM, 5, -21471 FITEM, 5, -21471
FITEM, 5, -21088 FITEM, 5, 21113 FITEM, 5, -21119 FITEM, 5, -21176 FITEM, 5, -21207 FITEM, 5, -21207 FITEM, 5, -21207 FITEM, 5, -21264 FITEM, 5, -21289 FITEM, 5, -21389 FITEM, 5, -21389 FITEM, 5, -21377 FITEM, 5, -21383 FITEM, 5, -21383 FITEM, 5, -21440 FITEM, 5, -21440 FITEM, 5, -21471 FITEM, 5, -21471 FITEM, 5, -21515 FITEM, 5, -21528
FITEM, 5, -21088 FITEM, 5, 21113 FITEM, 5, -21119 FITEM, 5, -21176 FITEM, 5, -21207 FITEM, 5, -21207 FITEM, 5, -21207 FITEM, 5, -21264 FITEM, 5, -21289 FITEM, 5, -21389 FITEM, 5, -21389 FITEM, 5, -21377 FITEM, 5, -21383 FITEM, 5, -21383 FITEM, 5, -21440 FITEM, 5, -21440 FITEM, 5, -21471 FITEM, 5, -21471 FITEM, 5, -21515 FITEM, 5, -21528
FITEM, 5, -21088 FITEM, 5, 21113 FITEM, 5, -21119 FITEM, 5, -21176 FITEM, 5, -21176 FITEM, 5, -21207 FITEM, 5, -21207 FITEM, 5, -21207 FITEM, 5, -21264 FITEM, 5, -21289 FITEM, 5, -21389 FITEM, 5, -21377 FITEM, 5, -21383 FITEM, 5, -21383 FITEM, 5, -21440 FITEM, 5, -21440 FITEM, 5, -21471 FITEM, 5, -21471 FITEM, 5, -21515 FITEM, 5, -21528 FITEM, 5, -21528 FITEM, 5, -21553
FITEM, 5, -21088 FITEM, 5, 21113 FITEM, 5, 21119 FITEM, 5, 21163 FITEM, 5, 21163 FITEM, 5, 21201 FITEM, 5, 21207 FITEM, 5, 21207 FITEM, 5, 21251 FITEM, 5, 21254 FITEM, 5, 21295 FITEM, 5, 21329 FITEM, 5, 21329 FITEM, 5, 21320 FITEM, 5, 21333 FITEM, 5, 21333 FITEM, 5, 21340 FITEM, 5, 21440 FITEM, 5, 21440 FITEM, 5, 21471 FITEM, 5, 21471 FITEM, 5, 2155 FITEM, 5, 21533 FITEM, 5, 21553 FITEM, 5, 21559
FITEM, 5, -21088 FITEM, 5, 21113 FITEM, 5, -21119 FITEM, 5, -21176 FITEM, 5, -21176 FITEM, 5, -21207 FITEM, 5, -21207 FITEM, 5, -21264 FITEM, 5, -21289 FITEM, 5, -21389 FITEM, 5, -21389 FITEM, 5, -21383 FITEM, 5, -21383 FITEM, 5, -21383 FITEM, 5, -21400 FITEM, 5, -21400 FITEM, 5, -21471 FITEM, 5, -21471 FITEM, 5, -2155 FITEM, 5, -21528 FITEM, 5, -21559 FITEM, 5, -21559 FITEM, 5, -21603
FITEM, 5, -21088 FITEM, 5, 21113 FITEM, 5, -21119 FITEM, 5, -21176 FITEM, 5, -21176 FITEM, 5, -21207 FITEM, 5, -21207 FITEM, 5, -21264 FITEM, 5, -21289 FITEM, 5, -21389 FITEM, 5, -21389 FITEM, 5, -21383 FITEM, 5, -21383 FITEM, 5, -21383 FITEM, 5, -21400 FITEM, 5, -21400 FITEM, 5, -21471 FITEM, 5, -21471 FITEM, 5, -2155 FITEM, 5, -21528 FITEM, 5, -21559 FITEM, 5, -21559 FITEM, 5, -21603
FITEM, 5, -21088 FITEM, 5, 21113 FITEM, 5, 21113 FITEM, 5, 21119 FITEM, 5, 21163 FITEM, 5, 21201 FITEM, 5, 21207 FITEM, 5, 21207 FITEM, 5, 21251 FITEM, 5, 21289 FITEM, 5, 21289 FITEM, 5, 21329 FITEM, 5, 21329 FITEM, 5, 21320 FITEM, 5, 21333 FITEM, 5, 21333 FITEM, 5, 21400 FITEM, 5, 21405 FITEM, 5, 21471 FITEM, 5, 21471 FITEM, 5, 21515 FITEM, 5, 21553 FITEM, 5, 21559 FITEM, 5, 21603 FITEM, 5, 21616
FITEM, 5, -21088 FITEM, 5, 21113 FITEM, 5, 21113 FITEM, 5, 21119 FITEM, 5, 21163 FITEM, 5, 21201 FITEM, 5, 21207 FITEM, 5, 21207 FITEM, 5, 21251 FITEM, 5, 21289 FITEM, 5, 21289 FITEM, 5, 21329 FITEM, 5, 21329 FITEM, 5, 21320 FITEM, 5, 21333 FITEM, 5, 21333 FITEM, 5, 21400 FITEM, 5, 21405 FITEM, 5, 21471 FITEM, 5, 21471 FITEM, 5, 21515 FITEM, 5, 21553 FITEM, 5, 21559 FITEM, 5, 21603 FITEM, 5, 21616
FITEM, 5, 21088 FITEM, 5, 21113 FITEM, 5, 21113 FITEM, 5, 21119 FITEM, 5, 21163 FITEM, 5, 21207 FITEM, 5, 21303 FITEM, 5, 21303 FITEM, 5, 21400 FITEM, 5, 21503 FITEM, 5, 21503 FITEM, 5, 21603 FITEM, 5, 21616 FITEM, 5, 21616
FITEM, 5, -21088 FITEM, 5, 21113 FITEM, 5, 21113 FITEM, 5, 21119 FITEM, 5, 21163 FITEM, 5, 21201 FITEM, 5, 21201 FITEM, 5, 21207 FITEM, 5, 21251 FITEM, 5, 21289 FITEM, 5, 21289 FITEM, 5, 21329 FITEM, 5, 21329 FITEM, 5, 21329 FITEM, 5, 21320 FITEM, 5, 21333 FITEM, 5, 21333 FITEM, 5, 21400 FITEM, 5, 21400 FITEM, 5, 21503 FITEM, 5, 21503 FITEM, 5, 216103 FITEM, 5, 40954 FITEM, 5, 40959 FITEM, 5, 41092
FITEM, 5, -21088 FITEM, 5, 21113 FITEM, 5, 21113 FITEM, 5, 21119 FITEM, 5, 21163 FITEM, 5, 21201 FITEM, 5, 21201 FITEM, 5, 21207 FITEM, 5, 21251 FITEM, 5, 21289 FITEM, 5, 21289 FITEM, 5, 21329 FITEM, 5, 21329 FITEM, 5, 21329 FITEM, 5, 21320 FITEM, 5, 21333 FITEM, 5, 21333 FITEM, 5, 21400 FITEM, 5, 21400 FITEM, 5, 21503 FITEM, 5, 21503 FITEM, 5, 216103 FITEM, 5, 40954 FITEM, 5, 40959 FITEM, 5, 41092
FITEM, 5, -21088 FITEM, 5, 21113 FITEM, 5, 21113 FITEM, 5, 21119 FITEM, 5, 21163 FITEM, 5, 21201 FITEM, 5, 21207 FITEM, 5, 21207 FITEM, 5, 21251 FITEM, 5, 21289 FITEM, 5, 21289 FITEM, 5, 21289 FITEM, 5, 21289 FITEM, 5, 21329 FITEM, 5, 21320 FITEM, 5, 21333 FITEM, 5, 21333 FITEM, 5, 21333 FITEM, 5, 21400 FITEM, 5, 21401 FITEM, 5, 21515 FITEM, 5, 21503 FITEM, 5, 21603 FITEM, 5, 240954 FITEM, 5, 40954 FITEM, 5, 41167
FITEM, 5, -21088 FITEM, 5, -21113 FITEM, 5, -21119 FITEM, 5, -21176 FITEM, 5, -21176 FITEM, 5, -21207 FITEM, 5, -21303 FITEM, 5, -21303 FITEM, 5, -21470 FITEM, 5, -21470 FITEM, 5, -21470 FITEM, 5, -21528 FITEM, 5, -21528 FITEM, 5, -21503 FITEM, 5, -216103 FITEM, 5, -40959 FITEM, 5, -41167 FITEM, 5, -41167
FITEM, 5, -21088 FITEM, 5, 21113 FITEM, 5, 21113 FITEM, 5, 21119 FITEM, 5, 21163 FITEM, 5, 21201 FITEM, 5, 21207 FITEM, 5, 21207 FITEM, 5, 21251 FITEM, 5, 21289 FITEM, 5, 21289 FITEM, 5, 21289 FITEM, 5, 21289 FITEM, 5, 21329 FITEM, 5, 21320 FITEM, 5, 21333 FITEM, 5, 21333 FITEM, 5, 21333 FITEM, 5, 21400 FITEM, 5, 21401 FITEM, 5, 21515 FITEM, 5, 21503 FITEM, 5, 21603 FITEM, 5, 240954 FITEM, 5, 40954 FITEM, 5, 41167

FITEM,5,41760
FITEM,5,-41841
FITEM 5 /18/8
FITEM,5,41848 FITEM,5,-41929 FITEM,5,41936
FITEM 5 41936
FITEM,5,-42017
FITEM,5,42024
FITEM,5,-42105
FITEM,5,42112
FITEM,5,-42193
FITEM,5,42200 FITEM,5,-42281
FITEIVI,5,-42281
FITEM,5,42288
FITEM,5,-42369 FITEM,5,42376 FITEM,5,-42457
FITEM.5.42376
FITEIVI, 3, -42437
FITEM,5,42464
FITEM,5,-42545 FITEM,5,42552
FITEM.5.42552
FITEM,5,-43453
FITEM,5,43525
FITEM 5 -43606
FITEM,5,-43606 FITEM,5,43613
FITEM,5,43613
FITEM,5,-43694
111210,3,-43034
FITEM,5,43701
FITEM 5 -13782
FITEM,5,43789
FITEM,5,-43870
FITEM,5,43877
FITEM,5,-43958
FITEM,5,43965
FITEM,5,-44046
FITEM,5,44053 FITEM,5,-44134
FITEM 5 -44134
FITEM,5,44141
FITEM,5,44141
FITEM,5,44141 FITEM,5,-44222
FITEM,5,44141 FITEM,5,-44222 FITEM 5 44229
FITEM,5,44141 FITEM,5,-44222 FITEM 5 44229
FITEM,5,44141 FITEM,5,-44222 FITEM,5,44229 FITEM,5,-44310
FITEM,5,44141 FITEM,5,-44222 FITEM,5,44229 FITEM,5,-44310 FITEM,5,44317
FITEM,5,44141 FITEM,5,-44222 FITEM,5,44229 FITEM,5,-44310 FITEM,5,44317
FITEM,5,44141 FITEM,5,-44222 FITEM,5,44229 FITEM,5,-44310 FITEM,5,44317 FITEM,5,-44398
FITEM,5,44141 FITEM,5,-44222 FITEM,5,44229 FITEM,5,-44310 FITEM,5,44317 FITEM,5,-44398 FITEM,5,44405
FITEM,5,44141 FITEM,5,-44222 FITEM,5,44229 FITEM,5,-44310 FITEM,5,44317 FITEM,5,-44398
FITEM,5,44141 FITEM,5,-44222 FITEM,5,44229 FITEM,5,-44310 FITEM,5,44317 FITEM,5,-44398 FITEM,5,-44306 FITEM,5,-45306
FITEM,5,44141 FITEM,5,-44222 FITEM,5,44229 FITEM,5,-44310 FITEM,5,44317 FITEM,5,-44398 FITEM,5,-44306 FITEM,5,-45306 FITEM,5,45378
FITEM,5,44141 FITEM,5,-44222 FITEM,5,44229 FITEM,5,-44310 FITEM,5,44317 FITEM,5,-44398 FITEM,5,-44306 FITEM,5,-45306 FITEM,5,45378
FITEM,5,44141 FITEM,5,-44222 FITEM,5,44229 FITEM,5,-44310 FITEM,5,44317 FITEM,5,-44398 FITEM,5,-44398 FITEM,5,-45306 FITEM,5,-45378 FITEM,5,-45459 FITEM,5,45466
FITEM,5,44141 FITEM,5,-44222 FITEM,5,44229 FITEM,5,-44310 FITEM,5,44317 FITEM,5,-44398 FITEM,5,-44398 FITEM,5,-45306 FITEM,5,-45378 FITEM,5,-45459 FITEM,5,45466
FITEM,5,44141 FITEM,5,-44222 FITEM,5,44229 FITEM,5,-44310 FITEM,5,-44317 FITEM,5,-44398 FITEM,5,-44308 FITEM,5,-45306 FITEM,5,-45378 FITEM,5,-45466 FITEM,5,-45547
FITEM,5,44141 FITEM,5,-44222 FITEM,5,44229 FITEM,5,-44310 FITEM,5,-44317 FITEM,5,-44398 FITEM,5,-44308 FITEM,5,-45306 FITEM,5,-45378 FITEM,5,-45466 FITEM,5,-45547
FITEM,5,44141 FITEM,5,-44222 FITEM,5,-44229 FITEM,5,-44310 FITEM,5,-44317 FITEM,5,-44398 FITEM,5,-44308 FITEM,5,-45306 FITEM,5,-45378 FITEM,5,-45466 FITEM,5,-45547 FITEM,5,45554
FITEM,5,44141 FITEM,5,-44222 FITEM,5,-44229 FITEM,5,-44310 FITEM,5,-44317 FITEM,5,-44398 FITEM,5,-44398 FITEM,5,-45306 FITEM,5,-45378 FITEM,5,-45479 FITEM,5,-45547 FITEM,5,-45547 FITEM,5,-45635
FITEM,5,44141 FITEM,5,-44222 FITEM,5,-44229 FITEM,5,-44310 FITEM,5,-44317 FITEM,5,-44398 FITEM,5,-45306 FITEM,5,-45378 FITEM,5,-45459 FITEM,5,-4547 FITEM,5,-45547 FITEM,5,-45635 FITEM,5,-45642
FITEM,5,44141 FITEM,5,-44222 FITEM,5,-44229 FITEM,5,-44310 FITEM,5,-44317 FITEM,5,-44398 FITEM,5,-45306 FITEM,5,-45378 FITEM,5,-45459 FITEM,5,-4547 FITEM,5,-45547 FITEM,5,-45635 FITEM,5,-45642
FITEM,5,44141 FITEM,5,-44222 FITEM,5,-44229 FITEM,5,-44310 FITEM,5,-44317 FITEM,5,-44398 FITEM,5,-45306 FITEM,5,-45378 FITEM,5,-45459 FITEM,5,-4547 FITEM,5,-45645 FITEM,5,-45642 FITEM,5,-45723
FITEM,5,44141 FITEM,5,-44222 FITEM,5,-44229 FITEM,5,-44310 FITEM,5,-44317 FITEM,5,-44398 FITEM,5,-45306 FITEM,5,-45306 FITEM,5,-45459 FITEM,5,-454547 FITEM,5,-45547 FITEM,5,-45642 FITEM,5,-45723 FITEM,5,-45730
FITEM,5,44141 FITEM,5,-44222 FITEM,5,-44229 FITEM,5,-44310 FITEM,5,-44317 FITEM,5,-44398 FITEM,5,-45306 FITEM,5,-45306 FITEM,5,-45459 FITEM,5,-454547 FITEM,5,-45547 FITEM,5,-45642 FITEM,5,-45723 FITEM,5,-45730
FITEM,5,44141 FITEM,5,-44222 FITEM,5,-44229 FITEM,5,-44310 FITEM,5,-44317 FITEM,5,-44398 FITEM,5,-45306 FITEM,5,-45378 FITEM,5,-45459 FITEM,5,-45547 FITEM,5,-45547 FITEM,5,-45642 FITEM,5,-45723 FITEM,5,-45730 FITEM,5,-45811
FITEM,5,44141 FITEM,5,-44222 FITEM,5,-44229 FITEM,5,-44310 FITEM,5,-44317 FITEM,5,-44398 FITEM,5,-45306 FITEM,5,-45306 FITEM,5,-45459 FITEM,5,-45456 FITEM,5,-45547 FITEM,5,-45642 FITEM,5,-45642 FITEM,5,-45723 FITEM,5,-45730 FITEM,5,-45811 FITEM,5,-45818
FITEM,5,44141 FITEM,5,-44222 FITEM,5,-44229 FITEM,5,-44310 FITEM,5,-44317 FITEM,5,-44398 FITEM,5,-45306 FITEM,5,-45306 FITEM,5,-45459 FITEM,5,-45456 FITEM,5,-45547 FITEM,5,-45642 FITEM,5,-45642 FITEM,5,-45723 FITEM,5,-45730 FITEM,5,-45811 FITEM,5,-45818
FITEM,5,44141 FITEM,5,-44222 FITEM,5,-44229 FITEM,5,-44310 FITEM,5,-44317 FITEM,5,-44398 FITEM,5,-45306 FITEM,5,-45378 FITEM,5,-45459 FITEM,5,-45547 FITEM,5,-45642 FITEM,5,-45642 FITEM,5,-45723 FITEM,5,-45723 FITEM,5,-45811 FITEM,5,-45818 FITEM,5,-45899
FITEM,5,44141 FITEM,5,-44222 FITEM,5,-44229 FITEM,5,-44310 FITEM,5,-44317 FITEM,5,-44398 FITEM,5,-45306 FITEM,5,-45378 FITEM,5,-45459 FITEM,5,-45547 FITEM,5,-45642 FITEM,5,-45642 FITEM,5,-45723 FITEM,5,-45723 FITEM,5,-45811 FITEM,5,-45818 FITEM,5,-45899
FITEM,5,44141 FITEM,5,-44222 FITEM,5,-44229 FITEM,5,-44310 FITEM,5,-44317 FITEM,5,-44398 FITEM,5,-44398 FITEM,5,-45306 FITEM,5,-45459 FITEM,5,-45459 FITEM,5,-45547 FITEM,5,-45642 FITEM,5,-45642 FITEM,5,-45730 FITEM,5,-45730 FITEM,5,-45811 FITEM,5,-45818 FITEM,5,-45899 FITEM,5,-45906 FITEM,5,-45987
FITEM,5,44141 FITEM,5,-44222 FITEM,5,-44229 FITEM,5,-44310 FITEM,5,-44317 FITEM,5,-44398 FITEM,5,-44398 FITEM,5,-45306 FITEM,5,-45459 FITEM,5,-45459 FITEM,5,-45547 FITEM,5,-45642 FITEM,5,-45642 FITEM,5,-45730 FITEM,5,-45730 FITEM,5,-45811 FITEM,5,-45818 FITEM,5,-45899 FITEM,5,-45906 FITEM,5,-45987
FITEM,5,44141 FITEM,5,-44222 FITEM,5,-44229 FITEM,5,-44310 FITEM,5,-44317 FITEM,5,-44398 FITEM,5,-44308 FITEM,5,-45306 FITEM,5,-45378 FITEM,5,-45466 FITEM,5,-45547 FITEM,5,-45642 FITEM,5,-45642 FITEM,5,-45723 FITEM,5,-45723 FITEM,5,-45811 FITEM,5,-45818 FITEM,5,-45899 FITEM,5,-45987 FITEM,5,-45987 FITEM,5,-45994
FITEM,5,44141 FITEM,5,-44222 FITEM,5,-44229 FITEM,5,-44310 FITEM,5,-44317 FITEM,5,-44398 FITEM,5,-44308 FITEM,5,-45306 FITEM,5,-45378 FITEM,5,-45466 FITEM,5,-45547 FITEM,5,-45642 FITEM,5,-45642 FITEM,5,-45723 FITEM,5,-45723 FITEM,5,-45811 FITEM,5,-45818 FITEM,5,-45899 FITEM,5,-45987 FITEM,5,-45987 FITEM,5,-45994
FITEM,5,44141 FITEM,5,-44222 FITEM,5,-44229 FITEM,5,-44310 FITEM,5,-44317 FITEM,5,-44398 FITEM,5,-44398 FITEM,5,-45306 FITEM,5,-45459 FITEM,5,-454564 FITEM,5,-45547 FITEM,5,-45642 FITEM,5,-45642 FITEM,5,-45723 FITEM,5,-45723 FITEM,5,-45811 FITEM,5,-45818 FITEM,5,-45899 FITEM,5,-45987 FITEM,5,-45994 FITEM,5,-46075
FITEM,5,44141 FITEM,5,-44222 FITEM,5,-44229 FITEM,5,-44310 FITEM,5,-44317 FITEM,5,-44398 FITEM,5,-45306 FITEM,5,-45378 FITEM,5,-45459 FITEM,5,-45547 FITEM,5,-45547 FITEM,5,-45642 FITEM,5,-45642 FITEM,5,-45730 FITEM,5,-45730 FITEM,5,-45730 FITEM,5,-45811 FITEM,5,-45818 FITEM,5,-45818 FITEM,5,-45899 FITEM,5,-45994 FITEM,5,-46075 FITEM,5,-46075 FITEM,5,-46082
FITEM,5,44141 FITEM,5,44222 FITEM,5,44229 FITEM,5,44310 FITEM,5,44317 FITEM,5,44305 FITEM,5,44405 FITEM,5,45378 FITEM,5,45466 FITEM,5,45466 FITEM,5,45547 FITEM,5,45547 FITEM,5,45642 FITEM,5,45642 FITEM,5,45730 FITEM,5,45730 FITEM,5,45730 FITEM,5,45811 FITEM,5,45818 FITEM,5,45899 FITEM,5,45994 FITEM,5,45994 FITEM,5,46075 FITEM,5,46082 FITEM,5,46163
FITEM,5,44141 FITEM,5,44222 FITEM,5,44229 FITEM,5,44310 FITEM,5,44317 FITEM,5,44305 FITEM,5,44405 FITEM,5,45378 FITEM,5,45466 FITEM,5,45466 FITEM,5,45547 FITEM,5,45547 FITEM,5,45642 FITEM,5,45642 FITEM,5,45730 FITEM,5,45730 FITEM,5,45730 FITEM,5,45811 FITEM,5,45818 FITEM,5,45899 FITEM,5,45994 FITEM,5,45994 FITEM,5,46075 FITEM,5,46082 FITEM,5,46163
FITEM,5,44141 FITEM,5,-44222 FITEM,5,-44229 FITEM,5,-44310 FITEM,5,-44317 FITEM,5,-44398 FITEM,5,-45306 FITEM,5,-45378 FITEM,5,-45459 FITEM,5,-45547 FITEM,5,-45547 FITEM,5,-45642 FITEM,5,-45635 FITEM,5,-45723 FITEM,5,-45730 FITEM,5,-45811 FITEM,5,-45818 FITEM,5,-45818 FITEM,5,-45899 FITEM,5,-45994 FITEM,5,-46075 FITEM,5,-46163 FITEM,5,-46170
FITEM,5,44141 FITEM,5,44222 FITEM,5,44229 FITEM,5,44310 FITEM,5,44317 FITEM,5,44305 FITEM,5,44405 FITEM,5,45378 FITEM,5,45466 FITEM,5,45466 FITEM,5,45547 FITEM,5,45547 FITEM,5,45642 FITEM,5,45642 FITEM,5,45730 FITEM,5,45730 FITEM,5,45730 FITEM,5,45811 FITEM,5,45818 FITEM,5,45899 FITEM,5,45994 FITEM,5,45994 FITEM,5,46075 FITEM,5,46075 FITEM,5,46170 FITEM,5,46251
FITEM,5,44141 FITEM,5,44222 FITEM,5,44229 FITEM,5,44310 FITEM,5,44317 FITEM,5,44305 FITEM,5,44405 FITEM,5,45378 FITEM,5,45466 FITEM,5,45466 FITEM,5,45547 FITEM,5,45547 FITEM,5,45642 FITEM,5,45642 FITEM,5,45730 FITEM,5,45730 FITEM,5,45730 FITEM,5,45811 FITEM,5,45818 FITEM,5,45899 FITEM,5,45994 FITEM,5,45994 FITEM,5,46075 FITEM,5,46075 FITEM,5,46170 FITEM,5,46251
FITEM,5,44141 FITEM,5,-44222 FITEM,5,-44229 FITEM,5,-44310 FITEM,5,-44317 FITEM,5,-44398 FITEM,5,-45306 FITEM,5,-45378 FITEM,5,-45459 FITEM,5,-454564 FITEM,5,-45547 FITEM,5,-45642 FITEM,5,-45642 FITEM,5,-45723 FITEM,5,-45730 FITEM,5,-45730 FITEM,5,-45811 FITEM,5,-45818 FITEM,5,-45899 FITEM,5,-45899 FITEM,5,-45994 FITEM,5,-46075 FITEM,5,-46075 FITEM,5,-46163 FITEM,5,-46251 FITEM,5,-46251
FITEM,5,44141 FITEM,5,44222 FITEM,5,44229 FITEM,5,44310 FITEM,5,44317 FITEM,5,44405 FITEM,5,44405 FITEM,5,45378 FITEM,5,45466 FITEM,5,45466 FITEM,5,4554 FITEM,5,45642 FITEM,5,45642 FITEM,5,45730 FITEM,5,45730 FITEM,5,45730 FITEM,5,45811 FITEM,5,45818 FITEM,5,45818 FITEM,5,45899 FITEM,5,45994 FITEM,5,45994 FITEM,5,46075 FITEM,5,46075 FITEM,5,46170 FITEM,5,46251 FITEM,5,46259 FITEM,5,46268
FITEM,5,44141 FITEM,5,44222 FITEM,5,44229 FITEM,5,44310 FITEM,5,44317 FITEM,5,44405 FITEM,5,44405 FITEM,5,45378 FITEM,5,45466 FITEM,5,45466 FITEM,5,4554 FITEM,5,45642 FITEM,5,45642 FITEM,5,45730 FITEM,5,45730 FITEM,5,45730 FITEM,5,45811 FITEM,5,45818 FITEM,5,45818 FITEM,5,45899 FITEM,5,45994 FITEM,5,45994 FITEM,5,46075 FITEM,5,46075 FITEM,5,46170 FITEM,5,46251 FITEM,5,46259 FITEM,5,46268
FITEM,5,44141 FITEM,5,-44222 FITEM,5,-44229 FITEM,5,-44310 FITEM,5,-44317 FITEM,5,-44398 FITEM,5,-44398 FITEM,5,-45306 FITEM,5,-45459 FITEM,5,-454564 FITEM,5,-45547 FITEM,5,-45642 FITEM,5,-45642 FITEM,5,-45723 FITEM,5,-45723 FITEM,5,-45811 FITEM,5,-45818 FITEM,5,-45899 FITEM,5,-45899 FITEM,5,-45994 FITEM,5,-46075 FITEM,5,-46075 FITEM,5,-46075 FITEM,5,-46163 FITEM,5,-46251 FITEM,5,-46259 FITEM,5,-46268 FITEM,5,-46270
FITEM,5,44141 FITEM,5,44222 FITEM,5,44229 FITEM,5,44310 FITEM,5,44317 FITEM,5,44405 FITEM,5,44405 FITEM,5,45378 FITEM,5,45466 FITEM,5,45466 FITEM,5,4554 FITEM,5,45642 FITEM,5,45642 FITEM,5,45730 FITEM,5,45730 FITEM,5,45730 FITEM,5,45811 FITEM,5,45818 FITEM,5,45818 FITEM,5,45899 FITEM,5,45994 FITEM,5,45994 FITEM,5,46075 FITEM,5,46075 FITEM,5,46170 FITEM,5,46251 FITEM,5,46259 FITEM,5,46268

FITEM,5,46281	
1112101,0,10201	
FITEM,5,-46290	
FITEM 5 46292	
FITEM,5,-46301	
FTTEIVI,5,-4630T	
FITEM,5,46303	
FITEM,5,-46312	
FITEM,5,46314	
FITEM,5,-46323	
FITEM,5,46325	
FITEIVI,5,-46334	
FITEM,5,-46334 FITEM,5,46336	
FITEM,5,-46345	
FITEIVI,5,-46345	
FITEM,5,46347	
FITEM,5,-46356	
FITEM,5,46358	
FITEME ACOCT	
FITEM,5,-46367	
FITEM,5,46369	
LITEME 16270	
FITEM,5,-46378	
FITEM,5,46380	
FITEM,5,-46389	
FITEM,5,46391 FITEM,5,-46400	
EITEME AGAOO	
FITEM,5,46402	
FITEM 5 _16/11	
FITEM,5,-46411	
FITEM.5.46413	
FITEM,5,-46422	
FITEIVI, 3, -40422	
FITEM,5,46424	
EITEME 46422	
FITEM,5,-46433 FITEM,5,46435	
FITEM.5.46435	
FITEM,5,-46444	
FITEM,5,46446	
FITEM,5,-46455 FITEM,5,46457	
FITEM,5,46457	
FITEM,5,-46466	
FITEIVI,5,-40400	
FITEM,5,46468	
FITEM,5,-46477	
FITEM,5,46479	
FITEM,5,46479	
FITEM,5,46479 FITEM,5,-46488	
FITEM,5,46479 FITEM,5,-46488	
FITEM,5,46479 FITEM,5,-46488	
FITEM,5,46479 FITEM,5,-46488 FITEM,5,46490 FITEM,5,-46499	
FITEM,5,46479 FITEM,5,-46488	
FITEM,5,46479 FITEM,5,-46488 FITEM,5,46490 FITEM,5,-46499 FITEM,5,46501	
FITEM,5,46479 FITEM,5,-46488 FITEM,5,46490 FITEM,5,-46499 FITEM,5,46501 FITEM,5,-46510	
FITEM,5,46479 FITEM,5,-46488 FITEM,5,46490 FITEM,5,-46499 FITEM,5,46501 FITEM,5,-46510	
FITEM,5,46479 FITEM,5,-46488 FITEM,5,46490 FITEM,5,-46499 FITEM,5,46501 FITEM,5,-46510	
FITEM,5,46479 FITEM,5,-46488 FITEM,5,46490 FITEM,5,-46499 FITEM,5,46501 FITEM,5,-46510 FITEM,5,46512 FITEM,5,-46521	
FITEM,5,46479 FITEM,5,-46488 FITEM,5,46490 FITEM,5,-46499 FITEM,5,46501 FITEM,5,-46510 FITEM,5,46512 FITEM,5,-46521	
FITEM,5,46479 FITEM,5,-46488 FITEM,5,46490 FITEM,5,-46499 FITEM,5,46501 FITEM,5,-46510 FITEM,5,46512 FITEM,5,-46521 FITEM,5,46523	
FITEM,5,46479 FITEM,5,-46488 FITEM,5,46490 FITEM,5,-46499 FITEM,5,46501 FITEM,5,-46510 FITEM,5,46512 FITEM,5,-46523 FITEM,5,-46523 FITEM,5,-46532	
FITEM,5,46479 FITEM,5,-46488 FITEM,5,-46490 FITEM,5,-46499 FITEM,5,-46501 FITEM,5,-46510 FITEM,5,-46512 FITEM,5,-46523 FITEM,5,-46532 FITEM,5,46534	
FITEM,5,46479 FITEM,5,-46488 FITEM,5,-46490 FITEM,5,-46499 FITEM,5,-46501 FITEM,5,-46510 FITEM,5,-46512 FITEM,5,-46523 FITEM,5,-46532 FITEM,5,46534	
FITEM,5,46479 FITEM,5,-46488 FITEM,5,-46490 FITEM,5,-46499 FITEM,5,-46501 FITEM,5,-46510 FITEM,5,-46512 FITEM,5,-46523 FITEM,5,-46532 FITEM,5,-46534 FITEM,5,-46543	
FITEM,5,46479 FITEM,5,-46488 FITEM,5,-46490 FITEM,5,-46499 FITEM,5,-46510 FITEM,5,-46512 FITEM,5,-46521 FITEM,5,-46523 FITEM,5,-46532 FITEM,5,-46543 FITEM,5,-46543 FITEM,5,46545	
FITEM,5,46479 FITEM,5,-46488 FITEM,5,-46490 FITEM,5,-46499 FITEM,5,-46510 FITEM,5,-46512 FITEM,5,-46521 FITEM,5,-46523 FITEM,5,-46532 FITEM,5,-46543 FITEM,5,-46543 FITEM,5,46545	
FITEM,5,46479 FITEM,5,-46488 FITEM,5,-46490 FITEM,5,-46499 FITEM,5,-46510 FITEM,5,-46512 FITEM,5,-46521 FITEM,5,-46523 FITEM,5,-46532 FITEM,5,-46543 FITEM,5,-46543 FITEM,5,-46545	
FITEM,5,46479 FITEM,5,-46488 FITEM,5,46490 FITEM,5,-46501 FITEM,5,-46510 FITEM,5,-46512 FITEM,5,-46521 FITEM,5,-46523 FITEM,5,-46532 FITEM,5,-46543 FITEM,5,-46543 FITEM,5,-46554 FITEM,5,-46556	
FITEM,5,46479 FITEM,5,-46488 FITEM,5,-46490 FITEM,5,-46501 FITEM,5,-46510 FITEM,5,-46512 FITEM,5,-46521 FITEM,5,-46523 FITEM,5,-46532 FITEM,5,-46543 FITEM,5,-46543 FITEM,5,-46554 FITEM,5,-46556	
FITEM,5,46479 FITEM,5,-46488 FITEM,5,-46490 FITEM,5,-46499 FITEM,5,-46510 FITEM,5,-46512 FITEM,5,-46521 FITEM,5,-46523 FITEM,5,-46532 FITEM,5,-46543 FITEM,5,-46543 FITEM,5,-46554 FITEM,5,-46556 FITEM,5,-46556	
FITEM,5,46479 FITEM,5,-46488 FITEM,5,-46490 FITEM,5,-46501 FITEM,5,-46510 FITEM,5,-46512 FITEM,5,-46521 FITEM,5,-46523 FITEM,5,-46532 FITEM,5,-46543 FITEM,5,-46543 FITEM,5,-46556 FITEM,5,-46565 FITEM,5,-46567	
FITEM,5,46479 FITEM,5,-46488 FITEM,5,-46490 FITEM,5,-46501 FITEM,5,-46510 FITEM,5,-46512 FITEM,5,-46521 FITEM,5,-46523 FITEM,5,-46534 FITEM,5,-46543 FITEM,5,-46545 FITEM,5,-46556 FITEM,5,-46565 FITEM,5,-46567 FITEM,5,-46567 FITEM,5,-46567	
FITEM,5,46479 FITEM,5,-46488 FITEM,5,-46490 FITEM,5,-46501 FITEM,5,-46510 FITEM,5,-46512 FITEM,5,-46521 FITEM,5,-46523 FITEM,5,-46534 FITEM,5,-46543 FITEM,5,-46545 FITEM,5,-46556 FITEM,5,-46565 FITEM,5,-46567 FITEM,5,-46567 FITEM,5,-46567	
FITEM,5,46479 FITEM,5,-46488 FITEM,5,-46490 FITEM,5,-46499 FITEM,5,-46510 FITEM,5,-46512 FITEM,5,-46521 FITEM,5,-46523 FITEM,5,-46532 FITEM,5,-46543 FITEM,5,-46543 FITEM,5,-46556 FITEM,5,-46565 FITEM,5,-46576 FITEM,5,-46578	
FITEM,5,46479 FITEM,5,-46488 FITEM,5,-46490 FITEM,5,-46501 FITEM,5,-46510 FITEM,5,-46512 FITEM,5,-46521 FITEM,5,-46523 FITEM,5,-46532 FITEM,5,-46543 FITEM,5,-46543 FITEM,5,-46556 FITEM,5,-46565 FITEM,5,-46567	
FITEM,5,46479 FITEM,5,-46488 FITEM,5,-46490 FITEM,5,-46499 FITEM,5,-46510 FITEM,5,-46512 FITEM,5,-46521 FITEM,5,-46523 FITEM,5,-46532 FITEM,5,-46543 FITEM,5,-46543 FITEM,5,-46556 FITEM,5,-46565 FITEM,5,-46576 FITEM,5,-46578 FITEM,5,-46578 FITEM,5,-46578 FITEM,5,-46578	
FITEM,5,46479 FITEM,5,-46488 FITEM,5,-46490 FITEM,5,-46490 FITEM,5,-46501 FITEM,5,-46510 FITEM,5,-46512 FITEM,5,-46523 FITEM,5,-46523 FITEM,5,-46534 FITEM,5,-46543 FITEM,5,-46554 FITEM,5,-46556 FITEM,5,-46576 FITEM,5,-46578 FITEM,5,-46587 FITEM,5,-46587 FITEM,5,-46589	
FITEM,5,46479 FITEM,5,-46488 FITEM,5,-46490 FITEM,5,-46490 FITEM,5,-46501 FITEM,5,-46510 FITEM,5,-46512 FITEM,5,-46523 FITEM,5,-46523 FITEM,5,-46534 FITEM,5,-46543 FITEM,5,-46554 FITEM,5,-46556 FITEM,5,-46576 FITEM,5,-46578 FITEM,5,-46587 FITEM,5,-46587 FITEM,5,-46589	
FITEM,5,46479 FITEM,5,-46488 FITEM,5,-46490 FITEM,5,-46490 FITEM,5,-46501 FITEM,5,-46510 FITEM,5,-46512 FITEM,5,-46523 FITEM,5,-46523 FITEM,5,-46534 FITEM,5,-46543 FITEM,5,-46543 FITEM,5,-46556 FITEM,5,-46565 FITEM,5,-46578 FITEM,5,-46587 FITEM,5,-46589 FITEM,5,-46598	
FITEM,5,46479 FITEM,5,-46488 FITEM,5,-46490 FITEM,5,-46490 FITEM,5,-46501 FITEM,5,-46510 FITEM,5,-46512 FITEM,5,-46523 FITEM,5,-46523 FITEM,5,-46534 FITEM,5,-46543 FITEM,5,-46554 FITEM,5,-46556 FITEM,5,-46576 FITEM,5,-46578 FITEM,5,-46589 FITEM,5,-46598 FITEM,5,-46598 FITEM,5,-46600	
FITEM,5,46479 FITEM,5,-46488 FITEM,5,-46490 FITEM,5,-46490 FITEM,5,-46501 FITEM,5,-46510 FITEM,5,-46512 FITEM,5,-46523 FITEM,5,-46523 FITEM,5,-46534 FITEM,5,-46543 FITEM,5,-46554 FITEM,5,-46556 FITEM,5,-46576 FITEM,5,-46578 FITEM,5,-46589 FITEM,5,-46598 FITEM,5,-46598 FITEM,5,-46600	
FITEM,5,46479 FITEM,5,-46488 FITEM,5,-46490 FITEM,5,-46490 FITEM,5,-46501 FITEM,5,-46510 FITEM,5,-46512 FITEM,5,-46521 FITEM,5,-46523 FITEM,5,-46532 FITEM,5,-46543 FITEM,5,-46543 FITEM,5,-46554 FITEM,5,-46565 FITEM,5,-46576 FITEM,5,-46578 FITEM,5,-46589 FITEM,5,-46598 FITEM,5,-46600 FITEM,5,-46600	
FITEM,5,46479 FITEM,5,-46488 FITEM,5,-46490 FITEM,5,-46499 FITEM,5,-46510 FITEM,5,-46512 FITEM,5,-46521 FITEM,5,-46523 FITEM,5,-46532 FITEM,5,-46543 FITEM,5,-46543 FITEM,5,-46554 FITEM,5,-46556 FITEM,5,-46578 FITEM,5,-46578 FITEM,5,-46587 FITEM,5,-46589 FITEM,5,-46600 FITEM,5,-46601	
FITEM,5,46479 FITEM,5,-46488 FITEM,5,-46490 FITEM,5,-46501 FITEM,5,-46510 FITEM,5,-46512 FITEM,5,-46521 FITEM,5,-46523 FITEM,5,-46532 FITEM,5,-46543 FITEM,5,-46543 FITEM,5,-46554 FITEM,5,-46556 FITEM,5,-46565 FITEM,5,-46578 FITEM,5,-46578 FITEM,5,-46589 FITEM,5,-46598 FITEM,5,-46600 FITEM,5,-46601 FITEM,5,-46611 FITEM,5,-46611	
FITEM,5,46479 FITEM,5,-46488 FITEM,5,-46490 FITEM,5,-46501 FITEM,5,-46510 FITEM,5,-46512 FITEM,5,-46521 FITEM,5,-46523 FITEM,5,-46532 FITEM,5,-46543 FITEM,5,-46543 FITEM,5,-46554 FITEM,5,-46556 FITEM,5,-46565 FITEM,5,-46578 FITEM,5,-46578 FITEM,5,-46589 FITEM,5,-46598 FITEM,5,-46600 FITEM,5,-46601 FITEM,5,-46611 FITEM,5,-46611	
FITEM,5,46479 FITEM,5,-46488 FITEM,5,-46490 FITEM,5,-46490 FITEM,5,-46501 FITEM,5,-46510 FITEM,5,-46512 FITEM,5,-46521 FITEM,5,-46523 FITEM,5,-46532 FITEM,5,-46534 FITEM,5,-46543 FITEM,5,-46554 FITEM,5,-46556 FITEM,5,-46576 FITEM,5,-46578 FITEM,5,-46578 FITEM,5,-46589 FITEM,5,-46598 FITEM,5,-46600 FITEM,5,-46600 FITEM,5,-46600 FITEM,5,-46600 FITEM,5,-46620 FITEM,5,-46620 FITEM,5,-46622	
FITEM,5,46479 FITEM,5,-46488 FITEM,5,-46490 FITEM,5,-46490 FITEM,5,-46501 FITEM,5,-46510 FITEM,5,-46512 FITEM,5,-46523 FITEM,5,-46532 FITEM,5,-46533 FITEM,5,-46543 FITEM,5,-46543 FITEM,5,-46556 FITEM,5,-46565 FITEM,5,-46576 FITEM,5,-46578 FITEM,5,-46578 FITEM,5,-46589 FITEM,5,-46699 FITEM,5,-46600 FITEM,5,-46600 FITEM,5,-46600 FITEM,5,-46600 FITEM,5,-46600 FITEM,5,-46600 FITEM,5,-46600 FITEM,5,-46600 FITEM,5,-46600 FITEM,5,-46600 FITEM,5,-46600 FITEM,5,-46600 FITEM,5,-46600 FITEM,5,-46600	
FITEM,5,46479 FITEM,5,-46488 FITEM,5,-46490 FITEM,5,-46490 FITEM,5,-46501 FITEM,5,-46510 FITEM,5,-46512 FITEM,5,-46523 FITEM,5,-46532 FITEM,5,-46533 FITEM,5,-46543 FITEM,5,-46543 FITEM,5,-46556 FITEM,5,-46565 FITEM,5,-46576 FITEM,5,-46578 FITEM,5,-46578 FITEM,5,-46589 FITEM,5,-46699 FITEM,5,-46600 FITEM,5,-46600 FITEM,5,-46600 FITEM,5,-46600 FITEM,5,-46600 FITEM,5,-46600 FITEM,5,-46600 FITEM,5,-46600 FITEM,5,-46600 FITEM,5,-46600 FITEM,5,-46600 FITEM,5,-46600 FITEM,5,-46600 FITEM,5,-46600	
FITEM,5,46479 FITEM,5,-46488 FITEM,5,-46490 FITEM,5,-46490 FITEM,5,-46501 FITEM,5,-46510 FITEM,5,-46512 FITEM,5,-46523 FITEM,5,-46523 FITEM,5,-46534 FITEM,5,-46543 FITEM,5,-46543 FITEM,5,-46556 FITEM,5,-46565 FITEM,5,-46578 FITEM,5,-46578 FITEM,5,-46589 FITEM,5,-46598 FITEM,5,-46600 FITEM,5,-46600 FITEM,5,-46600 FITEM,5,-46600 FITEM,5,-46600 FITEM,5,-46600 FITEM,5,-46601 FITEM,5,-46631 FITEM,5,-46631 FITEM,5,-46631 FITEM,5,-46633	
FITEM,5,46479 FITEM,5,-46488 FITEM,5,-46490 FITEM,5,-46490 FITEM,5,-46501 FITEM,5,-46510 FITEM,5,-46512 FITEM,5,-46523 FITEM,5,-46532 FITEM,5,-46533 FITEM,5,-46543 FITEM,5,-46543 FITEM,5,-46556 FITEM,5,-46565 FITEM,5,-46576 FITEM,5,-46578 FITEM,5,-46578 FITEM,5,-46589 FITEM,5,-46699 FITEM,5,-46600 FITEM,5,-46600 FITEM,5,-46600 FITEM,5,-46600 FITEM,5,-46600 FITEM,5,-46600 FITEM,5,-46600 FITEM,5,-46600 FITEM,5,-46600 FITEM,5,-46600 FITEM,5,-46600 FITEM,5,-46600 FITEM,5,-46600 FITEM,5,-46600	

FITEM,5,46644 FITEM,5,-46653 FITEM, 5, 46655 FITEM,5,-46664 FITEM,5,46666 FITEM,5,-46675 FITEM,5,46677 FITEM,5,-46686 FITEM,5,46688 FITEM,5,-46697 FITEM, 5, 46699 FITEM,5,-46708 FITEM,5,46710 FITEM, 5, -46719 FITEM,5,46721 FITEM,5,-46730 FITEM,5,46732 FITEM, 5, -46741 FITEM,5,46743 FITEM,5,-46752 FITEM, 5, 46754 FITEM,5,-46763 FITEM,5,46765 FITEM, 5, -46774 FITEM,5,46776 FITEM,5,-46785 FITEM,5,46787 FITEM,5,-46796 FITEM,5,46798 FITEM, 5, -46807 FITEM,5,46809 FITEM,5,-46818 FITEM,5,46820 FITEM,5,-46829 FITEM,5,46831 FITEM, 5, -46840 FITEM, 5, 46842 FITEM,5,-46851 FITEM,5,46853 FITEM,5,-46862 FITEM,5,46864 FITEM,5,-46873 FITEM,5,46875 FITEM,5,-46884 FITEM,5,46886 FITEM,5,-46895 FITEM,5,46897 FITEM,5,-46906 FITEM,5,46908 FITEM, 5, -46917 FITEM,5,46919 FITEM,5,-46928 FITEM,5,46930 FITEM,5,-46939 FITEM,5,46941 FITEM,5,-46950 FITEM,5,46952 FITEM,5,-46961 FITEM,5,46963 FITEM,5,-46972 FITEM,5,46974 FITEM,5,-46983 FITEM,5,46985 FITEM,5,-46994 FITEM,5,46996 FITEM,5,-47005

FITEM,5,47007 FITEM,5,-47016 FITEM,5,47018 FITEM,5,-47027 FITEM,5,47029 FITEM,5,-47038 FITEM,5,47040
FITEM,5,-47016 FITEM,5,47018 FITEM,5,-47027 FITEM,5,47029
FITEM,5,47018 FITEM,5,-47027 FITEM,5,47029
FITEM,5,-47027 FITEM,5,47029
FITEM,5,47029
FITEM 5 47040
EIIEM 5 47040
111 = 10,0,+70+0
FITEM,5,-47049
FITEM,5,47051
FITEM,5,-47060
FITEM,5,47051 FITEM,5,-47060 FITEM,5,47062
FITEM,5,-47071
FITEM,5,47073 FITEM,5,-47082
FITEM,5,47084
FITEM,5,-47093
FITEM 5 47005
FITEM,5,47095 FITEM,5,-47104
FITEM,5,-47104
FITEM,5,47106
FITEM,5,-47115 FITEM,5,47117
FITEM,5,47117
FITEM,5,-47126
FITEM,5,47128
FITEM,5,-47137
FITEM, 5, 47139
FITEM,5,-47148
FITEM,5,47150
FITEM 5 -17150
FITEM,5,-47159 FITEM,5,47231
FITEM,5,-47312
FITEIVI, 3, -47312
FITEM,5,47319
FITEM,5,-47400
FITEM,5,47407
FITEM,5,-47488
FITEM,5,47495 FITEM,5,-47576
FITEM,5,-47576
FITEM,5,47583
FITEM,5,-47664
, - ,
FITEM,5,47759
FITEM,5,47759 FITEM,5,-47840
FITEM,5,47759 FITEM,5,-47840
FITEM,5,47759 FITEM,5,-47840 FITEM,5,47847
FITEM,5,47759 FITEM,5,-47840 FITEM,5,47847 FITEM,5,-47928 FITEM 5,47935
FITEM,5,47759 FITEM,5,-47840 FITEM,5,47847 FITEM,5,-47928 FITEM 5,47935
FITEM,5,47759 FITEM,5,-47840 FITEM,5,47847 FITEM,5,-47928 FITEM,5,47935 FITEM,5,-48016
FITEM,5,47759 FITEM,5,-47840 FITEM,5,47847 FITEM,5,-47928 FITEM,5,47935 FITEM,5,-48016 FITEM,5,48023
FITEM,5,47759 FITEM,5,-47840 FITEM,5,47847 FITEM,5,-47928 FITEM,5,47935 FITEM,5,-48016 FITEM,5,48023 FITEM,5,-48104
FITEM,5,47759 FITEM,5,-47840 FITEM,5,47847 FITEM,5,-47928 FITEM,5,47935 FITEM,5,-48016 FITEM,5,48023 FITEM,5,-48104 FITEM,5,48113
FITEM,5,47759 FITEM,5,-47840 FITEM,5,47847 FITEM,5,-47928 FITEM,5,47935 FITEM,5,-48016 FITEM,5,48023 FITEM,5,-48104 FITEM,5,48113 FITEM,5,-48121
FITEM,5,47759 FITEM,5,-47840 FITEM,5,47847 FITEM,5,-47928 FITEM,5,47935 FITEM,5,-48016 FITEM,5,48023 FITEM,5,-48104 FITEM,5,48113 FITEM,5,-48121 FITEM,5,48124
FITEM,5,47759 FITEM,5,-47840 FITEM,5,47847 FITEM,5,-47928 FITEM,5,47935 FITEM,5,-48016 FITEM,5,48023 FITEM,5,-48104 FITEM,5,48113 FITEM,5,-48121 FITEM,5,48124
FITEM,5,47759 FITEM,5,-47840 FITEM,5,47847 FITEM,5,-47928 FITEM,5,47935 FITEM,5,-48016 FITEM,5,48023 FITEM,5,-48104 FITEM,5,-48113 FITEM,5,-48124 FITEM,5,-48132 FITEM,5,-48135
FITEM,5,47759 FITEM,5,-47840 FITEM,5,47847 FITEM,5,-47928 FITEM,5,-48016 FITEM,5,-48016 FITEM,5,-48104 FITEM,5,-48113 FITEM,5,-48121 FITEM,5,-48124 FITEM,5,-48135 FITEM,5,-48143
FITEM,5,47759 FITEM,5,-47840 FITEM,5,47847 FITEM,5,-47928 FITEM,5,-48016 FITEM,5,-48016 FITEM,5,-48104 FITEM,5,-48113 FITEM,5,-48124 FITEM,5,-48132 FITEM,5,-48135 FITEM,5,-48143 FITEM,5,-48146
FITEM,5,47759 FITEM,5,-47840 FITEM,5,47847 FITEM,5,-47928 FITEM,5,47935 FITEM,5,-48016 FITEM,5,48023 FITEM,5,-48104 FITEM,5,48113 FITEM,5,-48124 FITEM,5,-48132 FITEM,5,-48135 FITEM,5,-48143 FITEM,5,-48146 FITEM,5,-48154
FITEM,5,47759 FITEM,5,-47840 FITEM,5,47847 FITEM,5,-47928 FITEM,5,-48016 FITEM,5,-48016 FITEM,5,-48104 FITEM,5,-48113 FITEM,5,-48124 FITEM,5,-48132 FITEM,5,-48135 FITEM,5,-48143 FITEM,5,-48154 FITEM,5,-48157
FITEM,5,47759 FITEM,5,-47840 FITEM,5,47847 FITEM,5,-47928 FITEM,5,-48016 FITEM,5,-48016 FITEM,5,-48104 FITEM,5,-48104 FITEM,5,-48121 FITEM,5,-48124 FITEM,5,-48132 FITEM,5,-48135 FITEM,5,-48143 FITEM,5,-48154 FITEM,5,-48157 FITEM,5,-48165
FITEM,5,47759 FITEM,5,-47840 FITEM,5,47847 FITEM,5,-47928 FITEM,5,-48016 FITEM,5,-48016 FITEM,5,-48104 FITEM,5,-48104 FITEM,5,-48121 FITEM,5,-48124 FITEM,5,-48132 FITEM,5,-48135 FITEM,5,-48143 FITEM,5,-48154 FITEM,5,-48157 FITEM,5,-48165
FITEM,5,47759 FITEM,5,-47840 FITEM,5,47847 FITEM,5,-47928 FITEM,5,-48016 FITEM,5,-48016 FITEM,5,-48104 FITEM,5,-48113 FITEM,5,-48124 FITEM,5,-48132 FITEM,5,-48135 FITEM,5,-48143 FITEM,5,-48154 FITEM,5,-48157
FITEM,5,47759 FITEM,5,47840 FITEM,5,47947 FITEM,5,47935 FITEM,5,48016 FITEM,5,48023 FITEM,5,48104 FITEM,5,48113 FITEM,5,48124 FITEM,5,48124 FITEM,5,48135 FITEM,5,48135 FITEM,5,48146 FITEM,5,48157 FITEM,5,48165 FITEM,5,48168 FITEM,5,48176
FITEM,5,47759 FITEM,5,47840 FITEM,5,47847 FITEM,5,47935 FITEM,5,48016 FITEM,5,48023 FITEM,5,48104 FITEM,5,48113 FITEM,5,48124 FITEM,5,48124 FITEM,5,48135 FITEM,5,48135 FITEM,5,48146 FITEM,5,48157 FITEM,5,48165 FITEM,5,48168 FITEM,5,48179
FITEM,5,47759 FITEM,5,47840 FITEM,5,47935 FITEM,5,47935 FITEM,5,48023 FITEM,5,48023 FITEM,5,48104 FITEM,5,48132 FITEM,5,48124 FITEM,5,48135 FITEM,5,48135 FITEM,5,48143 FITEM,5,48157 FITEM,5,48157 FITEM,5,48168 FITEM,5,48179 FITEM,5,48187 FITEM,5,48187 FITEM,5,48187 FITEM,5,48187 FITEM,5,48187 FITEM,5,48187 FITEM,5,48187 FITEM,5,48187
FITEM,5,47759 FITEM,5,47840 FITEM,5,47935 FITEM,5,47935 FITEM,5,48023 FITEM,5,48023 FITEM,5,48104 FITEM,5,48132 FITEM,5,48124 FITEM,5,48135 FITEM,5,48135 FITEM,5,48143 FITEM,5,48157 FITEM,5,48157 FITEM,5,48168 FITEM,5,48179 FITEM,5,48187 FITEM,5,48187 FITEM,5,48187 FITEM,5,48187 FITEM,5,48187 FITEM,5,48187 FITEM,5,48187 FITEM,5,48187
FITEM,5,47759 FITEM,5,47840 FITEM,5,47935 FITEM,5,47935 FITEM,5,48023 FITEM,5,48023 FITEM,5,48104 FITEM,5,48113 FITEM,5,48124 FITEM,5,48124 FITEM,5,48135 FITEM,5,48135 FITEM,5,48143 FITEM,5,48157 FITEM,5,48157 FITEM,5,48157 FITEM,5,48168 FITEM,5,48168 FITEM,5,48179 FITEM,5,48190 FITEM,5,48190 FITEM,5,48198
FITEM,5,47759 FITEM,5,47840 FITEM,5,47935 FITEM,5,47935 FITEM,5,48016 FITEM,5,48023 FITEM,5,48104 FITEM,5,48113 FITEM,5,48124 FITEM,5,48124 FITEM,5,48135 FITEM,5,48135 FITEM,5,48146 FITEM,5,48157 FITEM,5,48157 FITEM,5,48168 FITEM,5,48168 FITEM,5,48179 FITEM,5,48179 FITEM,5,48190 FITEM,5,48190 FITEM,5,48201
FITEM,5,47759 FITEM,5,47840 FITEM,5,47935 FITEM,5,47935 FITEM,5,48023 FITEM,5,48023 FITEM,5,48104 FITEM,5,48113 FITEM,5,48124 FITEM,5,48124 FITEM,5,48135 FITEM,5,48135 FITEM,5,48146 FITEM,5,48157 FITEM,5,48157 FITEM,5,48168 FITEM,5,48168 FITEM,5,48179 FITEM,5,48179 FITEM,5,48190 FITEM,5,48190 FITEM,5,48201 FITEM,5,48201 FITEM,5,48201 FITEM,5,48209
FITEM,5,47759 FITEM,5,47840 FITEM,5,47935 FITEM,5,47935 FITEM,5,48016 FITEM,5,48023 FITEM,5,48104 FITEM,5,48113 FITEM,5,48124 FITEM,5,48124 FITEM,5,48135 FITEM,5,48135 FITEM,5,48146 FITEM,5,48157 FITEM,5,48157 FITEM,5,48168 FITEM,5,48168 FITEM,5,48179 FITEM,5,48179 FITEM,5,48190 FITEM,5,48190 FITEM,5,48201

FITEM,5,48223 FITEM,5,-48231 FITEM,5,48234 FITEM,5,-48242 FITEM,5,48245 FITEM,5,-48253 FITEM,5,48256 FITEM,5,-48264 FITEM,5,48267 FITEM,5,-48275 FITEM, 5, 48278 FITEM,5,-48286 FITEM,5,48289 FITEM,5,-48297 FITEM,5,48300 FITEM,5,-48308 FITEM,5,48311 FITEM,5,-48319 FITEM,5,48322 FITEM, 5, -48330 FITEM,5,48333 FITEM,5,-48341 FITEM, 5, 48344 FITEM,5,-48352 FITEM,5,48355 FITEM,5,-48363 FITEM,5,48366 FITEM,5,-48374 FITEM,5,48377 FITEM,5,-48385 FITEM,5,48388 FITEM,5,-48396 FITEM,5,48399 FITEM,5,-48407 FITEM,5,48410 FITEM, 5, -48418 FITEM, 5, 48421 FITEM,5,-48429 FITEM,5,48432 FITEM,5,-48440 FITEM,5,48443 FITEM,5,-48451 FITEM,5,48454 FITEM,5,-48462 FITEM,5,48465 FITEM, 5, -48473 FITEM,5,48476 FITEM,5,-48484 FITEM,5,48487 FITEM,5,-48495 FITEM,5,48498 FITEM,5,-48506 FITEM, 5, 48509 FITEM,5,-48517 FITEM,5,48520 FITEM,5,-48528 FITEM,5,48531 FITEM,5,-48539 FITEM,5,48542 FITEM,5,-48550 FITEM,5,48553 FITEM,5,-48561 FITEM,5,48564 FITEM,5,-48572 FITEM,5,48575 FITEM,5,-48583

FITEM,5,48586
FITEM,5,-48594
FITEM,5,48597
FITEM,5,-48605
FITEM,5,48608
FITEM,5,-48616 FITEM,5,48619
FITEM,5,48619
FITEM,5,-48627
FITEM,5,48630
FITEM,5,48630 FITEM,5,-48638
FITEM,5,48641
FITEM,5,-48649
FITEM,5,48652 FITEM,5,-48660
FITEIN,5,-48660
FITEM,5,48663
FITEM,5,-48671
FITEM,5,48674
FITEM,5,48674 FITEM,5,-48682
FITEM,5,48685
FITEM,5,-48693
EITEM 5 / 8606
FITEM,5,-48704
FITEM,5,48707
FITEM,5,-48715
FITEM,5,48718
FITEM,5,-48726
FITEM,5,48729
FITEM.548737
FITEM,5,-48737 FITEM,5,48740
FITEM,5,-48748
EITEM 5 /9751
FITEM,5,48751
FITEM,5,-48759
FITEM,5,48762
FITEM,5,-48770
FITEM,5,48773 FITEM,5,-48781
FITEM 5 -48781
111 LIVI, 3, -40701
FITEM,5,48784
FITEM,5,48784
FITEM,5,48784 FITEM,5,-48792
FITEM,5,48784 FITEM,5,-48792
FITEM,5,48784 FITEM,5,-48792 FITEM,5,48795 FITEM,5,-48803
FITEM,5,48784 FITEM,5,-48792 FITEM,5,48795 FITEM,5,-48803 FITEM,5,48806
FITEM,5,48784 FITEM,5,-48792 FITEM,5,48795 FITEM,5,-48803 FITEM,5,48806 FITEM,5,-48814
FITEM,5,48784 FITEM,5,-48792 FITEM,5,48795 FITEM,5,-48803 FITEM,5,48806 FITEM,5,-48814 FITEM,5,48814
FITEM,5,48784 FITEM,5,-48792 FITEM,5,48795 FITEM,5,-48803 FITEM,5,48806 FITEM,5,-48814 FITEM,5,48817 FITEM,5,-48825
FITEM,5,48784 FITEM,5,-48792 FITEM,5,48795 FITEM,5,-48803 FITEM,5,48806 FITEM,5,-48814 FITEM,5,48817 FITEM,5,-48825
FITEM,5,48784 FITEM,5,-48792 FITEM,5,48795 FITEM,5,-48803 FITEM,5,48806 FITEM,5,-48814 FITEM,5,48817 FITEM,5,-48825 FITEM,5,48828 FITEM,5,-48836
FITEM,5,48784 FITEM,5,-48792 FITEM,5,48795 FITEM,5,-48803 FITEM,5,48806 FITEM,5,-48814 FITEM,5,48817 FITEM,5,-48825 FITEM,5,48828 FITEM,5,-48836
FITEM,5,48784 FITEM,5,-48792 FITEM,5,48795 FITEM,5,-48803 FITEM,5,48806 FITEM,5,-48814 FITEM,5,48817 FITEM,5,-48825 FITEM,5,48828 FITEM,5,-48836 FITEM,5,48839
FITEM,5,48784 FITEM,5,-48792 FITEM,5,-48803 FITEM,5,-48806 FITEM,5,-48814 FITEM,5,-48817 FITEM,5,-48825 FITEM,5,-48828 FITEM,5,-48836 FITEM,5,-48839 FITEM,5,-48847
FITEM,5,48784 FITEM,5,-48792 FITEM,5,48795 FITEM,5,-48803 FITEM,5,48806 FITEM,5,-48814 FITEM,5,48817 FITEM,5,-48825 FITEM,5,48828 FITEM,5,-48830 FITEM,5,-48847 FITEM,5,48850
FITEM,5,48784 FITEM,5,-48792 FITEM,5,48795 FITEM,5,-48803 FITEM,5,48806 FITEM,5,-48814 FITEM,5,48817 FITEM,5,-48825 FITEM,5,48828 FITEM,5,-48830 FITEM,5,-48847 FITEM,5,48850
FITEM,5,48784 FITEM,5,-48792 FITEM,5,-48803 FITEM,5,-48806 FITEM,5,-48814 FITEM,5,-48817 FITEM,5,-48825 FITEM,5,-48828 FITEM,5,-48830 FITEM,5,-48850 FITEM,5,-48858 FITEM,5,-48858 FITEM,5,-48858 FITEM,5,-48858
FITEM,5,48784 FITEM,5,-48792 FITEM,5,-48795 FITEM,5,-48803 FITEM,5,-48806 FITEM,5,-48814 FITEM,5,-48817 FITEM,5,-48825 FITEM,5,-48828 FITEM,5,-48830 FITEM,5,-48850 FITEM,5,-48858 FITEM,5,-48858 FITEM,5,-48861 FITEM,5,-48869
FITEM,5,48784 FITEM,5,-48792 FITEM,5,-48795 FITEM,5,-48803 FITEM,5,-48806 FITEM,5,-48814 FITEM,5,-48817 FITEM,5,-48825 FITEM,5,-48828 FITEM,5,-48839 FITEM,5,-48850 FITEM,5,-48858 FITEM,5,-48858 FITEM,5,-48861 FITEM,5,-48869 FITEM,5,-48872
FITEM,5,48784 FITEM,5,-48792 FITEM,5,-48795 FITEM,5,-48803 FITEM,5,-48806 FITEM,5,-48814 FITEM,5,-48817 FITEM,5,-48825 FITEM,5,-48836 FITEM,5,-48830 FITEM,5,-48850 FITEM,5,-48858 FITEM,5,-48858 FITEM,5,-48861 FITEM,5,-48869 FITEM,5,-48872 FITEM,5,-48880
FITEM,5,48784 FITEM,5,-48792 FITEM,5,-48795 FITEM,5,-48803 FITEM,5,-48806 FITEM,5,-48814 FITEM,5,-48817 FITEM,5,-48825 FITEM,5,-48828 FITEM,5,-48830 FITEM,5,-48850 FITEM,5,-48850 FITEM,5,-48850 FITEM,5,-48850 FITEM,5,-48850 FITEM,5,-48860 FITEM,5,-48880 FITEM,5,-48880 FITEM,5,-48880 FITEM,5,-48880 FITEM,5,-48880
FITEM,5,48784 FITEM,5,-48792 FITEM,5,-48795 FITEM,5,-48803 FITEM,5,-48806 FITEM,5,-48814 FITEM,5,-48817 FITEM,5,-48825 FITEM,5,-48828 FITEM,5,-48830 FITEM,5,-48850 FITEM,5,-48850 FITEM,5,-48850 FITEM,5,-48850 FITEM,5,-48850 FITEM,5,-48869 FITEM,5,-48880 FITEM,5,-48880 FITEM,5,-48880 FITEM,5,-48891
FITEM,5,48784 FITEM,5,-48792 FITEM,5,-48795 FITEM,5,-48803 FITEM,5,-48806 FITEM,5,-48814 FITEM,5,-48817 FITEM,5,-48825 FITEM,5,-48828 FITEM,5,-48830 FITEM,5,-48850 FITEM,5,-48850 FITEM,5,-48850 FITEM,5,-48850 FITEM,5,-48850 FITEM,5,-48869 FITEM,5,-48880 FITEM,5,-48880 FITEM,5,-48880 FITEM,5,-48891
FITEM,5,48784 FITEM,5,-48792 FITEM,5,-48795 FITEM,5,-48803 FITEM,5,-48806 FITEM,5,-48814 FITEM,5,-48817 FITEM,5,-48825 FITEM,5,-48828 FITEM,5,-48830 FITEM,5,-48850 FITEM,5,-48850 FITEM,5,-48850 FITEM,5,-48850 FITEM,5,-48850 FITEM,5,-48850 FITEM,5,-48850 FITEM,5,-48800 FITEM,5,-48801 FITEM,5,-48891 FITEM,5,-48894
FITEM,5,48784 FITEM,5,-48792 FITEM,5,-48795 FITEM,5,-48803 FITEM,5,-48806 FITEM,5,-48814 FITEM,5,-48817 FITEM,5,-48825 FITEM,5,-48828 FITEM,5,-48830 FITEM,5,-48850 FITEM,5,-48850 FITEM,5,-48850 FITEM,5,-48850 FITEM,5,-48850 FITEM,5,-48850 FITEM,5,-48800 FITEM,5,-48801 FITEM,5,-48891 FITEM,5,-48894 FITEM,5,-48902
FITEM,5,48784 FITEM,5,-48792 FITEM,5,-48795 FITEM,5,-48803 FITEM,5,-48806 FITEM,5,-48814 FITEM,5,-48817 FITEM,5,-48825 FITEM,5,-48828 FITEM,5,-48830 FITEM,5,-48850 FITEM,5,-48850 FITEM,5,-48850 FITEM,5,-48850 FITEM,5,-48850 FITEM,5,-48860 FITEM,5,-48800 FITEM,5,-48891 FITEM,5,-48902 FITEM,5,-48905
FITEM,5,48784 FITEM,5,-48792 FITEM,5,-48795 FITEM,5,-48803 FITEM,5,-48806 FITEM,5,-48814 FITEM,5,-48817 FITEM,5,-48825 FITEM,5,-48828 FITEM,5,-48830 FITEM,5,-48850 FITEM,5,-48850 FITEM,5,-48850 FITEM,5,-48850 FITEM,5,-48850 FITEM,5,-48800 FITEM,5,-48891 FITEM,5,-48902 FITEM,5,-48905 FITEM,5,-48913
FITEM,5,48784 FITEM,5,-48792 FITEM,5,-48795 FITEM,5,-48803 FITEM,5,-48806 FITEM,5,-48814 FITEM,5,-48817 FITEM,5,-48825 FITEM,5,-48826 FITEM,5,-48830 FITEM,5,-48850 FITEM,5,-48850 FITEM,5,-48850 FITEM,5,-48850 FITEM,5,-48850 FITEM,5,-48861 FITEM,5,-48861 FITEM,5,-48861 FITEM,5,-48872 FITEM,5,-48800 FITEM,5,-48894 FITEM,5,-48902 FITEM,5,-48903 FITEM,5,-48913 FITEM,5,-48913 FITEM,5,-48913
FITEM,5,48784 FITEM,5,-48792 FITEM,5,-48795 FITEM,5,-48803 FITEM,5,-48806 FITEM,5,-48814 FITEM,5,-48817 FITEM,5,-48825 FITEM,5,-48828 FITEM,5,-48830 FITEM,5,-48850 FITEM,5,-48850 FITEM,5,-48850 FITEM,5,-48850 FITEM,5,-48850 FITEM,5,-48861 FITEM,5,-48861 FITEM,5,-48861 FITEM,5,-48872 FITEM,5,-48872 FITEM,5,-48891 FITEM,5,-48894 FITEM,5,-48905 FITEM,5,-48913 FITEM,5,-48916 FITEM,5,-48924
FITEM,5,48784 FITEM,5,-48792 FITEM,5,-48795 FITEM,5,-48803 FITEM,5,-48806 FITEM,5,-48814 FITEM,5,-48817 FITEM,5,-48825 FITEM,5,-48828 FITEM,5,-48830 FITEM,5,-48830 FITEM,5,-48850 FITEM,5,-48850 FITEM,5,-48850 FITEM,5,-48850 FITEM,5,-48850 FITEM,5,-48800 FITEM,5,-48891 FITEM,5,-48902 FITEM,5,-48913 FITEM,5,-48924 FITEM,5,-48924 FITEM,5,-48924 FITEM,5,-48927
FITEM,5,48784 FITEM,5,48792 FITEM,5,48795 FITEM,5,48803 FITEM,5,48806 FITEM,5,48814 FITEM,5,48817 FITEM,5,48825 FITEM,5,48828 FITEM,5,48830 FITEM,5,48830 FITEM,5,48850 FITEM,5,48850 FITEM,5,48850 FITEM,5,48850 FITEM,5,48850 FITEM,5,48850 FITEM,5,48800 FITEM,5,48801 FITEM,5,48891 FITEM,5,48905 FITEM,5,48913 FITEM,5,48924 FITEM,5,48927 FITEM,5,48935
FITEM,5,48784 FITEM,5,48792 FITEM,5,48795 FITEM,5,48803 FITEM,5,48806 FITEM,5,48814 FITEM,5,48817 FITEM,5,48825 FITEM,5,48828 FITEM,5,48830 FITEM,5,48830 FITEM,5,48850 FITEM,5,48850 FITEM,5,48850 FITEM,5,48850 FITEM,5,48850 FITEM,5,48850 FITEM,5,48872 FITEM,5,48801 FITEM,5,48891 FITEM,5,48902 FITEM,5,48913 FITEM,5,48924 FITEM,5,48927 FITEM,5,48935 FITEM,5,48935 FITEM,5,48938
FITEM,5,48784 FITEM,5,48792 FITEM,5,48795 FITEM,5,48803 FITEM,5,48806 FITEM,5,48814 FITEM,5,48817 FITEM,5,48825 FITEM,5,48828 FITEM,5,48830 FITEM,5,48830 FITEM,5,48850 FITEM,5,48850 FITEM,5,48850 FITEM,5,48850 FITEM,5,48850 FITEM,5,48850 FITEM,5,48800 FITEM,5,48801 FITEM,5,48891 FITEM,5,48905 FITEM,5,48913 FITEM,5,48924 FITEM,5,48927 FITEM,5,48935

FITEM,5,48949 FITEM, 5, -48957 FITEM, 5, 48960 FITEM, 5, -48968 FITEM,5,48971 FITEM,5,-48979 FITEM,5,48982 FITEM,5,-48990 FITEM, 5, 48993 FITEM,5,-49001 FITEM,5,49004 FITEM,5,-49012 FITEM,5,49172 FITEM, 5, -49253 FITEM, 5, 49260 FITEM,5,-49341 FITEM,5,49348 FITEM,5,-49429 FITEM,5,49436 FITEM, 5, -49517 FITEM, 5, 49612 FITEM,5,-49693 FITEM, 5, 49700 FITEM,5,-49781 FITEM,5,49788 FITEM,5,-49869 FITEM,5,49876 FITEM,5,-49957 FITEM,5,49967 FITEM, 5, -49974 FITEM,5,49978 FITEM,5,-49985 FITEM,5,49989 FITEM,5,-49996 FITEM,5,50000 FITEM,5,-50007 FITEM, 5, 50011 FITEM,5,-50018 FITEM,5,50022 FITEM,5,-50029 FITEM,5,50033 FITEM,5,-50040 FITEM,5,50044 FITEM,5,-50051 FITEM,5,50055 FITEM,5,-50062 FITEM,5,50066 FITEM,5,-50073 FITEM,5,50077 FITEM,5,-50084 FITEM,5,50088 FITEM,5,-50095 FITEM,5,50099 FITEM,5,-50106 FITEM,5,50110 FITEM,5,-50117 FITEM,5,50121 FITEM,5,-50128 FITEM,5,50132 FITEM,5,-50139 FITEM,5,50143 FITEM,5,-50150 FITEM,5,50154 FITEM,5,-50161 FITEM,5,50165 FITEM,5,-50172

FITEM,5,50176
FITEM 5 -50183
FITEM,5,-50183
FITEM,5,50187
FITEM,5,-50194
FITEM,5,50198
FITEIVI,5,50196
FITEM,5,-50205 FITEM,5,50209
FITEM 5 50200
TTEN,5,50209
FITEM,5,-50216
FITEM,5,50220
FITEM, 6, 600220
FITEM,5,-50227 FITEM,5,50231
FITEM.5.50231
FITEM,5,-50238
FITEIVI,5,-50236
FITEM,5,50242
FITEM,5,-50249
TTEN,5,-50249
FITEM,5,50253
FITEM,5,-50260
FITEM,5,50264
FITEM,5,50264 FITEM,5,-50271
FITEM,5,50275
FITEM.550282
FITEM,5,-50282 FITEM,5,50286
FITEM,5,-50293
FITEM,5,50297
FITEM,5,-50304
FITEM,5,50308
FITEM,5,-50315
FITEM,5,50319
FTTEIVI,5,-50326
FITEM,5,-50326 FITEM,5,50330
FITEM,5,-50337
FITEIVI,5,-50557
FITEM,5,50341
FITEM,5,-50348
FITEM,5,-50540
FITEM,5,50352
FITEM,5,-50359
FITEM,5,50363
FITEM,5,50363
FITEM,5,50363 FITEM,5,-50370
FITEM,5,50363 FITEM,5,-50370 FITEM,5,50374
FITEM,5,50363 FITEM,5,-50370 FITEM,5,50374
FITEM,5,50363 FITEM,5,-50370 FITEM,5,50374 FITEM,5,-50381
FITEM,5,50363 FITEM,5,-50370 FITEM,5,50374 FITEM,5,-50381
FITEM,5,50363 FITEM,5,-50370 FITEM,5,50374 FITEM,5,-50381 FITEM,5,50385 FITEM,5,-50392
FITEM,5,50363 FITEM,5,-50370 FITEM,5,50374 FITEM,5,-50381 FITEM,5,50385 FITEM,5,-50392
FITEM,5,50363 FITEM,5,-50370 FITEM,5,50374 FITEM,5,-50381 FITEM,5,50385 FITEM,5,-50392 FITEM,5,50396
FITEM,5,50363 FITEM,5,-50370 FITEM,5,50374 FITEM,5,-50381 FITEM,5,50385 FITEM,5,-50392 FITEM,5,50396 FITEM,5,-50403
FITEM,5,50363 FITEM,5,-50370 FITEM,5,50374 FITEM,5,-50381 FITEM,5,50385 FITEM,5,-50392 FITEM,5,50396 FITEM,5,-50403 FITEM,5,-50407
FITEM,5,50363 FITEM,5,-50370 FITEM,5,50374 FITEM,5,-50381 FITEM,5,50385 FITEM,5,-50392 FITEM,5,50396 FITEM,5,-50403 FITEM,5,-50407
FITEM,5,50363 FITEM,5,-50370 FITEM,5,50374 FITEM,5,-50381 FITEM,5,50385 FITEM,5,-50392 FITEM,5,50396 FITEM,5,-50403 FITEM,5,50407 FITEM,5,-50414
FITEM,5,50363 FITEM,5,-50370 FITEM,5,50374 FITEM,5,-50381 FITEM,5,50385 FITEM,5,-50392 FITEM,5,50396 FITEM,5,-50403 FITEM,5,50407 FITEM,5,-50414
FITEM,5,50363 FITEM,5,-50370 FITEM,5,50374 FITEM,5,-50381 FITEM,5,50385 FITEM,5,-50392 FITEM,5,50396 FITEM,5,-50403 FITEM,5,50407 FITEM,5,-50414 FITEM,5,50418
FITEM,5,50363 FITEM,5,-50370 FITEM,5,50374 FITEM,5,-50381 FITEM,5,50385 FITEM,5,-50392 FITEM,5,50396 FITEM,5,-50403 FITEM,5,50407 FITEM,5,-50414 FITEM,5,50418
FITEM,5,50363 FITEM,5,-50370 FITEM,5,50374 FITEM,5,-50381 FITEM,5,50385 FITEM,5,-50392 FITEM,5,50396 FITEM,5,-50403 FITEM,5,50407 FITEM,5,50418 FITEM,5,-50425 FITEM,5,50429
FITEM,5,50363 FITEM,5,-50370 FITEM,5,50374 FITEM,5,-50381 FITEM,5,50385 FITEM,5,-50392 FITEM,5,50396 FITEM,5,-50403 FITEM,5,50407 FITEM,5,50418 FITEM,5,-50425 FITEM,5,50429
FITEM,5,50363 FITEM,5,-50370 FITEM,5,50374 FITEM,5,-50381 FITEM,5,-50385 FITEM,5,-50392 FITEM,5,-50403 FITEM,5,-50407 FITEM,5,-50414 FITEM,5,-50418 FITEM,5,-50429 FITEM,5,-50436
FITEM,5,50363 FITEM,5,-50370 FITEM,5,50374 FITEM,5,-50381 FITEM,5,50385 FITEM,5,-50392 FITEM,5,50396 FITEM,5,-50403 FITEM,5,50407 FITEM,5,50418 FITEM,5,50429 FITEM,5,50429 FITEM,5,50440
FITEM,5,50363 FITEM,5,-50370 FITEM,5,50374 FITEM,5,-50381 FITEM,5,50385 FITEM,5,-50392 FITEM,5,50396 FITEM,5,-50403 FITEM,5,50407 FITEM,5,50418 FITEM,5,50429 FITEM,5,50429 FITEM,5,50440
FITEM,5,50363 FITEM,5,-50370 FITEM,5,50374 FITEM,5,-50381 FITEM,5,50385 FITEM,5,-50392 FITEM,5,50396 FITEM,5,-50403 FITEM,5,50407 FITEM,5,50418 FITEM,5,50429 FITEM,5,50429 FITEM,5,50440
FITEM,5,50363 FITEM,5,-50370 FITEM,5,50374 FITEM,5,-50381 FITEM,5,50385 FITEM,5,-50392 FITEM,5,50396 FITEM,5,-50403 FITEM,5,50407 FITEM,5,50418 FITEM,5,50425 FITEM,5,50429 FITEM,5,50440 FITEM,5,50447 FITEM,5,-50447 FITEM,5,50451
FITEM,5,50363 FITEM,5,-50370 FITEM,5,50374 FITEM,5,-50381 FITEM,5,50385 FITEM,5,-50392 FITEM,5,50396 FITEM,5,50403 FITEM,5,50407 FITEM,5,50418 FITEM,5,50429 FITEM,5,50429 FITEM,5,50440 FITEM,5,50447 FITEM,5,50451 FITEM,5,50458
FITEM,5,50363 FITEM,5,-50370 FITEM,5,50374 FITEM,5,-50381 FITEM,5,50385 FITEM,5,-50392 FITEM,5,50396 FITEM,5,50403 FITEM,5,50407 FITEM,5,50418 FITEM,5,50429 FITEM,5,50429 FITEM,5,50440 FITEM,5,50447 FITEM,5,50451 FITEM,5,50458
FITEM,5,50363 FITEM,5,-50370 FITEM,5,50374 FITEM,5,-50381 FITEM,5,-50385 FITEM,5,-50392 FITEM,5,-50403 FITEM,5,-50407 FITEM,5,-50414 FITEM,5,-50418 FITEM,5,-50425 FITEM,5,-50436 FITEM,5,-50447 FITEM,5,-50451 FITEM,5,-50458 FITEM,5,-50458 FITEM,5,-50458 FITEM,5,-50452
FITEM,5,50363 FITEM,5,-50370 FITEM,5,50374 FITEM,5,-50381 FITEM,5,50385 FITEM,5,-50392 FITEM,5,-50403 FITEM,5,-50407 FITEM,5,-50414 FITEM,5,-50418 FITEM,5,-50425 FITEM,5,-50440 FITEM,5,-50447 FITEM,5,-50447 FITEM,5,-50451 FITEM,5,-50468 FITEM,5,-50469
FITEM,5,50363 FITEM,5,-50370 FITEM,5,50374 FITEM,5,-50381 FITEM,5,50385 FITEM,5,-50392 FITEM,5,-50403 FITEM,5,-50407 FITEM,5,-50414 FITEM,5,-50418 FITEM,5,-50425 FITEM,5,-50440 FITEM,5,-50447 FITEM,5,-50447 FITEM,5,-50451 FITEM,5,-50468 FITEM,5,-50469
FITEM,5,50363 FITEM,5,-50370 FITEM,5,-50374 FITEM,5,-50381 FITEM,5,-50385 FITEM,5,-50392 FITEM,5,-50403 FITEM,5,-50407 FITEM,5,-50414 FITEM,5,-50425 FITEM,5,-50429 FITEM,5,-50447 FITEM,5,-50451 FITEM,5,-50458 FITEM,5,-50469 FITEM,5,-50469 FITEM,5,-50473
FITEM,5,50363 FITEM,5,-50370 FITEM,5,-50374 FITEM,5,-50381 FITEM,5,-50385 FITEM,5,-50392 FITEM,5,-50403 FITEM,5,-50407 FITEM,5,-50414 FITEM,5,-50418 FITEM,5,-50425 FITEM,5,-50440 FITEM,5,-50447 FITEM,5,-50451 FITEM,5,-50458 FITEM,5,-50469 FITEM,5,-50473 FITEM,5,-50480
FITEM,5,50363 FITEM,5,-50370 FITEM,5,-50374 FITEM,5,-50381 FITEM,5,-50385 FITEM,5,-50392 FITEM,5,-50403 FITEM,5,-50407 FITEM,5,-50414 FITEM,5,-50418 FITEM,5,-50425 FITEM,5,-50440 FITEM,5,-50447 FITEM,5,-50451 FITEM,5,-50458 FITEM,5,-50469 FITEM,5,-50473 FITEM,5,-50480
FITEM,5,50363 FITEM,5,-50370 FITEM,5,-50374 FITEM,5,-50381 FITEM,5,-50385 FITEM,5,-50392 FITEM,5,-50403 FITEM,5,-50407 FITEM,5,-50414 FITEM,5,-50418 FITEM,5,-50425 FITEM,5,-50440 FITEM,5,-50447 FITEM,5,-50451 FITEM,5,-50458 FITEM,5,-50469 FITEM,5,-50473 FITEM,5,-50480
FITEM,5,50363 FITEM,5,-50370 FITEM,5,-50374 FITEM,5,-50381 FITEM,5,-50385 FITEM,5,-50392 FITEM,5,-50392 FITEM,5,-50403 FITEM,5,-50407 FITEM,5,-50414 FITEM,5,-50425 FITEM,5,-50429 FITEM,5,-50447 FITEM,5,-50451 FITEM,5,-50458 FITEM,5,-50469 FITEM,5,-50480 FITEM,5,-50484 FITEM,5,-50491
FITEM,5,50363 FITEM,5,-50370 FITEM,5,-50374 FITEM,5,-50381 FITEM,5,-50385 FITEM,5,-50392 FITEM,5,-50392 FITEM,5,-50403 FITEM,5,-50407 FITEM,5,-50414 FITEM,5,-50425 FITEM,5,-50429 FITEM,5,-50447 FITEM,5,-50451 FITEM,5,-50451 FITEM,5,-50458 FITEM,5,-50469 FITEM,5,-50480 FITEM,5,-50484 FITEM,5,-50491 FITEM,5,-50495
FITEM,5,50363 FITEM,5,-50370 FITEM,5,-50374 FITEM,5,-50381 FITEM,5,-50385 FITEM,5,-50392 FITEM,5,-50392 FITEM,5,-50403 FITEM,5,-50407 FITEM,5,-50414 FITEM,5,-50425 FITEM,5,-50429 FITEM,5,-50447 FITEM,5,-50451 FITEM,5,-50451 FITEM,5,-50458 FITEM,5,-50469 FITEM,5,-50480 FITEM,5,-50484 FITEM,5,-50491 FITEM,5,-50495
FITEM,5,50363 FITEM,5,-50370 FITEM,5,-50374 FITEM,5,-50381 FITEM,5,-50385 FITEM,5,-50392 FITEM,5,-50403 FITEM,5,-50407 FITEM,5,-50414 FITEM,5,-50418 FITEM,5,-50425 FITEM,5,-50429 FITEM,5,-50447 FITEM,5,-50451 FITEM,5,-50451 FITEM,5,-50458 FITEM,5,-50469 FITEM,5,-50484 FITEM,5,-50491 FITEM,5,-50495 FITEM,5,-50502
FITEM,5,50363 FITEM,5,-50370 FITEM,5,-50374 FITEM,5,-50381 FITEM,5,-50385 FITEM,5,-50392 FITEM,5,-50403 FITEM,5,-50403 FITEM,5,-50414 FITEM,5,-50418 FITEM,5,-50425 FITEM,5,-50447 FITEM,5,-50447 FITEM,5,-50451 FITEM,5,-50462 FITEM,5,-50462 FITEM,5,-50463 FITEM,5,-50463 FITEM,5,-50484 FITEM,5,-50484 FITEM,5,-50491 FITEM,5,-50495 FITEM,5,-50502 FITEM,5,-50502 FITEM,5,-50502 FITEM,5,-50502
FITEM,5,50363 FITEM,5,-50370 FITEM,5,-50374 FITEM,5,-50381 FITEM,5,-50385 FITEM,5,-50392 FITEM,5,-50403 FITEM,5,-50407 FITEM,5,-50414 FITEM,5,-50418 FITEM,5,-50425 FITEM,5,-50425 FITEM,5,-50429 FITEM,5,-50447 FITEM,5,-50451 FITEM,5,-50469 FITEM,5,-50484 FITEM,5,-50484 FITEM,5,-50491 FITEM,5,-50491 FITEM,5,-50495 FITEM,5,-50495 FITEM,5,-50502 FITEM,5,-50506 FITEM,5,-50513
FITEM,5,50363 FITEM,5,-50370 FITEM,5,-50374 FITEM,5,-50381 FITEM,5,-50385 FITEM,5,-50392 FITEM,5,-50403 FITEM,5,-50407 FITEM,5,-50414 FITEM,5,-50418 FITEM,5,-50425 FITEM,5,-50425 FITEM,5,-50429 FITEM,5,-50447 FITEM,5,-50451 FITEM,5,-50469 FITEM,5,-50484 FITEM,5,-50484 FITEM,5,-50491 FITEM,5,-50491 FITEM,5,-50495 FITEM,5,-50495 FITEM,5,-50502 FITEM,5,-50506 FITEM,5,-50513
FITEM,5,50363 FITEM,5,-50370 FITEM,5,-50374 FITEM,5,-50381 FITEM,5,-50385 FITEM,5,-50392 FITEM,5,-50403 FITEM,5,-50407 FITEM,5,-50414 FITEM,5,-50418 FITEM,5,-50425 FITEM,5,-50425 FITEM,5,-50440 FITEM,5,-50447 FITEM,5,-50451 FITEM,5,-50469 FITEM,5,-50480 FITEM,5,-50480 FITEM,5,-50480 FITEM,5,-50480 FITEM,5,-50480 FITEM,5,-50491 FITEM,5,-50491 FITEM,5,-50502 FITEM,5,-50502 FITEM,5,-50513 FITEM,5,-50517
FITEM,5,50363 FITEM,5,-50370 FITEM,5,-50374 FITEM,5,-50381 FITEM,5,-50385 FITEM,5,-50392 FITEM,5,-50403 FITEM,5,-50407 FITEM,5,-50414 FITEM,5,-50418 FITEM,5,-50425 FITEM,5,-50429 FITEM,5,-50447 FITEM,5,-50451 FITEM,5,-50451 FITEM,5,-50469 FITEM,5,-50484 FITEM,5,-50484 FITEM,5,-50491 FITEM,5,-50491 FITEM,5,-50495 FITEM,5,-50502 FITEM,5,-50513 FITEM,5,-50517 FITEM,5,-50524
FITEM,5,50363 FITEM,5,-50370 FITEM,5,-50374 FITEM,5,-50381 FITEM,5,-50385 FITEM,5,-50392 FITEM,5,-50403 FITEM,5,-50407 FITEM,5,-50414 FITEM,5,-50418 FITEM,5,-50425 FITEM,5,-50429 FITEM,5,-50447 FITEM,5,-50451 FITEM,5,-50451 FITEM,5,-50469 FITEM,5,-50484 FITEM,5,-50484 FITEM,5,-50491 FITEM,5,-50491 FITEM,5,-50495 FITEM,5,-50502 FITEM,5,-50513 FITEM,5,-50517 FITEM,5,-50524
FITEM,5,50363 FITEM,5,-50370 FITEM,5,-50374 FITEM,5,-50381 FITEM,5,-50385 FITEM,5,-50392 FITEM,5,-50403 FITEM,5,-50407 FITEM,5,-50414 FITEM,5,-50418 FITEM,5,-50425 FITEM,5,-50425 FITEM,5,-50426 FITEM,5,-50447 FITEM,5,-50451 FITEM,5,-50458 FITEM,5,-50469 FITEM,5,-50480 FITEM,5,-50480 FITEM,5,-50480 FITEM,5,-50481 FITEM,5,-50491 FITEM,5,-50491 FITEM,5,-50502 FITEM,5,-50502 FITEM,5,-50513 FITEM,5,-50524 FITEM,5,-50524 FITEM,5,-50528
FITEM,5,50363 FITEM,5,-50370 FITEM,5,-50374 FITEM,5,-50381 FITEM,5,-50385 FITEM,5,-50392 FITEM,5,-50403 FITEM,5,-50407 FITEM,5,-50414 FITEM,5,-50418 FITEM,5,-50425 FITEM,5,-50429 FITEM,5,-50447 FITEM,5,-50451 FITEM,5,-50451 FITEM,5,-50469 FITEM,5,-50484 FITEM,5,-50484 FITEM,5,-50491 FITEM,5,-50491 FITEM,5,-50495 FITEM,5,-50502 FITEM,5,-50513 FITEM,5,-50517 FITEM,5,-50524

FITEM.5.50539 FITEM,5,-50546 FITEM,5,50550 FITEM,5,-50557 FITEM,5,50561 FITEM,5,-50568 FITEM,5,50572 FITEM,5,-50579 FITEM,5,50583 FITEM,5,-50590 FITEM,5,50594 FITEM,5,-50601 FITEM,5,50605 FITEM,5,-50612 FITEM, 5, 50616 FITEM,5,-50623 FITEM,5,50627 FITEM,5,-50634 FITEM,5,50638 FITEM,5,-50645 FITEM,5,50649 FITEM,5,-50656 FITEM,5,50660 FITEM,5,-50667 FITEM,5,50671 FITEM,5,-50678 FITEM,5,50682 FITEM,5,-50689 FITEM,5,50693 FITEM,5,-50700 FITEM,5,50704 FITEM,5,-50711 FITEM,5,50715 FITEM,5,-50722 FITEM,5,50726 FITEM, 5, -50733 FITEM,5,50737 FITEM,5,-50744 FITEM,5,50748 FITEM,5,-50755 FITEM, 5, 50759 FITEM,5,-50766 FITEM,5,50770 FITEM,5,-50777 FITEM,5,50781 FITEM,5,-50788 FITEM,5,50792 FITEM,5,-50799 FITEM,5,50803 FITEM,5,-50810 FITEM,5,50814 FITEM,5,-50821 FITEM,5,50825 FITEM,5,-50832 FITEM,5,50836 FITEM,5,-50843 FITEM,5,50847 FITEM,5,-50854 FITEM,5,50858 FITEM,5,-50865 FITEM, 5, 51113 FITEM,5,-51194 FITEM,5,51201 FITEM,5,-51282 FITEM,5,51289 FITEM,5,-51370

FITEM,5,51553
FITEM,5,-51634
FITEM,5,51641
FITEM,5,-51722
FITEM,5,51729
FITEM,5,-51810 FITEM,5,51822
FITEM,5,51822
FITEM,5,-51827
EITEM 5 51027
FITEIVI, 5, 51655
FITEM,5,51833 FITEM,5,-51838
FITEM,5,51844
FITEM,5,-51849
EITEM 5 51955
FITEM,5,51855
FITEM,5,-51860
FITEM,5,51866
FITEM,5,-51871
FITEM 5 51877
FITEM,5,51877 FITEM,5,-51882
FITEIVI, 5,-51002
FITEM,5,51888
FITEM,5,-51893
FITEM 5 51800
FITEM,5,-51904
FITEM,5,51910
FITEM,5,-51915
FITEM,5,51921
FITEM,5,-51926
LITEM 6 64020
FITEM,5,51932
FITEM,5,-51937 FITEM,5,51943
FITEM,5,51943
FITEM,5,-51948
EITEM 5 51054
FITEM,5,51954
FITEM,5,-51959
FITEM,5,51965
FITEM,5,-51970
FITEM 5 51976
FITEM,5,51976
FITEM,5,51976 FITEM,5,-51981
FITEM,5,51976 FITEM,5,-51981 FITEM,5,51987
FITEM,5,51976 FITEM,5,-51981 FITEM,5,51987
FITEM,5,51976 FITEM,5,-51981 FITEM,5,51987 FITEM,5,-51992
FITEM,5,51976 FITEM,5,-51981 FITEM,5,51987 FITEM,5,-51992
FITEM,5,51976 FITEM,5,-51981 FITEM,5,51987 FITEM,5,-51992 FITEM,5,51998 FITEM,5,-52003
FITEM,5,51976 FITEM,5,-51981 FITEM,5,51987 FITEM,5,-51992 FITEM,5,51998 FITEM,5,-52003 FITEM,5,52009
FITEM,5,51976 FITEM,5,-51981 FITEM,5,51987 FITEM,5,-51992 FITEM,5,51998 FITEM,5,-52003 FITEM,5,52009 FITEM,5,-52014
FITEM,5,51976 FITEM,5,-51981 FITEM,5,51987 FITEM,5,-51992 FITEM,5,51998 FITEM,5,-52003 FITEM,5,-52009 FITEM,5,-52014 FITEM,5,-52014
FITEM,5,51976 FITEM,5,-51981 FITEM,5,51987 FITEM,5,-51992 FITEM,5,51998 FITEM,5,-52003 FITEM,5,-52009 FITEM,5,-52014 FITEM,5,-52014
FITEM,5,51976 FITEM,5,-51981 FITEM,5,51987 FITEM,5,-51992 FITEM,5,51998 FITEM,5,-52003 FITEM,5,52009 FITEM,5,-52014 FITEM,5,52020 FITEM,5,-52025
FITEM,5,51976 FITEM,5,-51981 FITEM,5,51987 FITEM,5,-51992 FITEM,5,51998 FITEM,5,-52003 FITEM,5,52009 FITEM,5,-52014 FITEM,5,52020 FITEM,5,-52025 FITEM,5,52031
FITEM,5,51976 FITEM,5,-51981 FITEM,5,51987 FITEM,5,-51992 FITEM,5,51998 FITEM,5,-52003 FITEM,5,-52009 FITEM,5,-52014 FITEM,5,52020 FITEM,5,-52031 FITEM,5,-52036
FITEM,5,51976 FITEM,5,-51981 FITEM,5,51987 FITEM,5,-51992 FITEM,5,51998 FITEM,5,-52003 FITEM,5,52009 FITEM,5,52020 FITEM,5,52025 FITEM,5,52031 FITEM,5,52036 FITEM,5,52042
FITEM,5,51976 FITEM,5,-51981 FITEM,5,51987 FITEM,5,-51992 FITEM,5,51998 FITEM,5,-52003 FITEM,5,52009 FITEM,5,52020 FITEM,5,52025 FITEM,5,52031 FITEM,5,52036 FITEM,5,52042
FITEM,5,51976 FITEM,5,-51981 FITEM,5,51987 FITEM,5,-51992 FITEM,5,51998 FITEM,5,-52003 FITEM,5,52009 FITEM,5,52020 FITEM,5,52025 FITEM,5,52031 FITEM,5,52031 FITEM,5,52042 FITEM,5,52047
FITEM,5,51976 FITEM,5,-51981 FITEM,5,51987 FITEM,5,-51992 FITEM,5,51998 FITEM,5,-52003 FITEM,5,-52009 FITEM,5,-52009 FITEM,5,-52031 FITEM,5,-52036 FITEM,5,-52042 FITEM,5,-52047 FITEM,5,-52053
FITEM,5,51976 FITEM,5,-51981 FITEM,5,51987 FITEM,5,-51992 FITEM,5,51998 FITEM,5,-52003 FITEM,5,-52009 FITEM,5,-52009 FITEM,5,-52031 FITEM,5,-52036 FITEM,5,-52042 FITEM,5,-52047 FITEM,5,-52053
FITEM,5,51976 FITEM,5,-51981 FITEM,5,-51987 FITEM,5,-51992 FITEM,5,-52003 FITEM,5,-52003 FITEM,5,-52014 FITEM,5,-52030 FITEM,5,-52031 FITEM,5,-52036 FITEM,5,-52047 FITEM,5,-52053 FITEM,5,-52058 FITEM,5,-52058 FITEM,5,-52064
FITEM,5,51976 FITEM,5,-51981 FITEM,5,-51987 FITEM,5,-51992 FITEM,5,-52003 FITEM,5,-52003 FITEM,5,-52014 FITEM,5,-52030 FITEM,5,-52031 FITEM,5,-52036 FITEM,5,-52047 FITEM,5,-52053 FITEM,5,-52058 FITEM,5,-52058 FITEM,5,-52064
FITEM,5,51976 FITEM,5,-51981 FITEM,5,-51987 FITEM,5,-51992 FITEM,5,-52003 FITEM,5,-52003 FITEM,5,-52004 FITEM,5,-52031 FITEM,5,-52036 FITEM,5,-52047 FITEM,5,-52047 FITEM,5,-52053 FITEM,5,-52058 FITEM,5,-52064 FITEM,5,-52069
FITEM,5,51976 FITEM,5,-51981 FITEM,5,-51987 FITEM,5,-51992 FITEM,5,-52003 FITEM,5,-52003 FITEM,5,-52014 FITEM,5,-52025 FITEM,5,-52031 FITEM,5,-52036 FITEM,5,-52047 FITEM,5,-52047 FITEM,5,-52053 FITEM,5,-52058 FITEM,5,-52064 FITEM,5,-52069 FITEM,5,-52075
FITEM,5,51976 FITEM,5,-51981 FITEM,5,-51987 FITEM,5,-51992 FITEM,5,-52003 FITEM,5,-52003 FITEM,5,-52014 FITEM,5,-52030 FITEM,5,-52030 FITEM,5,-52030 FITEM,5,-52047 FITEM,5,-52053 FITEM,5,-52053 FITEM,5,-52064 FITEM,5,-52069 FITEM,5,-52075 FITEM,5,-52080
FITEM,5,51976 FITEM,5,-51981 FITEM,5,-51987 FITEM,5,-51992 FITEM,5,-52003 FITEM,5,-52003 FITEM,5,-52014 FITEM,5,-52025 FITEM,5,-52030 FITEM,5,-52036 FITEM,5,-52047 FITEM,5,-52053 FITEM,5,-52058 FITEM,5,-52064 FITEM,5,-52069 FITEM,5,-52080 FITEM,5,-52080 FITEM,5,-52080 FITEM,5,-52080
FITEM,5,51976 FITEM,5,-51981 FITEM,5,-51987 FITEM,5,-51992 FITEM,5,-51992 FITEM,5,-52003 FITEM,5,-52003 FITEM,5,-52004 FITEM,5,-52031 FITEM,5,-52036 FITEM,5,-52047 FITEM,5,-52053 FITEM,5,-52058 FITEM,5,-52064 FITEM,5,-52069 FITEM,5,-52080 FITEM,5,-52080 FITEM,5,-52080 FITEM,5,-52091
FITEM,5,51976 FITEM,5,-51981 FITEM,5,-51987 FITEM,5,-51992 FITEM,5,-51992 FITEM,5,-52003 FITEM,5,-52003 FITEM,5,-52004 FITEM,5,-52031 FITEM,5,-52036 FITEM,5,-52047 FITEM,5,-52053 FITEM,5,-52058 FITEM,5,-52064 FITEM,5,-52069 FITEM,5,-52080 FITEM,5,-52080 FITEM,5,-52080 FITEM,5,-52091
FITEM,5,51976 FITEM,5,-51981 FITEM,5,-51987 FITEM,5,-51992 FITEM,5,-51992 FITEM,5,-52003 FITEM,5,-52003 FITEM,5,-52004 FITEM,5,-52031 FITEM,5,-52036 FITEM,5,-52047 FITEM,5,-52053 FITEM,5,-52058 FITEM,5,-52064 FITEM,5,-52069 FITEM,5,-52080 FITEM,5,-52080 FITEM,5,-52080 FITEM,5,-52091
FITEM,5,51976 FITEM,5,-51981 FITEM,5,-51987 FITEM,5,-51992 FITEM,5,-51992 FITEM,5,-52003 FITEM,5,-52003 FITEM,5,-52014 FITEM,5,-52025 FITEM,5,-52030 FITEM,5,-52030 FITEM,5,-52047 FITEM,5,-52047 FITEM,5,-52058 FITEM,5,-52064 FITEM,5,-52069 FITEM,5,-52080 FITEM,5,-52080 FITEM,5,-52091 FITEM,5,-52097 FITEM,5,-52102
FITEM,5,51976 FITEM,5,-51981 FITEM,5,-51987 FITEM,5,-51992 FITEM,5,-51992 FITEM,5,-52003 FITEM,5,-52003 FITEM,5,-52014 FITEM,5,-52025 FITEM,5,-52030 FITEM,5,-52030 FITEM,5,-52047 FITEM,5,-52047 FITEM,5,-52058 FITEM,5,-52064 FITEM,5,-52069 FITEM,5,-52080 FITEM,5,-52080 FITEM,5,-52091 FITEM,5,-52091 FITEM,5,-52097 FITEM,5,-52102 FITEM,5,-52108
FITEM,5,51976 FITEM,5,-51981 FITEM,5,-51987 FITEM,5,-51992 FITEM,5,-52003 FITEM,5,-52003 FITEM,5,-52014 FITEM,5,-52014 FITEM,5,-52025 FITEM,5,-52030 FITEM,5,-52031 FITEM,5,-52036 FITEM,5,-52047 FITEM,5,-52047 FITEM,5,-52058 FITEM,5,-52064 FITEM,5,-52069 FITEM,5,-52080 FITEM,5,-52080 FITEM,5,-52091 FITEM,5,-52097 FITEM,5,-52102 FITEM,5,-52108 FITEM,5,-52113
FITEM,5,51976 FITEM,5,-51981 FITEM,5,-51987 FITEM,5,-51992 FITEM,5,-52003 FITEM,5,-52003 FITEM,5,-52014 FITEM,5,-52025 FITEM,5,-52030 FITEM,5,-52030 FITEM,5,-52030 FITEM,5,-52053 FITEM,5,-52053 FITEM,5,-52064 FITEM,5,-52064 FITEM,5,-52080 FITEM,5,-52080 FITEM,5,-52080 FITEM,5,-52097 FITEM,5,-52097 FITEM,5,-52102 FITEM,5,-52103 FITEM,5,-52113 FITEM,5,-52113 FITEM,5,-52113 FITEM,5,-52113
FITEM,5,51976 FITEM,5,-51981 FITEM,5,-51987 FITEM,5,-51992 FITEM,5,-52003 FITEM,5,-52003 FITEM,5,-52014 FITEM,5,-52025 FITEM,5,-52030 FITEM,5,-52030 FITEM,5,-52030 FITEM,5,-52053 FITEM,5,-52053 FITEM,5,-52064 FITEM,5,-52064 FITEM,5,-52080 FITEM,5,-52080 FITEM,5,-52080 FITEM,5,-52097 FITEM,5,-52097 FITEM,5,-52102 FITEM,5,-52103 FITEM,5,-52113 FITEM,5,-52113 FITEM,5,-52113 FITEM,5,-52113
FITEM,5,51976 FITEM,5,-51981 FITEM,5,-51987 FITEM,5,-51992 FITEM,5,-51992 FITEM,5,-52003 FITEM,5,-52003 FITEM,5,-52014 FITEM,5,-52025 FITEM,5,-52030 FITEM,5,-52030 FITEM,5,-52030 FITEM,5,-52047 FITEM,5,-52053 FITEM,5,-52053 FITEM,5,-52064 FITEM,5,-52064 FITEM,5,-52069 FITEM,5,-52080 FITEM,5,-52080 FITEM,5,-52091 FITEM,5,-52097 FITEM,5,-52097 FITEM,5,-52102 FITEM,5,-52108 FITEM,5,-52113 FITEM,5,-52119 FITEM,5,-52124
FITEM,5,51976 FITEM,5,51981 FITEM,5,51987 FITEM,5,51992 FITEM,5,51998 FITEM,5,52003 FITEM,5,52009 FITEM,5,52004 FITEM,5,52025 FITEM,5,52031 FITEM,5,52031 FITEM,5,52036 FITEM,5,52042 FITEM,5,52047 FITEM,5,52053 FITEM,5,52064 FITEM,5,52064 FITEM,5,52064 FITEM,5,52075 FITEM,5,52080 FITEM,5,52097 FITEM,5,52097 FITEM,5,52102 FITEM,5,52108 FITEM,5,52119 FITEM,5,52130
FITEM,5,51976 FITEM,5,-51981 FITEM,5,-51987 FITEM,5,-51992 FITEM,5,-51992 FITEM,5,-52003 FITEM,5,-52003 FITEM,5,-52014 FITEM,5,-52025 FITEM,5,-52030 FITEM,5,-52031 FITEM,5,-52030 FITEM,5,-52047 FITEM,5,-52047 FITEM,5,-52047 FITEM,5,-52058 FITEM,5,-52058 FITEM,5,-52064 FITEM,5,-52064 FITEM,5,-52069 FITEM,5,-52069 FITEM,5,-52080 FITEM,5,-52091 FITEM,5,-52091 FITEM,5,-52102 FITEM,5,-52103 FITEM,5,-52113 FITEM,5,-52130 FITEM,5,-52130 FITEM,5,-52135
FITEM,5,51976 FITEM,5,-51981 FITEM,5,-51987 FITEM,5,-51992 FITEM,5,-51992 FITEM,5,-52003 FITEM,5,-52003 FITEM,5,-52014 FITEM,5,-52025 FITEM,5,-52030 FITEM,5,-52031 FITEM,5,-52037 FITEM,5,-52047 FITEM,5,-52047 FITEM,5,-52058 FITEM,5,-52058 FITEM,5,-52064 FITEM,5,-52064 FITEM,5,-52069 FITEM,5,-52069 FITEM,5,-52080 FITEM,5,-52080 FITEM,5,-52091 FITEM,5,-52091 FITEM,5,-52102 FITEM,5,-52102 FITEM,5,-52103 FITEM,5,-52113 FITEM,5,-52130 FITEM,5,-52135 FITEM,5,-52135 FITEM,5,-52135 FITEM,5,-52141
FITEM,5,51976 FITEM,5,-51981 FITEM,5,-51987 FITEM,5,-51992 FITEM,5,-51992 FITEM,5,-52003 FITEM,5,-52003 FITEM,5,-52014 FITEM,5,-52025 FITEM,5,-52030 FITEM,5,-52031 FITEM,5,-52030 FITEM,5,-52047 FITEM,5,-52047 FITEM,5,-52047 FITEM,5,-52058 FITEM,5,-52058 FITEM,5,-52064 FITEM,5,-52064 FITEM,5,-52069 FITEM,5,-52069 FITEM,5,-52080 FITEM,5,-52091 FITEM,5,-52091 FITEM,5,-52102 FITEM,5,-52103 FITEM,5,-52113 FITEM,5,-52130 FITEM,5,-52130 FITEM,5,-52135

FITEM,5,52152 FITEM, 5, -52157 FITEM, 5, 52163 FITEM,5,-52168 FITEM,5,52174 FITEM,5,-52179 FITEM,5,52185 FITEM,5,-52190 FITEM,5,52196 FITEM,5,-52201 FITEM, 5, 52207 FITEM,5,-52212 FITEM,5,52218 FITEM,5,-52223 FITEM, 5, 52229 FITEM,5,-52234 FITEM,5,52240 FITEM,5,-52245 FITEM,5,52251 FITEM,5,-52256 FITEM,5,52262 FITEM,5,-52267 FITEM,5,52273 FITEM,5,-52278 FITEM,5,52284 FITEM,5,-52289 FITEM,5,52295 FITEM,5,-52300 FITEM,5,52306 FITEM,5,-52311 FITEM,5,52317 FITEM,5,-52322 FITEM,5,52328 FITEM,5,-52333 FITEM,5,52339 FITEM,5,-52344 FITEM,5,52350 FITEM,5,-52355 FITEM,5,52361 FITEM,5,-52366 FITEM, 5, 52372 FITEM,5,-52377 FITEM,5,52383 FITEM,5,-52388 FITEM,5,52394 FITEM,5,-52399 FITEM,5,52405 FITEM,5,-52410 FITEM,5,52416 FITEM,5,-52421 FITEM,5,52427 FITEM,5,-52432 FITEM,5,52438 FITEM,5,-52443 FITEM, 5, 52449 FITEM,5,-52454 FITEM,5,52460 FITEM,5,-52465 FITEM,5,52471 FITEM,5,-52476 FITEM,5,52482 FITEM,5,-52487 FITEM,5,52493 FITEM,5,-52498 FITEM,5,52504 FITEM,5,-52509

FITEM,5,52515 FITEM,5,-52520
FITEM,5,-52520
TTEN,5,-52520
FITEM,5,52526
FITEM,5,-52531
FITEM,5,52537
FITEM,5,-52542 FITEM,5,52548
FITEM 5 52548
TTEN,5,52540
FITEM,5,-52553
FITEM.5.52559
FITEM,5,52559 FITEM,5,-52564
FITEIVI,5,-52504
FITEM,5,52570
FITEM,5,-52575
FITEM,5,52581
FITEM,5,-52586
FITEM,5,52592
FITEIVI,5,52592
FITEM,5,-52597
FITEM 5 52603
FITEM,5,52603 FITEM,5,-52608
FITEM,5,-52608
FITEM,5,52614
EITEM E E2640
FITEM,5,-52619 FITEM,5,52625
FITEM,5,-52630
FITEM,5,52636
FITEM,5,-52641
FITEM,5,52647
FITEM,5,-52652
FITEM,5,52658
FITEM 5 -52663
FITEM,5,-52663 FITEM,5,52669
FITEIM,5,52669
FITEM,5,-52674
FITEM,5,52680
FITEM.552685
FITEM,5,-52685
FITEM,5,52691
FITEM,5,-52696
FITEM,5,52702
FITEM,5,-52707
FITEM,5,52713
FITEM,5,-52718
FITEM,5,53054
FITEM,5,53054 FITEM.553135
FITEM,5,53054 FITEM,5,-53135 FITEM 5 53142
FITEM,5,53054 FITEM,5,-53135 FITEM 5 53142
FITEM,5,53054 FITEM,5,-53135 FITEM,5,53142 FITEM,5,-53223
FITEM,5,53054 FITEM,5,-53135 FITEM,5,53142 FITEM,5,-53223 FITEM 5 53494
FITEM,5,53054 FITEM,5,-53135 FITEM,5,53142 FITEM,5,-53223 FITEM 5 53494
FITEM,5,53054 FITEM,5,-53135 FITEM,5,53142 FITEM,5,-53223 FITEM,5,53494 FITEM,5,-53575
FITEM,5,53054 FITEM,5,-53135 FITEM,5,53142 FITEM,5,-53223 FITEM,5,53494 FITEM,5,-53575 FITEM,5,53582
FITEM,5,53054 FITEM,5,-53135 FITEM,5,53142 FITEM,5,-53223 FITEM,5,53494 FITEM,5,-53575 FITEM,5,53582 FITEM,5,-53663
FITEM,5,53054 FITEM,5,-53135 FITEM,5,53142 FITEM,5,-53223 FITEM,5,53494 FITEM,5,-53575
FITEM,5,53054 FITEM,5,-53135 FITEM,5,53142 FITEM,5,-53223 FITEM,5,53494 FITEM,5,-53575 FITEM,5,53582 FITEM,5,-53663 FITEM,5,53677
FITEM,5,53054 FITEM,5,-53135 FITEM,5,53142 FITEM,5,-53223 FITEM,5,53494 FITEM,5,-53575 FITEM,5,53582 FITEM,5,-53663 FITEM,5,53677 FITEM,5,-53680
FITEM,5,53054 FITEM,5,-53135 FITEM,5,53142 FITEM,5,-53223 FITEM,5,53494 FITEM,5,-53575 FITEM,5,53582 FITEM,5,-53663 FITEM,5,53677 FITEM,5,-53680 FITEM,5,53688
FITEM,5,53054 FITEM,5,-53135 FITEM,5,53142 FITEM,5,-53223 FITEM,5,53494 FITEM,5,-53575 FITEM,5,53582 FITEM,5,-53663 FITEM,5,53677 FITEM,5,-53680 FITEM,5,53688
FITEM,5,53054 FITEM,5,-53135 FITEM,5,53142 FITEM,5,-53223 FITEM,5,53494 FITEM,5,-53575 FITEM,5,53582 FITEM,5,-53663 FITEM,5,53677 FITEM,5,-53680 FITEM,5,53688
FITEM,5,53054 FITEM,5,-53135 FITEM,5,53142 FITEM,5,-53223 FITEM,5,53494 FITEM,5,-53575 FITEM,5,53582 FITEM,5,-53663 FITEM,5,-53680 FITEM,5,-53688 FITEM,5,-53691 FITEM,5,53699
FITEM,5,53054 FITEM,5,-53135 FITEM,5,53142 FITEM,5,53223 FITEM,5,53494 FITEM,5,53575 FITEM,5,53582 FITEM,5,53663 FITEM,5,53680 FITEM,5,53688 FITEM,5,53691 FITEM,5,53699 FITEM,5,53702
FITEM,5,53054 FITEM,5,-53135 FITEM,5,53142 FITEM,5,53223 FITEM,5,53494 FITEM,5,53575 FITEM,5,53582 FITEM,5,53663 FITEM,5,53680 FITEM,5,53688 FITEM,5,53691 FITEM,5,53699 FITEM,5,53702
FITEM,5,53054 FITEM,5,-53135 FITEM,5,53142 FITEM,5,53223 FITEM,5,53494 FITEM,5,53575 FITEM,5,53582 FITEM,5,53663 FITEM,5,53688 FITEM,5,53688 FITEM,5,53699 FITEM,5,53702 FITEM,5,53710 FITEM,5,53713
FITEM,5,53054 FITEM,5,-53135 FITEM,5,53142 FITEM,5,53223 FITEM,5,53494 FITEM,5,53575 FITEM,5,53582 FITEM,5,53663 FITEM,5,53688 FITEM,5,53688 FITEM,5,53699 FITEM,5,53702 FITEM,5,53710 FITEM,5,53713
FITEM,5,53054 FITEM,5,-53135 FITEM,5,53142 FITEM,5,53223 FITEM,5,53494 FITEM,5,53575 FITEM,5,53582 FITEM,5,53683 FITEM,5,53688 FITEM,5,53691 FITEM,5,53699 FITEM,5,53702 FITEM,5,53710 FITEM,5,53713 FITEM,5,53721
FITEM,5,53054 FITEM,5,53135 FITEM,5,53142 FITEM,5,53223 FITEM,5,53494 FITEM,5,53575 FITEM,5,53582 FITEM,5,53683 FITEM,5,53688 FITEM,5,53688 FITEM,5,53699 FITEM,5,53702 FITEM,5,53710 FITEM,5,53713 FITEM,5,53721 FITEM,5,53724
FITEM,5,53054 FITEM,5,53135 FITEM,5,53142 FITEM,5,53223 FITEM,5,53494 FITEM,5,53575 FITEM,5,53582 FITEM,5,53683 FITEM,5,53688 FITEM,5,53688 FITEM,5,53699 FITEM,5,53702 FITEM,5,53710 FITEM,5,53713 FITEM,5,53721 FITEM,5,53724
FITEM,5,53054 FITEM,5,53135 FITEM,5,53142 FITEM,5,53223 FITEM,5,53494 FITEM,5,53575 FITEM,5,53582 FITEM,5,53683 FITEM,5,53688 FITEM,5,53688 FITEM,5,53699 FITEM,5,53702 FITEM,5,53710 FITEM,5,53713 FITEM,5,53721 FITEM,5,53724
FITEM,5,53054 FITEM,5,53135 FITEM,5,53142 FITEM,5,53223 FITEM,5,53494 FITEM,5,53575 FITEM,5,53582 FITEM,5,53663 FITEM,5,53688 FITEM,5,53688 FITEM,5,53699 FITEM,5,53702 FITEM,5,53710 FITEM,5,53710 FITEM,5,53721 FITEM,5,53724 FITEM,5,53732 FITEM,5,53732 FITEM,5,53735
FITEM,5,53054 FITEM,5,53135 FITEM,5,53142 FITEM,5,53223 FITEM,5,53494 FITEM,5,53575 FITEM,5,53575 FITEM,5,53663 FITEM,5,53688 FITEM,5,53688 FITEM,5,53699 FITEM,5,53702 FITEM,5,53710 FITEM,5,53710 FITEM,5,53721 FITEM,5,53724 FITEM,5,53724 FITEM,5,53735 FITEM,5,53743
FITEM,5,53054 FITEM,5,53135 FITEM,5,53142 FITEM,5,53223 FITEM,5,53494 FITEM,5,53575 FITEM,5,53575 FITEM,5,53663 FITEM,5,53688 FITEM,5,53688 FITEM,5,53699 FITEM,5,53702 FITEM,5,53710 FITEM,5,53710 FITEM,5,53721 FITEM,5,53724 FITEM,5,53724 FITEM,5,53735 FITEM,5,53743
FITEM,5,53054 FITEM,5,53135 FITEM,5,53142 FITEM,5,53142 FITEM,5,53223 FITEM,5,53575 FITEM,5,53582 FITEM,5,53683 FITEM,5,53688 FITEM,5,53688 FITEM,5,53699 FITEM,5,53702 FITEM,5,53710 FITEM,5,53710 FITEM,5,53710 FITEM,5,53721 FITEM,5,53721 FITEM,5,53723 FITEM,5,53732 FITEM,5,53743 FITEM,5,53743 FITEM,5,53746 FITEM,5,53746
FITEM,5,53054 FITEM,5,53135 FITEM,5,53142 FITEM,5,53142 FITEM,5,53223 FITEM,5,53575 FITEM,5,53582 FITEM,5,53683 FITEM,5,53688 FITEM,5,53688 FITEM,5,53699 FITEM,5,53702 FITEM,5,53710 FITEM,5,53710 FITEM,5,53710 FITEM,5,53721 FITEM,5,53721 FITEM,5,53723 FITEM,5,53732 FITEM,5,53743 FITEM,5,53743 FITEM,5,53746 FITEM,5,53746
FITEM,5,53054 FITEM,5,53135 FITEM,5,53142 FITEM,5,53142 FITEM,5,53223 FITEM,5,53575 FITEM,5,53582 FITEM,5,53683 FITEM,5,53687 FITEM,5,53688 FITEM,5,53688 FITEM,5,53699 FITEM,5,53702 FITEM,5,53710 FITEM,5,53710 FITEM,5,53713 FITEM,5,53721 FITEM,5,53724 FITEM,5,53732 FITEM,5,53743 FITEM,5,53754 FITEM,5,53754 FITEM,5,53754
FITEM,5,53054 FITEM,5,53135 FITEM,5,53142 FITEM,5,53223 FITEM,5,53494 FITEM,5,53575 FITEM,5,53582 FITEM,5,53663 FITEM,5,53688 FITEM,5,53688 FITEM,5,53688 FITEM,5,53699 FITEM,5,53702 FITEM,5,53702 FITEM,5,53710 FITEM,5,53721 FITEM,5,53724 FITEM,5,53724 FITEM,5,53735 FITEM,5,53746 FITEM,5,53754 FITEM,5,53756
FITEM,5,53054 FITEM,5,53135 FITEM,5,53142 FITEM,5,53142 FITEM,5,53223 FITEM,5,53575 FITEM,5,53582 FITEM,5,53663 FITEM,5,53688 FITEM,5,53688 FITEM,5,53689 FITEM,5,53699 FITEM,5,53702 FITEM,5,53702 FITEM,5,53710 FITEM,5,53721 FITEM,5,53724 FITEM,5,53724 FITEM,5,53735 FITEM,5,53746 FITEM,5,53754 FITEM,5,53765 FITEM,5,53768
FITEM,5,53054 FITEM,5,53135 FITEM,5,53142 FITEM,5,53142 FITEM,5,53223 FITEM,5,53575 FITEM,5,53582 FITEM,5,53663 FITEM,5,53688 FITEM,5,53688 FITEM,5,53689 FITEM,5,53699 FITEM,5,53702 FITEM,5,53702 FITEM,5,53710 FITEM,5,53721 FITEM,5,53724 FITEM,5,53724 FITEM,5,53735 FITEM,5,53746 FITEM,5,53754 FITEM,5,53765 FITEM,5,53768
FITEM,5,53054 FITEM,5,53135 FITEM,5,53142 FITEM,5,53223 FITEM,5,53494 FITEM,5,53575 FITEM,5,53582 FITEM,5,53663 FITEM,5,53688 FITEM,5,53688 FITEM,5,53699 FITEM,5,53700 FITEM,5,53700 FITEM,5,53710 FITEM,5,53710 FITEM,5,53721 FITEM,5,53724 FITEM,5,53724 FITEM,5,53735 FITEM,5,53746 FITEM,5,53754 FITEM,5,53765 FITEM,5,53768 FITEM,5,53776
FITEM,5,53054 FITEM,5,53135 FITEM,5,53142 FITEM,5,53142 FITEM,5,53223 FITEM,5,53575 FITEM,5,53582 FITEM,5,53663 FITEM,5,53688 FITEM,5,53688 FITEM,5,53689 FITEM,5,53699 FITEM,5,53702 FITEM,5,53702 FITEM,5,53710 FITEM,5,53721 FITEM,5,53724 FITEM,5,53724 FITEM,5,53735 FITEM,5,53746 FITEM,5,53754 FITEM,5,53765 FITEM,5,53768

FITEM.5.53787 FITEM,5,-53790 FITEM, 5, 53798 FITEM,5,-53801 FITEM,5,53809 FITEM,5,-53812 FITEM,5,53820 FITEM,5,-53823 FITEM,5,53831 FITEM,5,-53834 FITEM,5,53842 FITEM,5,-53845 FITEM,5,53853 FITEM,5,-53856 FITEM,5,53864 FITEM,5,-53867 FITEM,5,53875 FITEM,5,-53878 FITEM,5,53886 FITEM,5,-53889 FITEM,5,53897 FITEM,5,-53900 FITEM, 5, 53908 FITEM,5,-53911 FITEM,5,53919 FITEM,5,-53922 FITEM,5,53930 FITEM,5,-53933 FITEM,5,53941 FITEM,5,-53944 FITEM,5,53952 FITEM,5,-53955 FITEM,5,53963 FITEM,5,-53966 FITEM,5,53974 FITEM,5,-53977 FITEM,5,53985 FITEM,5,-53988 FITEM,5,53996 FITEM, 5, -53999 FITEM,5,54007 FITEM,5,-54010 FITEM,5,54018 FITEM,5,-54021 FITEM,5,54029 FITEM,5,-54032 FITEM,5,54040 FITEM,5,-54043 FITEM,5,54051 FITEM,5,-54054 FITEM,5,54062 FITEM,5,-54065 FITEM,5,54073 FITEM,5,-54076 FITEM,5,54084 FITEM,5,-54087 FITEM,5,54095 FITEM,5,-54098 FITEM,5,54106 FITEM,5,-54109 FITEM,5,54117 FITEM,5,-54120 FITEM,5,54128 FITEM,5,-54131 FITEM,5,54139 FITEM,5,-54142

FITEM,5,54150
FITEM,5,-54153
FITEM,5,54161
FITEM,5,-54164
FITEM,5,54172
EITEM 5 5/175
FITEM,5,-54175 FITEM,5,54183
FITEM,5,54183
FITEM,5,-54186
FITEM 5.54194
FITEM,5,54194 FITEM,5,-54197
FITEM,5,54205
FITEM,5,-54208
FITEM,5,54216 FITEM,5,-54219
FITEM 5 -5/219
FITEM,5,54227
FITEIVI, 5, 54227
FITEM,5,-54230
FITEM,5,54238 FITEM,5,-54241
FITEM 5 -54241
FITEM,5,54249
FITEIVI, 5, 54249
FITEM,5,-54252
FITEM,5,-54252 FITEM,5,54260
FITEM,5,-54263
FITEM,5,54271
FITEM,5,-54274
FITEM,5,54282
FITEM,5,-54285
FITEM,5,54293
LITEN C C4000
FITEIVI,5,-54296
FITEM,5,-54296 FITEM,5,54304
FITEM,5,-54307
FITEM,5,54315
FITEM,5,-54318
FITEM,5,54326
FITEIVI,5,-54329
FITEM,5,-54329 FITEM,5,54337
FITEM,5,54337
FITEM,5,54337 FITEM,5,-54340
FITEM,5,54337 FITEM,5,-54340 FITEM,5,54348
FITEM,5,54337 FITEM,5,-54340 FITEM,5,54348 FITEM,5,-54351
FITEM,5,54337 FITEM,5,-54340 FITEM,5,54348 FITEM,5,-54351
FITEM,5,54337 FITEM,5,-54340 FITEM,5,54348 FITEM,5,-54351
FITEM,5,54337 FITEM,5,-54340 FITEM,5,54348 FITEM,5,-54351 FITEM,5,54359 FITEM,5,-54362
FITEM,5,54337 FITEM,5,-54340 FITEM,5,54348 FITEM,5,-54351 FITEM,5,54359 FITEM,5,-54362 FITEM,5,54370
FITEM,5,54337 FITEM,5,-54340 FITEM,5,54348 FITEM,5,-54351 FITEM,5,54359 FITEM,5,-54362 FITEM,5,54370 FITEM,5,-54373
FITEM,5,54337 FITEM,5,-54340 FITEM,5,54348 FITEM,5,-54351 FITEM,5,54359 FITEM,5,-54362 FITEM,5,54370 FITEM,5,-54373 FITEM,5,54381
FITEM,5,54337 FITEM,5,-54340 FITEM,5,54348 FITEM,5,-54351 FITEM,5,54359 FITEM,5,-54362 FITEM,5,54370 FITEM,5,-54373 FITEM,5,54381
FITEM,5,54337 FITEM,5,-54340 FITEM,5,54348 FITEM,5,-54351 FITEM,5,54359 FITEM,5,-54362 FITEM,5,54370 FITEM,5,-54373 FITEM,5,54381 FITEM,5,-54384
FITEM,5,54337 FITEM,5,-54340 FITEM,5,54348 FITEM,5,-54351 FITEM,5,54359 FITEM,5,-54362 FITEM,5,54370 FITEM,5,-54373 FITEM,5,54381 FITEM,5,-54384 FITEM,5,54392
FITEM,5,54337 FITEM,5,-54340 FITEM,5,54348 FITEM,5,-54351 FITEM,5,54359 FITEM,5,-54362 FITEM,5,54370 FITEM,5,54370 FITEM,5,54381 FITEM,5,54384 FITEM,5,54392 FITEM,5,-54395
FITEM,5,54337 FITEM,5,-54340 FITEM,5,54348 FITEM,5,-54351 FITEM,5,54359 FITEM,5,54362 FITEM,5,54370 FITEM,5,54373 FITEM,5,54381 FITEM,5,54384 FITEM,5,54392 FITEM,5,54403
FITEM,5,54337 FITEM,5,-54340 FITEM,5,54348 FITEM,5,-54351 FITEM,5,54359 FITEM,5,54362 FITEM,5,54370 FITEM,5,54373 FITEM,5,54381 FITEM,5,54384 FITEM,5,54392 FITEM,5,54403
FITEM,5,54337 FITEM,5,-54340 FITEM,5,54348 FITEM,5,-54351 FITEM,5,54359 FITEM,5,-54362 FITEM,5,54370 FITEM,5,54370 FITEM,5,54381 FITEM,5,54384 FITEM,5,54392 FITEM,5,54403 FITEM,5,-54406
FITEM,5,54337 FITEM,5,-54340 FITEM,5,54348 FITEM,5,-54351 FITEM,5,54359 FITEM,5,-54362 FITEM,5,54370 FITEM,5,54370 FITEM,5,54381 FITEM,5,54384 FITEM,5,54392 FITEM,5,54403 FITEM,5,54406 FITEM,5,54414
FITEM,5,54337 FITEM,5,-54340 FITEM,5,54348 FITEM,5,-54351 FITEM,5,54359 FITEM,5,-54362 FITEM,5,54370 FITEM,5,54370 FITEM,5,54381 FITEM,5,54384 FITEM,5,54392 FITEM,5,54403 FITEM,5,54406 FITEM,5,54414
FITEM,5,54337 FITEM,5,-54340 FITEM,5,-54351 FITEM,5,-54359 FITEM,5,-54350 FITEM,5,-54370 FITEM,5,-54373 FITEM,5,-54384 FITEM,5,-54395 FITEM,5,-54495 FITEM,5,-54406 FITEM,5,-54417 FITEM,5,-54417 FITEM,5,-54425
FITEM,5,54337 FITEM,5,-54340 FITEM,5,-54351 FITEM,5,-54359 FITEM,5,-54350 FITEM,5,-54370 FITEM,5,-54373 FITEM,5,-54384 FITEM,5,-54395 FITEM,5,-54495 FITEM,5,-54406 FITEM,5,-54417 FITEM,5,-54417 FITEM,5,-54425
FITEM,5,54337 FITEM,5,-54340 FITEM,5,-54348 FITEM,5,-54351 FITEM,5,-54359 FITEM,5,-54362 FITEM,5,-54370 FITEM,5,-54373 FITEM,5,-54384 FITEM,5,-54395 FITEM,5,-54406 FITEM,5,-54406 FITEM,5,-54417 FITEM,5,-54425 FITEM,5,-54428
FITEM,5,54337 FITEM,5,-54340 FITEM,5,-54348 FITEM,5,-54351 FITEM,5,-54359 FITEM,5,-54362 FITEM,5,-54370 FITEM,5,-54370 FITEM,5,-54384 FITEM,5,-54384 FITEM,5,-54395 FITEM,5,-54406 FITEM,5,-54406 FITEM,5,-54417 FITEM,5,-54428 FITEM,5,-54428 FITEM,5,-54436
FITEM,5,54337 FITEM,5,-54340 FITEM,5,-54348 FITEM,5,-54351 FITEM,5,-54359 FITEM,5,-54362 FITEM,5,-54370 FITEM,5,-54373 FITEM,5,-54384 FITEM,5,-54395 FITEM,5,-54403 FITEM,5,-54406 FITEM,5,-54406 FITEM,5,-54417 FITEM,5,-54417 FITEM,5,-54428 FITEM,5,-54436 FITEM,5,-54439
FITEM,5,54337 FITEM,5,-54340 FITEM,5,-54348 FITEM,5,-54351 FITEM,5,-54359 FITEM,5,-54362 FITEM,5,-54370 FITEM,5,-54370 FITEM,5,-54384 FITEM,5,-54395 FITEM,5,-54406 FITEM,5,-54406 FITEM,5,-54417 FITEM,5,-54417 FITEM,5,-54428 FITEM,5,-54439 FITEM,5,-54439 FITEM,5,-54439 FITEM,5,-54439 FITEM,5,-54439 FITEM,5,-54439 FITEM,5,-54439
FITEM,5,54337 FITEM,5,-54340 FITEM,5,-54348 FITEM,5,-54351 FITEM,5,-54359 FITEM,5,-54362 FITEM,5,-54370 FITEM,5,-54373 FITEM,5,-54384 FITEM,5,-54395 FITEM,5,-54403 FITEM,5,-54406 FITEM,5,-54406 FITEM,5,-54417 FITEM,5,-54428 FITEM,5,-54428 FITEM,5,-54439 FITEM,5,-54439 FITEM,5,-54439 FITEM,5,-54439 FITEM,5,-54439 FITEM,5,-54439 FITEM,5,-54450
FITEM,5,54337 FITEM,5,-54340 FITEM,5,-54348 FITEM,5,-54351 FITEM,5,-54359 FITEM,5,-54362 FITEM,5,-54370 FITEM,5,-54373 FITEM,5,-54384 FITEM,5,-54395 FITEM,5,-54403 FITEM,5,-54406 FITEM,5,-54406 FITEM,5,-54417 FITEM,5,-54428 FITEM,5,-54428 FITEM,5,-54439 FITEM,5,-54439 FITEM,5,-54439 FITEM,5,-54439 FITEM,5,-54439 FITEM,5,-54439 FITEM,5,-54450
FITEM,5,54337 FITEM,5,-54340 FITEM,5,-54348 FITEM,5,-54351 FITEM,5,-54359 FITEM,5,-54362 FITEM,5,-54370 FITEM,5,-54370 FITEM,5,-54384 FITEM,5,-54384 FITEM,5,-54395 FITEM,5,-54406 FITEM,5,-54406 FITEM,5,-54417 FITEM,5,-54428 FITEM,5,-54428 FITEM,5,-54439 FITEM,5,-54439 FITEM,5,-54430 FITEM,5,-54450 FITEM,5,-54450 FITEM,5,-54458
FITEM,5,54337 FITEM,5,-54340 FITEM,5,-54348 FITEM,5,-54351 FITEM,5,-54359 FITEM,5,-54362 FITEM,5,-54370 FITEM,5,-54370 FITEM,5,-54384 FITEM,5,-54395 FITEM,5,-54403 FITEM,5,-54406 FITEM,5,-54406 FITEM,5,-54417 FITEM,5,-54428 FITEM,5,-54428 FITEM,5,-54439 FITEM,5,-54439 FITEM,5,-54430 FITEM,5,-54450 FITEM,5,-54450 FITEM,5,-54451
FITEM,5,54337 FITEM,5,-54340 FITEM,5,-54348 FITEM,5,-54351 FITEM,5,-54359 FITEM,5,-54362 FITEM,5,-54370 FITEM,5,-54373 FITEM,5,-54384 FITEM,5,-54395 FITEM,5,-54403 FITEM,5,-54406 FITEM,5,-54417 FITEM,5,-54425 FITEM,5,-54428 FITEM,5,-54428 FITEM,5,-54439 FITEM,5,-54450 FITEM,5,-54461 FITEM,5,-54461 FITEM,5,-54469
FITEM,5,54337 FITEM,5,-54340 FITEM,5,-54348 FITEM,5,-54351 FITEM,5,-54359 FITEM,5,-54362 FITEM,5,-54370 FITEM,5,-54373 FITEM,5,-54384 FITEM,5,-54395 FITEM,5,-54403 FITEM,5,-54406 FITEM,5,-54406 FITEM,5,-54417 FITEM,5,-54428 FITEM,5,-54439 FITEM,5,-54439 FITEM,5,-54450 FITEM,5,-54450 FITEM,5,-54461 FITEM,5,-54461 FITEM,5,-54472
FITEM,5,54337 FITEM,5,-54340 FITEM,5,-54348 FITEM,5,-54351 FITEM,5,-54359 FITEM,5,-54362 FITEM,5,-54370 FITEM,5,-54373 FITEM,5,-54384 FITEM,5,-54395 FITEM,5,-54395 FITEM,5,-54403 FITEM,5,-54403 FITEM,5,-54417 FITEM,5,-54428 FITEM,5,-54428 FITEM,5,-54436 FITEM,5,-54458 FITEM,5,-54458 FITEM,5,-54469 FITEM,5,-54472 FITEM,5,-54472 FITEM,5,-54472 FITEM,5,-54472 FITEM,5,-54472
FITEM,5,54337 FITEM,5,-54340 FITEM,5,-54348 FITEM,5,-54351 FITEM,5,-54359 FITEM,5,-54362 FITEM,5,-54370 FITEM,5,-54373 FITEM,5,-54384 FITEM,5,-54395 FITEM,5,-54395 FITEM,5,-54403 FITEM,5,-54403 FITEM,5,-54403 FITEM,5,-54417 FITEM,5,-54428 FITEM,5,-54428 FITEM,5,-54439 FITEM,5,-54450 FITEM,5,-54450 FITEM,5,-54461 FITEM,5,-54469 FITEM,5,-54469 FITEM,5,-54472 FITEM,5,-54480 FITEM,5,-54480
FITEM,5,54337 FITEM,5,-54340 FITEM,5,-54348 FITEM,5,-54351 FITEM,5,-54359 FITEM,5,-54362 FITEM,5,-54370 FITEM,5,-54373 FITEM,5,-54384 FITEM,5,-54395 FITEM,5,-54395 FITEM,5,-54403 FITEM,5,-54403 FITEM,5,-54403 FITEM,5,-54417 FITEM,5,-54428 FITEM,5,-54428 FITEM,5,-54439 FITEM,5,-54450 FITEM,5,-54450 FITEM,5,-54461 FITEM,5,-54469 FITEM,5,-54469 FITEM,5,-54472 FITEM,5,-54480 FITEM,5,-54480
FITEM,5,54337 FITEM,5,54340 FITEM,5,54348 FITEM,5,54359 FITEM,5,54359 FITEM,5,54370 FITEM,5,54370 FITEM,5,54373 FITEM,5,54384 FITEM,5,54392 FITEM,5,54392 FITEM,5,54403 FITEM,5,54403 FITEM,5,54406 FITEM,5,54417 FITEM,5,54425 FITEM,5,54425 FITEM,5,54428 FITEM,5,54430 FITEM,5,54450 FITEM,5,54450 FITEM,5,54461 FITEM,5,54469 FITEM,5,54480 FITEM,5,54480 FITEM,5,54480 FITEM,5,54481
FITEM,5,54337 FITEM,5,54340 FITEM,5,54348 FITEM,5,54359 FITEM,5,54350 FITEM,5,54370 FITEM,5,54370 FITEM,5,54373 FITEM,5,54384 FITEM,5,54392 FITEM,5,54392 FITEM,5,54403 FITEM,5,54403 FITEM,5,54406 FITEM,5,54406 FITEM,5,54425 FITEM,5,54425 FITEM,5,54428 FITEM,5,54430 FITEM,5,54450 FITEM,5,54450 FITEM,5,54461 FITEM,5,54461 FITEM,5,54469 FITEM,5,54480 FITEM,5,54491 FITEM,5,54494
FITEM,5,54337 FITEM,5,54340 FITEM,5,54348 FITEM,5,54359 FITEM,5,54350 FITEM,5,54370 FITEM,5,54370 FITEM,5,54373 FITEM,5,54384 FITEM,5,54392 FITEM,5,54392 FITEM,5,54403 FITEM,5,54403 FITEM,5,54406 FITEM,5,54406 FITEM,5,54417 FITEM,5,54425 FITEM,5,54425 FITEM,5,54430 FITEM,5,54430 FITEM,5,54450 FITEM,5,54450 FITEM,5,54461 FITEM,5,54469 FITEM,5,54469 FITEM,5,54480 FITEM,5,54491 FITEM,5,54494 FITEM,5,54494 FITEM,5,54494 FITEM,5,54494 FITEM,5,54492
FITEM,5,54337 FITEM,5,54340 FITEM,5,54348 FITEM,5,54359 FITEM,5,54350 FITEM,5,54370 FITEM,5,54370 FITEM,5,54373 FITEM,5,54384 FITEM,5,54392 FITEM,5,54392 FITEM,5,54403 FITEM,5,54403 FITEM,5,54406 FITEM,5,54406 FITEM,5,54425 FITEM,5,54425 FITEM,5,54428 FITEM,5,54430 FITEM,5,54450 FITEM,5,54450 FITEM,5,54461 FITEM,5,54461 FITEM,5,54469 FITEM,5,54480 FITEM,5,54491 FITEM,5,54494

FITEM.5.54513 FITEM,5,-54516 FITEM,5,54524 FITEM,5,-54527 FITEM,5,54535 FITEM,5,-54538 FITEM,5,54546 FITEM,5,-54549 FITEM,5,54557 FITEM,5,-54560 FITEM, 5, 54568 FITEM,5,-54571 FITEM,5,54995 FITEM,5,-55076 FITEM,5,55435 FITEM,5,-55516 FITEM,5,55532 FITEM,5,-55533 FITEM,5,55543 FITEM,5,-55544 FITEM,5,55554 FITEM,5,-55555 FITEM, 5, 55565 FITEM,5,-55566 FITEM,5,55576 FITEM,5,-55577 FITEM,5,55587 FITEM,5,-55588 FITEM,5,55598 FITEM,5,-55599 FITEM,5,55609 FITEM,5,-55610 FITEM,5,55620 FITEM,5,-55621 FITEM,5,55631 FITEM,5,-55632 FITEM,5,55642 FITEM,5,-55643 FITEM,5,55653 FITEM,5,-55654 FITEM,5,55664 FITEM,5,-55665 FITEM,5,55675 FITEM,5,-55676 FITEM,5,55686 FITEM,5,-55687 FITEM,5,55697 FITEM,5,-55698 FITEM,5,55708 FITEM,5,-55709 FITEM,5,55719 FITEM,5,-55720 FITEM,5,55730 FITEM,5,-55731 FITEM,5,55741 FITEM,5,-55742 FITEM,5,55752 FITEM,5,-55753 FITEM,5,55763 FITEM,5,-55764 FITEM,5,55774 FITEM,5,-55775 FITEM,5,55785 FITEM,5,-55786 FITEM,5,55796 FITEM,5,-55797

FITEM,5,55807 FITEM,5,-55808
FITEM,5,-55808
FITEM,5,55818
FITEM,5,-55819
FITEM,5,55829
FITEIVI,5,55629
FITEM,5,-55830 FITEM,5,55840
FITEM 5 55840
FITEM,5,-55841
FITEM,5,55851
FITEM,5,-55852 FITEM,5,55862
FITEM,5,55862
FITEM,5,-55863
TTEN,5,-55005
FITEM,5,55873
FITEM,5,-55874
FITEM,5,55884
FITEM,5,-55885
FITEM 5 55895
FITEM,5,55895 FITEM,5,-55896
FITEM,5,-55896
FITEM,5,55906
FITEM,5,-55907 FITEM,5,55917
FITEM,5,55917
FITEM,5,-55918
FITEM,5,55928
FITEM,5,-55929
FITEM,5,55939
FITEIVI,5,55959
FITEM,5,-55940
FITEM,5,55950
FITEM 5 -55951
FITEM,5,-55951 FITEM,5,55961
FITEIVI,5,55961
FITEM,5,-55962
FITEM, 5, 55972
FITEM,5,-55973
FITEM,5,55983
FITEM,5,-55984
FITEM,5,55994
FITEM,5,-55995
FITEM,5,56005
FITEM,5,56005
FITEM,5,-56006
FITEM,5,-56006
FITEM,5,-56006 FITEM,5,56016 FITEM.5,-56017
FITEM,5,-56006 FITEM,5,56016 FITEM,5,-56017 FITEM 5 56027
FITEM,5,-56006 FITEM,5,56016 FITEM,5,-56017 FITEM 5 56027
FITEM,5,-56006 FITEM,5,56016 FITEM,5,-56017 FITEM,5,56027 FITEM,5,-56028
FITEM,5,-56006 FITEM,5,56016 FITEM,5,-56017 FITEM,5,56027 FITEM,5,-56028 FITEM 5 56038
FITEM,5,-56006 FITEM,5,56016 FITEM,5,-56017 FITEM,5,56027 FITEM,5,-56028 FITEM 5 56038
FITEM,5,-56006 FITEM,5,56016 FITEM,5,-56017 FITEM,5,56027 FITEM,5,-56028 FITEM,5,56038 FITEM,5,-56039
FITEM,5,-56006 FITEM,5,56016 FITEM,5,-56017 FITEM,5,56027 FITEM,5,-56028 FITEM,5,56038 FITEM,5,-56039 FITEM,5,56049
FITEM,5,-56006 FITEM,5,56016 FITEM,5,-56017 FITEM,5,56027 FITEM,5,-56028 FITEM,5,56038 FITEM,5,-56039 FITEM,5,56049
FITEM,5,-56006 FITEM,5,56016 FITEM,5,-56017 FITEM,5,56027 FITEM,5,-56028 FITEM,5,56038 FITEM,5,-56039 FITEM,5,56049
FITEM,5,-56006 FITEM,5,56016 FITEM,5,-56017 FITEM,5,56027 FITEM,5,-56028 FITEM,5,56038 FITEM,5,56039 FITEM,5,56049 FITEM,5,56050 FITEM,5,56060
FITEM,5,-56006 FITEM,5,56016 FITEM,5,-56017 FITEM,5,56027 FITEM,5,-56028 FITEM,5,56038 FITEM,5,56039 FITEM,5,56049 FITEM,5,56060 FITEM,5,56061
FITEM,5,-56006 FITEM,5,56016 FITEM,5,-56017 FITEM,5,-56027 FITEM,5,-56028 FITEM,5,56038 FITEM,5,-56039 FITEM,5,56049 FITEM,5,-56050 FITEM,5,-56061 FITEM,5,-56071
FITEM,5,-56006 FITEM,5,56016 FITEM,5,-56017 FITEM,5,-56027 FITEM,5,-56028 FITEM,5,56038 FITEM,5,-56039 FITEM,5,56049 FITEM,5,-56050 FITEM,5,-56061 FITEM,5,-56071
FITEM,5,-56006 FITEM,5,56016 FITEM,5,-56017 FITEM,5,-56027 FITEM,5,-56028 FITEM,5,56038 FITEM,5,-56039 FITEM,5,56049 FITEM,5,-56050 FITEM,5,-56061 FITEM,5,-56071
FITEM,5,-56006 FITEM,5,56016 FITEM,5,-56017 FITEM,5,-56027 FITEM,5,-56028 FITEM,5,-56038 FITEM,5,-56039 FITEM,5,-56049 FITEM,5,-56060 FITEM,5,-56071 FITEM,5,-56072 FITEM,5,-56072 FITEM,5,-56082
FITEM,5,-56006 FITEM,5,56016 FITEM,5,56017 FITEM,5,56027 FITEM,5,56038 FITEM,5,56038 FITEM,5,56039 FITEM,5,56049 FITEM,5,56060 FITEM,5,56061 FITEM,5,56071 FITEM,5,56072 FITEM,5,56082 FITEM,5,56083
FITEM,5,-56006 FITEM,5,56016 FITEM,5,56027 FITEM,5,56028 FITEM,5,56038 FITEM,5,56039 FITEM,5,56049 FITEM,5,56060 FITEM,5,56060 FITEM,5,56061 FITEM,5,56072 FITEM,5,56082 FITEM,5,56083 FITEM,5,56093
FITEM,5,-56006 FITEM,5,56016 FITEM,5,56027 FITEM,5,56028 FITEM,5,56038 FITEM,5,56039 FITEM,5,56049 FITEM,5,56060 FITEM,5,56060 FITEM,5,56071 FITEM,5,56072 FITEM,5,56082 FITEM,5,56093 FITEM,5,56094
FITEM,5,-56006 FITEM,5,56016 FITEM,5,56027 FITEM,5,56028 FITEM,5,56038 FITEM,5,56039 FITEM,5,56049 FITEM,5,56060 FITEM,5,56060 FITEM,5,56071 FITEM,5,56072 FITEM,5,56082 FITEM,5,56093 FITEM,5,56094
FITEM,5,-56006 FITEM,5,56016 FITEM,5,56027 FITEM,5,56028 FITEM,5,56038 FITEM,5,56039 FITEM,5,56049 FITEM,5,56060 FITEM,5,56060 FITEM,5,56061 FITEM,5,56072 FITEM,5,56082 FITEM,5,56083 FITEM,5,56093 FITEM,5,56094 FITEM,5,56104
FITEM,5,-56006 FITEM,5,56016 FITEM,5,56017 FITEM,5,56027 FITEM,5,56038 FITEM,5,56038 FITEM,5,56039 FITEM,5,56049 FITEM,5,56060 FITEM,5,56060 FITEM,5,56071 FITEM,5,56072 FITEM,5,56082 FITEM,5,56083 FITEM,5,56093 FITEM,5,56104 FITEM,5,56105
FITEM,5,-56006 FITEM,5,56016 FITEM,5,56017 FITEM,5,56027 FITEM,5,56038 FITEM,5,56038 FITEM,5,56039 FITEM,5,56049 FITEM,5,56060 FITEM,5,56060 FITEM,5,56071 FITEM,5,56072 FITEM,5,56082 FITEM,5,56083 FITEM,5,56093 FITEM,5,56104 FITEM,5,56105
FITEM,5,-56006 FITEM,5,56016 FITEM,5,56017 FITEM,5,56027 FITEM,5,56038 FITEM,5,56038 FITEM,5,56039 FITEM,5,56049 FITEM,5,56060 FITEM,5,56060 FITEM,5,56071 FITEM,5,56072 FITEM,5,56082 FITEM,5,56083 FITEM,5,56093 FITEM,5,56104 FITEM,5,56105
FITEM,5,-56006 FITEM,5,56016 FITEM,5,56017 FITEM,5,56027 FITEM,5,56038 FITEM,5,56038 FITEM,5,56039 FITEM,5,56049 FITEM,5,56060 FITEM,5,56060 FITEM,5,56071 FITEM,5,56072 FITEM,5,56082 FITEM,5,56083 FITEM,5,56093 FITEM,5,56104 FITEM,5,56115 FITEM,5,56116
FITEM,5,-56006 FITEM,5,56016 FITEM,5,56017 FITEM,5,56027 FITEM,5,56038 FITEM,5,56038 FITEM,5,56039 FITEM,5,56049 FITEM,5,56060 FITEM,5,56060 FITEM,5,56071 FITEM,5,56072 FITEM,5,56072 FITEM,5,56083 FITEM,5,56093 FITEM,5,56104 FITEM,5,56115 FITEM,5,56116 FITEM,5,56126
FITEM,5,-56006 FITEM,5,56016 FITEM,5,56017 FITEM,5,56027 FITEM,5,56038 FITEM,5,56038 FITEM,5,56039 FITEM,5,56049 FITEM,5,56060 FITEM,5,56060 FITEM,5,56071 FITEM,5,56072 FITEM,5,56072 FITEM,5,56083 FITEM,5,56093 FITEM,5,56104 FITEM,5,56115 FITEM,5,56116 FITEM,5,56126
FITEM,5,-56006 FITEM,5,56016 FITEM,5,56017 FITEM,5,56027 FITEM,5,56028 FITEM,5,56038 FITEM,5,56039 FITEM,5,56049 FITEM,5,56060 FITEM,5,56060 FITEM,5,56072 FITEM,5,56072 FITEM,5,56083 FITEM,5,56093 FITEM,5,56093 FITEM,5,56104 FITEM,5,56104 FITEM,5,56115 FITEM,5,56126 FITEM,5,56127 FITEM,5,56127 FITEM,5,56127 FITEM,5,56127
FITEM,5,-56006 FITEM,5,56016 FITEM,5,56017 FITEM,5,56027 FITEM,5,56028 FITEM,5,56038 FITEM,5,56039 FITEM,5,56049 FITEM,5,56060 FITEM,5,56060 FITEM,5,56072 FITEM,5,56072 FITEM,5,56083 FITEM,5,56093 FITEM,5,56093 FITEM,5,56104 FITEM,5,56104 FITEM,5,56115 FITEM,5,56126 FITEM,5,56127 FITEM,5,56127 FITEM,5,56127 FITEM,5,56127
FITEM,5,-56006 FITEM,5,56016 FITEM,5,56027 FITEM,5,56027 FITEM,5,56038 FITEM,5,56038 FITEM,5,56039 FITEM,5,56049 FITEM,5,56060 FITEM,5,56060 FITEM,5,56071 FITEM,5,56072 FITEM,5,56072 FITEM,5,56083 FITEM,5,56083 FITEM,5,56093 FITEM,5,56104 FITEM,5,56105 FITEM,5,56115 FITEM,5,56116 FITEM,5,56126 FITEM,5,56137 FITEM,5,56137 FITEM,5,56138
FITEM,5,-56006 FITEM,5,56016 FITEM,5,56017 FITEM,5,56027 FITEM,5,56038 FITEM,5,56038 FITEM,5,56039 FITEM,5,56049 FITEM,5,56060 FITEM,5,56060 FITEM,5,56060 FITEM,5,56072 FITEM,5,56072 FITEM,5,56082 FITEM,5,56083 FITEM,5,56093 FITEM,5,56104 FITEM,5,56105 FITEM,5,56115 FITEM,5,56127 FITEM,5,56137 FITEM,5,56138 FITEM,5,56148
FITEM,5,-56006 FITEM,5,56016 FITEM,5,56017 FITEM,5,56027 FITEM,5,56038 FITEM,5,56038 FITEM,5,56039 FITEM,5,56049 FITEM,5,56060 FITEM,5,56060 FITEM,5,56060 FITEM,5,56072 FITEM,5,56072 FITEM,5,56082 FITEM,5,56083 FITEM,5,56093 FITEM,5,56104 FITEM,5,56105 FITEM,5,56115 FITEM,5,56127 FITEM,5,56137 FITEM,5,56138 FITEM,5,56148
FITEM,5,-56006 FITEM,5,56016 FITEM,5,56017 FITEM,5,56027 FITEM,5,56038 FITEM,5,56038 FITEM,5,56039 FITEM,5,56049 FITEM,5,56060 FITEM,5,56060 FITEM,5,56071 FITEM,5,56071 FITEM,5,56072 FITEM,5,56082 FITEM,5,56083 FITEM,5,56093 FITEM,5,56094 FITEM,5,56105 FITEM,5,56105 FITEM,5,56115 FITEM,5,56116 FITEM,5,56127 FITEM,5,56137 FITEM,5,56138 FITEM,5,56148 FITEM,5,56149
FITEM,5,-56006 FITEM,5,56016 FITEM,5,56017 FITEM,5,56027 FITEM,5,56038 FITEM,5,56038 FITEM,5,56039 FITEM,5,56049 FITEM,5,56060 FITEM,5,56060 FITEM,5,56071 FITEM,5,56071 FITEM,5,56072 FITEM,5,56082 FITEM,5,56083 FITEM,5,56093 FITEM,5,56093 FITEM,5,56105 FITEM,5,56105 FITEM,5,56116 FITEM,5,56116 FITEM,5,56127 FITEM,5,56137 FITEM,5,56138 FITEM,5,56148 FITEM,5,56149 FITEM,5,56159
FITEM,5,-56006 FITEM,5,56016 FITEM,5,56017 FITEM,5,56027 FITEM,5,56038 FITEM,5,56038 FITEM,5,56039 FITEM,5,56049 FITEM,5,56060 FITEM,5,56060 FITEM,5,56071 FITEM,5,56071 FITEM,5,56072 FITEM,5,56082 FITEM,5,56083 FITEM,5,56093 FITEM,5,56094 FITEM,5,56105 FITEM,5,56105 FITEM,5,56115 FITEM,5,56116 FITEM,5,56127 FITEM,5,56137 FITEM,5,56138 FITEM,5,56148 FITEM,5,56149

FITEM.5.56170 FITEM,5,-56171 FITEM, 5, 56181 FITEM, 5, -56182 FITEM,5,56192 FITEM,5,-56193 FITEM,5,56203 FITEM,5,-56204 FITEM,5,56214 FITEM,5,-56215 FITEM,5,56225 FITEM,5,-56226 FITEM,5,56236 FITEM,5,-56237 FITEM,5,56247 FITEM,5,-56248 FITEM,5,56258 FITEM,5,-56259 FITEM,5,56269 FITEM,5,-56270 FITEM,5,56280 FITEM,5,-56281 FITEM, 5, 56291 FITEM,5,-56292 FITEM,5,56302 FITEM,5,-56303 FITEM,5,56313 FITEM,5,-56314 FITEM,5,56324 FITEM,5,-56325 FITEM,5,56335 FITEM,5,-56336 FITEM,5,56346 FITEM,5,-56347 FITEM,5,56357 FITEM,5,-56358 FITEM, 5, 56368 FITEM,5,-56369 FITEM,5,56379 FITEM,5,-56380 FITEM,5,56390 FITEM,5,-56391 FITEM,5,56401 FITEM,5,-56402 FITEM,5,56412 FITEM,5,-56413 FITEM,5,56423 FITEM,5,-56424 NSEL,R, , ,P51X CM,contact,NODE CMSEL,A,contact /MREP,EPLOT ALLSEL,ALL VPLOT

! comments: creating contact pair

/COM, CONTACT PAIR CREATION - START CM,_NODECM,NODE CM,_ELEMCM,ELEM CM,_KPCM,KP CM,_LINECM,LINE CM,_AREACM,AREA CM,_VOLUCM,VOLU /GSAV,cwz,gsav,,temp MP,MU,1,0.2

! coefficient of friction

236

MAT.1 MP,EMIS,1,7.88860905221e-031 R,3 REAL,3 ET,4,170 ET,5,175 R,3,,,1.0,0.1,0, RMORE,,,1.0E20,0.0,1.0, RMORE,0.0,0,1.0,,1.0,0.5 RMORE,0,1.0,1.0,0.0,,1.0 **RMORE**,10.0 KEYOPT,5,4,0 KEYOPT,5,5,3 KEYOPT,5,7,0 KEYOPT,5,8,0 KEYOPT,5,9,1 KEYOPT,5,10,2 KEYOPT,5,11,0 KEYOPT,5,12,0 KEYOPT,5,2,0 KEYOPT,4,5,0 ! Generate the target surface NSEL,S,,,TARGEŤ CM,_TARGET,NODE TYPE,4 ESLN,S,0 **ESURF** CMSEL,S,_ELEMCM ! Generate the contact surface NSEL,S,,,CONTACT CM,_CONTACT,NODE TYPE,5 ESLN,S,0 **ESURF** ALLSEL ESEL,ALL ESEL,S,TYPE,,4 ESEL,A,TYPE,,5 ESEL,R,REAL,,3 /PSYMB,ESYS,1 /PNUM,TYPE,1 /NUM,1 EPLOT ESEL,ALL ESEL,S,TYPE,,4 ESEL,A,TYPE,,5 ESEL,R,REAL,,3 CMSEL,A,_NODECM CMDEL,_NODECM CMSEL, A, _ELEMCM CMDEL,_ELEMCM CMSEL,S,_KPCM CMDEL,_KPCM CMSEL,S,_LINECM CMDEL,_LINECM CMSEL,S,_AREACM CMDEL,_AREACM CMSEL,S,_VOLUCM CMDEL,_VOLUCM /GRES,cwz,gsav CMDEL,_TARGET CMDEL,_CONTACT /COM, CONTACT PAIR CREATION - END /MREP,EPLOT ALLSEL,ALL VPLOT

VSEL,R, , , 7

! comments: defining major volumes and area for viewing results

CM, indenter, VOLU CMSEL,A,indenter VSEL,R, , , 2 CM,keyvolume,VOLU CMSEL,A,keyvolume ASEL,R, , , 7 CM,intarea,AREA CMSEL,A,intarea ASEL,R, , , 5 CM,extarea,AREA CMSEL,A,extarea /MREP,EPLOT ALLSEL,ALL VPLOT FINISH CMDELE, EXTAREA CMDELE, KEYVOLUME VSEL,R, , , 2 CM,keyvolume,VOLU CMSEL,A,keyvolume ASEL,R, , , 5 CM, extarea, AREA CMSEL,A,extarea /MREP,EPLOT ALLSEL,ALL VPLOT ! comments: Applying boundary conditions and loading /SOL FLST,2,10,5,ORDE,10 FITEM,2,1 FITEM,2,-2 FITEM,2,4 FITEM,2,9 FITEM,2,14 FITEM,2,19 FITEM,2,24 FITEM,2,29 FITEM,2,33 **FITEM,2,35** DA, P51X, SYMM FLST,2,3,4,ORDE,3 FITEM,2,36 **FITEM,2,44** FITEM,2,52 !* /GO DL,P51X, ,UY,0 /VIEW, 1, -0.285897591914 , 0.560463916543E-01, -0.956619761933 /ANG, 1, -8.35318777249 /REPLO FLST,2,2,5,ORDE,2 FITEM,2,13 FITEM,2,42 !* /GO DA,P51X,UZ,0 FLST,2,1,5,ORDE,1 FITEM,2,40 !*

/GO DA, P51X, UX, 0 FLST,2,1,5,ORDE,1 FITEM,2,40 !* /GO DA,P51X,UZ,0 FLST,2,1,5,ORDE,1 FITEM,2,40 !* /GO DA,P51X,UY,-11 LSWRITE,1, /DIST,1,0.924021086472,1 /REP,FAST FLST,2,1,5,ORDE,1 FITEM,2,40 !* /GO DA,P51X,ALL,0 LSWRITE,2, /SOL FLST,2,6,5,ORDE,6 FITEM,2,7 **FITEM,2,12** FITEM,2,17 FITEM,2,23 FITEM,2,30 FITEM,2,44 /GO !* SFA, P51X, 1, PRES, 19.6 LSWRITE,3, /DIST,1,1.08222638492,1 /REP,FAST FLST,2,6,5,ORDE,6 FITEM,2,7 **FITEM, 2, 12 FITEM,2,17** FITEM,2,23 FITEM,2,30 FITEM,2,44 /GO !* SFA, P51X, 1, PRES, 24.5 LSWRITE,4, /DIST,1,1.08222638492,1 /REP,FAST FLST,2,6,5,ORDE,6 FITEM,2,7 FITEM,2,12 FITEM,2,17 FITEM,2,23 FITEM,2,30 FITEM,2,44 /GO !* SFA,P51X,1,PRES,17 LSWRITE,5, FLST,2,6,5,ORDE,6 FITEM,2,7 **FITEM,2,12** FITEM,2,17 FITEM,2,23 FITEM,2,30

! initial dent depth before removal of indenter ! Defining load steps

! removing indenter

! applying pressure

FITEM,2,44 /GO !* SFA,P51X,1,PRES,0 LSWRITE,6, /DIST,1,1.08222638492,1 /REP,FAST FLST,2,6,5,ORDE,6 FITEM,2,7 FITEM,2,12 **FITEM,2,17** FITEM,2,23 FITEM,2,30 FITEM,2,44 /GO **!*** SFA,P51X,1,PRES,17 LSWRITE,7, /DIST,1,1.08222638492,1 /REP,FAST FLST,2,6,5,ORDE,6 FITEM,2,7 FITEM,2,12 **FITEM,2,17** FITEM,2,23 FITEM,2,30 FITEM,2,44 /GO !* SFA, P51X, 1, PRES, 24.5 LSWRITE,8, FLST,2,6,5,ORDE,6 FITEM,2,7 FITEM,2,12 FITEM,2,17 FITEM,2,23 **FITEM,2,30** FITEM,2,44 /GO !* SFA,P51X,1,PRES,0 LSWRITE,9, /DIST,1,1.08222638492,1 /REP,FAST FLST,2,6,5,ORDE,6 FITEM,2,7 **FITEM,2,12** FITEM,2,17 FITEM,2,23 **FITEM,2,30** FITEM,2,44 /GO 1* SFA,P51X,1,PRES,17 LSWRITE,10, /DIST,1,1.08222638492,1 /REP,FAST FLST,2,6,5,ORDE,6 FITEM,2,7 FITEM,2,12 FITEM,2,17 FITEM,2,23 FITEM,2,30 FITEM,2,44 /GO !*

SFA, P51X, 1, PRES, 24.5 LSWRITE,11, FLST,2,6,5,ORDE,6 FITEM,2,7 FITEM,2,12 **FITEM,2,17** FITEM,2,23 **FITEM,2,30** FITEM,2,44 /GO !* SFA,P51X,1,PRES,0 ! removing pressure LSWRITE,12, ! comments: defining non-linear settings ANTYPE,0 NLGEOM,1 NSUBST,100,1000,10 ! defining sub-steps OUTRES, ERASE OUTRES, ALL, 1 AUTOTS,1 LNSRCH,1 TIME,1 /nerr,10000,10000,off ! comments: Solving by load steps LSSOLVE,1,12,1, FINISH ! comments: post processing phase /POST1 /SHOW,WIN32C SET, FIRST /PLOPTS, INFO, 3 /CONTOUR,ALL,18 /PNUM,MAT,1 /NUMBER,1 /REPLOT,RESIZE PLNSOL,S,1 SET,,,,,,30 PLNSOL,S,1 SET,,,,,150 PLNSOL,S,1 SET,,,,,165 PLNSOL,S,EQV /VIEW, 1, -0.848432968233 , 0.470218480067 , -0.243014566269 /ANG, 1, -2.45095216813 /REPLO PLNSOL,S,1 PLESOL,S,1 SET,,,,,,150 PLESOL,S,1 SET,,,,,180 PLESOL,S,1 SET,,,,,,30 PLNSOL, EPTO, X PLNSOL, EPTO, X /VIEW, 1, -0.997442935461 , -0.629260703159E-01, -0.338806755116E-01 /ANG, 1, 0.221807311586 /REPLO PLNSOL, EPTO, Z PLNSOL, EPTO, EQV

/VIEW, 1, -0.851533959070 , 0.501761475551 , -0.152070175258 /ANG, 1, -3.18384292738 /REPLO SET,,,,,150 PLNSOL, EPTO, EQV PLNSOL, EPTO, Z PLNSOL, EPTO, X SET,,,,,,165 PLNSOL,EPTO,X PLNSOL, EPTO, X PLNSOL, EPTO, Z PLNSOL, EPTO, EQV SET,,,,,30 PLNSOL, EPTO, EQV PLNSOL,EPTO,1 PLNSOL, EPTO, 2 PLNSOL, EPTO, 3 PLNSOL, EPTO, 2 ! /UIS,ABORT,1 /SHOW,WIN32 /REPLOT,RESIZE FINISH !/EXIT,